UGA UNDER HEAD COACH MARK FOX: 4 20-WIN SEASONS • 4 POSTSEASON BIDS • 27 UGA GRADUATES • 3 NBA DRAFT PICKS

2016-17 **SCHEDULE**

OVERALL RECORD: 18-12 HOME: 12-5 · ROAD: 5-6 · NEUTRAL: 1-1

SEG RECORD: 9-8

	نا	OME: 5-4 • RUAD: 4-	24)	
NOVE				
Fri.		Clemson (FSS)	L	64-74
Mon.		IC Asheville (SECN+)	W	60-46
Thur.		rman (SECN)	W	84-78
Mon.		G. Washington (ESPNU)	W	81-73
Tues.		Kansas (ESPN2)	L	54-65
Fri.		rdner-Webb (SECN+)	W	77-59
Wed.	30 vs.	Morehouse (SECN+)	W	82-76
DECE	MBER			
Sun.	4 Ma	arquette (ESPNU)	L	79-89
Wed.	14 UL	Lafayette (SECN)	W	73-60
Sat.	17 Ch	arleston So. (SECN)	W	84-64
Tues.	20 at	Georgia Tech (ESPNU)	W	60-43
Fri.		Oakland (espn3)	L	79-86
Thur.	29 * at .	Auburn (ESPNU)	W	96-84
JANU	ARY			
Wed.	4 * S.	Carolina (ESPNU)	L	61-67
Sat.	7 * Mi	ssouri (SECN)	W	71-66
Wed.	11 * at	Ole Miss (ESPNU)	W	69-47
Sat.	14 * at	#23 Florida (ESPN2)	L	от-76-80
Tues.	17 * Va	nderbilt (ESPNU)	W	76-68
Sat.	21 * at	Texas A&M (ESPN2)	L	62-63
Wed.	25 * Ala	abama (ESPNU)	L	60-80
Sat.		xas (ESPN)	W	59-57
Tues.	31 * at	# 8/6 Kentucky (ESPN)	L	от-81-90
FEBRU	JARY			
Sat.	4 * at	# 19/20 S. Carolina (ESPN2)	L	75-77
Tues.	7 * #1	7 Florida (ESPN2)	L	60-72
Sat.	11 * at	Tennessee (ESPNU)	W	76-75
Tues.	14 * Mi	ss. State (ESPNU)	W	79-72
Sat.	18 * #13	3/11 Kentucky (ESPN)	L	77-82
Thur.	23 * at .	Alabama (ESPN2)	W	60-55
Sat.	25 * LS	U (SECN)	W	82-80
MARC	Н			

> MEDIA COVERAGE

WATCH: ESPN2

1 * Auburn (SECN)

Sat. 4 * at Arkansas (ESPN2) 2:00 8-12 SEC Tournament (Nashville, Tenn.) ^- CBE Hall of Fame Classic ◊ * - SEC ◊ # - SEC/Big 12 Challenge Rankings, if different, are AP/USA Today ◊ All times EASTERN

> Mike Morgan (play-by-play); Dallen Cuff (analyst);

79-78

LISTEN: GEORGIA NETWORK

Scott Howard (play-by-play); Chuck Dowdle (color); Tony Schiavone (producer) Flagship: WSB AM 750 (Atlanta);

FOLLOW:

WWW.STATBROADCAST.COM


THE MATCHUP

GEORGIA: 18-12, 9-8 SEC VS. ARKANSAS: 22-8, 11-6 SEC



NO. NAME

DATE: Saturday, March 4
TIPOFF: 2:00 p.m. ET
ARENA: Bud Walton Arena (19,200)
LOCATION: Fayetteville, Ark.



PPG RPG

COACH: Mark Fox 144-115 in 8th season at UGA 267-158 in 13th season overall COACH: Mike Anderson 124-72 in 6th season at UA 324-179 in 15th season overall

MOST RECENT STARTERS

NO. NAME

PPG RPG

30	J.J. FRAZIER 18.5 (5-10; 155; Sr.; Glennville, Ga.)	3.5	G	OO JAYLEN BARFORD 12.4 (6-3; 202; Jr.; Jackson, Tenn.)	3.7
14	BRANDON YOUNG (5-10; 160; Sr.; Atlanta, Ga.)	0.0	G	3 DUSTY HANNAHS 14.6 (6-3; 203; Sr.; Little Rock, Ark.)	1.8
3	JUWAN PARKER (6-4; 205; R-Jr.; Tulsa, Okla.) 9.6	5.5	G	21 MANUALE WATKINS 5.8 (6-3; 223; Sr.; Fayetteville, Ark.)	3.8
25	KENNY PAUL GENO 1.6 (6-6; 210; Sr.; Booneville, Miss.)	1.4	F	13 DUSTIN THOMAS 5.3 (6-8; 225; R-Jr.; Texarkana, Texas)	4.1
24	HOUSTON KESSLER 0.4 (6-8.5; 230; R-Sr.; Newnan, Ga.)	0.9	F	33 MOSES KINGSLEY 11.9 (6-10; 230; Sr.; Abuja, Nigeria)	7.7
	OFF 1			BENCH	
0	WILLIAM JACKSON II 3.9 (6-4; 185; Soph.; Athens, Ga.)	1.1	G	4 DARYL MACON 13.5 (6-3; 185; Jr.; Little Rock, Ark.)	2.6
34	DEREK OGBEIDE 7.2 (6-8; 245; Soph.; Atlanta, Ga.)	7.6	F•G	31 ANTON BEARD 7.9 (6-0; 198; Jr.; N. Little Rock, Ark.)	2.1
13	E'TORRION WILRIDGE 1.8 (6-6; 220; Soph.; Beaumont, Texas		F	1 TREY THOMPSON (6-9; 265; Jr.; Madison, Ark.) 2.6	3.1
32	MIKE EDWARDS 4.1 (6-9; 225; Soph.; Westland, Mich.)		F	5 ARLANDO COOK (6-8; 215; Jr.; St. Louis, Mo.) 3.2	2.3
4	TYREE CRUMP 3.1 (6-1; 180; Fr.; Bainbridge, Ga.)	0.6	G•F	2 ADRIO BAILEY (6-6; 204; Fr.; Campti, La.)	1.5

THE STARTING 5...

UA owns a 20-15 lead in the all-time series with UGA, including a 9-3 mark in Fayetteville.

UGA's most likely starters will be those from the four games prior to Senior Day – Jackson, Frazier, Parker, Wilridge & Ogbeide.

J.J. Frazier is the reigning SEC and National (nbcsports.com)
Player of the Week. He averaged 28.5 ppg in wins over
Alabama and LSU last week. ▶ ▶ ▶ ▶ ▶ ▶ ▶

Juwan Parker had one double-digit scoring performance in his first 58 games at UGA. In his last 22 games, he has hit double figures 14 times, including 12 of 17 SEC outings.

Mark Fox is the first coach ever to lead UGA to three-straight 20-win finishes. UGA has notched three-conseuctive 20-win efforts just twice in 111 seasons.



TALE OF THE TAPE

STATISTIC	UGA	UA
Points Per Game	72.7	80.5
Opp. Point Per Game	70.1	74.4
Scoring Margin	+2.6	+6.0
Field Goal Pct.	.448	.462
Opp. Field Goal Pct.	.407	.427
3-Point Pct.	.334	.375
3-Pointers Per Game	5.3	6.7
Opp. 3-Point Pct.	.335	.341
Free Throw Pct.	.752	.758
Free Throws Per Game	17.3	18.3
Rebounds Per Game	37.1	36.4
Opp. Rebound Per Game	34.7	35.7
Rebound Margin	+2.4	+0.7
Assists Per Game	13.2	14.4
Turnovers Per Game	13.4	11.8
Assist-to-Turnover Ratio	1.0	1.2
Turnover Margin	-1.3	+1.3
Steals Per Game	5.6	7.5
Blocks Per Game	4.0	4.6

>UGA QUICK FACTS

LOCATION	Athens, Ga.
ENROLLMENT	
FOUNDED	1785
CONFERENCE	Southeastern
NICKNAME	Bulldogs
MASCOT	
COLORS	Red & Black
PRESIDENT	

..... Jere W. Morehead (UGA J.D. '80) FACULTY ATHLETICS REPRESENTATIVE David Shipley (Oberlin '72)

J. REID PARKER DIRECTOR OF ATHLETICS
......Greg McGarity (Georgia '76)

UGA: FIRST & STILL FOREMOST

- UGA was chartered on Jan. 27, 1785, and

 as the first state-chartered university in
 America serves as the birthplace of public higher education in the U.S.
- UGA's was chartered two years before the U.S. Constitution was signed and four years prior to George Washington's inauguration as our first President.
- UGA has been ranked among the nation's top-25 public universities by U.S. News & World Report every year since 2000. UGA was No. 18 in the most recent rankings released in September 2016.

PRO-NUN-SEE-A-SHUN GUY'D

- 1 YANTE (Yahn-tay) MATEN (May-tin)
- 3 JUWAN (Jah-wahn) Parker
- 4 TYREE (Tie-ree) Crump
- 5 PAPE (Pop) Diatta (G-ah-tuh)
- 13 E'TORRION (Ee-tore-ee-un) Wilridge
- 25 Kenny Paul **GENO** (Jee-no)
- 34 Derek **OGBEIDE** (Owhg-BAY-DAY)

DOGS, HOGS MEET IN FAYETTEVILLE FOR THEIR REGULAR-SEASON FINALE

Georgia travels to Arkansas on Saturday afternoon for the regular-season finale of the 2016-17 campaign. The matinee matchup at Bud Walton Arena carries significant tournament implications, both those of the SEC and NCAA variety.

The Bulldogs are 18-12 overall and 9-8 in SEC play...and winners of five of their last six. Georgia is in a three-way tie for sixth in the league standings and could end up as anywhere from the No. 5 to No. 9 seed in next week's SEC Tournament. The Bulldogs were No. 51 in the most recent edition of the RPI and on most bracketolgists' bubble.

J.J. Frazier, who on Monday was named both SEC Player of the Week and nbcsports. com's National Player of the Week, headlines Georgia's roster. The 5-10, 155-pound senior has scored 28.3 ppg over the Bulldogs' last six contests, upping his season average from 16.0 ppg to 18.5 ppg in the process.

Frazier's production helped offset the loss of Yante Maten, who has been the SEC's second-leading scorer for much of the 2016-17 campaign. Maten, one of 10 players on the final watch list for the Kareem Abdul-Jabbar Award as the nation's premier center, suffered a sprained right knee 95 seconds in to the Feb. 18 game against No. 13 Kentucky.

Juwan Parker has been Georgia's third-leading scorer for the majority of the season but has stepped up his production in league play. Parker averaged 8.0 ppg in non-conference play but is contributing 10.7 ppg in SEC action, with double-digit scoring outputs in 12 of 17 conference games. That has upped his season average to 9.6 ppg.

Arkansas is 22-8 on the year and 11-6 in the SEC. The Razorbacks have wrapped up a "double-bye" in the SEC Tournament and will be either the No. 3 or No. 4 seed in Nashville. Arkansas is No. 29 in the RPI and by virtually every account has an NCAA bid firmed up.

Dusty Hannahs leads a quartet of double-digit scorers for Arkansas at 14.6 ppg. In addition, Daryl Macon adds 13.5 ppg, Jaylen Barford chips in 12.4 ppg and Moses Kingsley contributes 11.9 ppg.

SERIES HISTORY WITH ARKANSAS

Arkansas owns a 20-15 lead in the all-time series between the Bulldogs and Razorbacks, including a 9-3 mark in Fayetteville.

Last season in Athens, J.J. Frazier topped the 20-point barrier for the fifth time during the 2015-16 campaign, pouring in 26 points in Georgia's 76-73 overtime victory against Arkansas before a sell-out crowd.

Yante Maten, who recorded his fourth double-double of the season with 17 points and 12 rebounds, and Kenny Gaines added 16 points for the Bulldogs.

KEEPING AN EYE ON

ENTERING TODAY'S GAME: AMONG UGA'S CAREER LEADERS

J.J. FRAZIER IS...

- 116 points from No. 6 Bob Lienhard
- 11 3FGs from co-No. 4s Ezra Williams and Kenny Gaines
- 7 3FGAs from No. 4 Kenny Gaines
- 137 FTs from No. 3 Litterial Green
- 40 FTAs from No. 6 Vern Fleming
- · 28 assists from No. 4 G.G. Smith
- 7 steals from co-No. 8s Rashad Wright and Chris Daniels

YANTE MATEN IS...

- 4 points from No. 27 Ray Harrison
- 21 blocks from No. 3 Terrell Bell

Georgia finished the first half on an 11-3 to grab a three-point advantage at the intermission and had a strong opening to the second period to extend the lead to as large as eight points with 12 minutes left.

The Razorbacks gradually cut into that advantage and took their first lead of the half at the 5:29 mark. That represented the first of five lead changes – to go along with five ties – in the waning moments of regulation.

Georgia led 74-68 with 31 seconds in OT left but did not seal the victory until Anthlon Bell's 3-point attempt just past halfcourt failed to draw iron.

A complete box score from that game – as well as results from the last 10 games in the series – can be found in the right-hand column on Page 3 of these Game Notes.

Due to a quirk in scheduling, this is the Bulldogs' first trip to Fayetteville in just over three years. On March 1, 2014, Coty Clarke and Michael Qualls scored 23 and 20 points, respectively, to lead Arkansas to an 87-75 win over Georgia. Kenny Gaines paced the Bulldogs with a game-high 25 points.

LAST TIME OUT

Another stellar performance from J.J. Frazier helped Georgia defeat Auburn, 79-78, after trailing by as many as 16 points on senior night at Stegeman Coliseum.

Frazier scored 31 points in the win – his fourth-straight game with at least 28 points – to help the Bulldogs fight back and go ahead 79-73 with 1:13 remaining.

The Tigers responded with a 5-0 run to cut Georgia's advantage to just one, and stole the ball with 14 seconds left. However, Jared Harper missed a 3-pointer out of a timeout, and Juwan Parker grabbed the rebound to secure the one-point victory.

Frazier was honored along with fellow seniors Kenny Paul Geno, Houston Kessler and Brandon Young prior to the game. They are four of only 12 players to play on three 20-win teams for Georgia.

A CHALLENGING SEC SLATE

Georgia's league schedule has no doubt faced the Southeastern Conference's most challenging league schedule. The SEC's unbalanced slate has teams facing five schools on a home-and-home basis.

Georgia, which was No. 51 in the March 2 edition of the NCAA's RPI, is the only program in the SEC to play the three league teams ranked among in the national polls for the majority of the season – Kentucky, Florida and South Carolina.

All five of the Bulldog's two-timing SEC foes were ranked in the top 100 of the most recent edition of the RPI. That includes two top-10ers – No. 3 Florida, No. 8 Kentucky – another NCAA Tournament "lock" in No. 27 South Carolina, as well as No. 84 Alabama and No. 91 Auburn.

A CHALLENGING SEC SLATE...TAKE II

Georgia's 9-8 SEC record could be considered somewhat deceiving. That tally includes six losses top-25 opponents – Florida, Kentucky and South Carolina.

The Bulldogs are an impressive 9-2 versus the rest of the SEC.

In two of the losses – at Florida and at Kentucky – UGA led with less than 10 seconds left in regulation before losing in overtime.

Four more – both dates with South Carolina, the Kentucky game in Athens and at Texas A&M – were decided in the final minute.

THE REAL FUN STARTS AFTER THE HALF

While J.J. Frazier's sheer numbers of late have drawn considerable attention – and why wouldn't 28.3 ppg over a six-game span grab anyone's eye – his contributions in the second halves of those contests are nothing short of unfathomable.

Over the past six second halves, Frazier is putting up a whopping 19.2 pph (points per half) by shooting 53.2 percent from the field and 88.6 percent from the line. He also has distributed 19 assists (3.2 aph) and played 114 of a possible 120 minutes as outlined in the next column.

FRAZIER FOLLOWING INTERMISSION

OPPONENT	FGS	FTS	PTS.	AST.	MIN
Tennessee	7-11	5-6	20	5	17
Miss. State	4-7	6-6	17	3	19
Kentucky	7-14	7-8	22	2	20
Alabama	6-8	4-6	17	1	19
LSU	4-11	9-10	18	4	19
Auburn	5-11	8-8	21	4	19
Totals	33-62	39-64	115	19	114

FRAZIER EARNS ACCOLADES

J.J. Frazier was named SEC Player of the Week and nbcsports.com National Player of the Week on Feb. 27 after averaging 28.5 points in victories over Alabama and LSU.

The 5-10, 155-pound senior from Glennville, Ga., played a critical role in the wins, which came in a span of just 49 hours.

Last Thursday at Alabama, Frazier scored 28 points, nearly half of the Bulldogs' total offensive output in the 60-55 victory. He then topped that with a 29-point, eight-assist outing against LSU on Saturday.

This is Frazier's third SEC Player of the Week recognition. He also was selected on Jan. 26, 2015 and on Dec. 21, 2016.

MAKING UP FOR LOSS OF MATEN

Before and after Yante Maten's injury against Kentucky on Feb. 18 there were signs certain Bulldogs were ready to increase their contributions down the regular-season's home stretch.

"Obviously, our team was mostly built around Yante so we will have to redesign some things, but we aren't going to be able to reinvent ourselves completely this late in the year," Mark Fox said on Feb. 21. "Our other guys are going to have to step up and play a little bit bigger role, and we will have to be a little smarter and stay out of foul trouble and be very efficient with how we play."

In his first career start at Tennessee on Feb. 11, freshman Tyree Crump scored 13 points – including five in stretch of 17 seconds that pushed a one-point lead to 70-64 – in a 76-75 victory. Crump is 10-of-18 (.556) from 3-point range over the last six games.

SERIES HISTORY

UA LEADS OVERALL:	20-15
UA LEADS IN FAYETTEVILLE:	9-3
SERIES TIED LAST 10 MEETIN	NGS:. 5-5

2/3/10	L	Athens	68-72
3/11/10	W %	at Nashville	78-64
2/2/11	W	at Fayetteville	60-59
2/8/12	W	Athens	81-59
2/21/13	L	at Fayetteville	60-62
1/18/14	W	Athens	(OT) 66-61
3/1/14	L	at Fayetteville	75-87
1/6/15	L	Athens	75-79
3/14/15	L %	at Nashville	49-60
1/23/16	W	Athens	(OT) 76-73

% – SEC Tournament game

LAST MEETING

17

Georgia 76, Arkansas 73 – OT 1/23/16 • Athens, Ga.

ARKANSAS (9-10, 3-4)

Player	FGs	3FGs	FTs	Rb	Pf	Pts	Α	Т	В	S	MP
Belĺ	2-5	2-5	2-2	5	2	8	0	2	1	2	33
Kingsley	4-10	0-0	3-9	10	3	11	2	1	2	1	28
Miles	2-8	0-1	0-0	4	4	4	2	1	1	0	37
Hannahs	9-18	4-7	2-3	6	2	24	1	3	0	1	34
Durham	1-4	1-3	2-2	3	5	5	6	1	0	1	19
Thompson	0-1	0-0	0-0	1	2	0	0	2	2	0	18
Watkins	1-3	0-0	0-1	1	0	2	0	0	0	0	13
Whitt	0-2	0-0	0-0	1	0	0	0	0	0	1	7
Beard	5-9	1-3	7-9	2	4	18	3	0	0	2	30
Kouassi	0-1	0-0	1-2	0	1	1	0	1	0	0	6
TEAM				3				1			
Totals	24-61	8-19	17-28	37	23	73	14	12	6	8	225

GEORGIA (11-6, 4-3)

Player	FGs	3FGs	FTs	Rb	Pf	Pts	Α	Т	В	S	MP
Mann	4-10	0-1	2-6	6	3	10	5	4	0	1	38
Maten	6-12	0-0	3-4	12	2	15	2	0	2	0	38
Kessler	2-2	0-0	3-4	4	4	7	0	1	2	0	29
Gaines	6-15	4-8	0-2	5	4	16	1	2	0	1	40
Frazier	8-16	4-9	6-10	4	4	26	3	1	0	3	35
Jackson	0-1	0-0	0-0	0	0	0	1	0	0	0	6
Geno	0-2	0-2	0-0	3	2	0	1	0	0	1	16
Edwards	0-1	0-0	0-2	7	1	0	0	1	1	0	15
Ogbeide	0-1	0-0	2-2	2	3	2	0	3	0	0	8
TĒAM				3				1			
Totals	26-60	8-20	16-30	46	23	76	13	13	5	6	225

Score by Periods1st2ndOTTot.Deadball Rebs.Tot.Arkansas2539973Arkansas6Georgia28361276Georgia7

Officials: Brian Shey, Willi CJ Washington, Garrick Shannon. Att: 10 523

	UA	UG/
Points in the paint	16	20
Points off turnovers	11	14
2nd chance points	3	Ę
Rench points	21	1

CAREER	51	7 (1)	7 5	V	5. /	AR			5 [\C	7	
No. Name	G-GS	FGs	Pct.	3FGs	Pct.	FTs	Pct.	PPG	RPG	Α	В	S
0 Turtle Jackson	1-0	0-1	.000	0-0	.000	0-0	.000	0.0	0.0	1	0	0
1 Yante Maten	3-1	9-20	.450	0-0	.000	6-11	.545	8.0	6.3	3	4	1
3 Juwan Parker	4-1	4-11	.364	1-3	.333	4-7	.571	3.3	3.5	1	0	1
13 E'Torrion Wilridge	0-0											
14 Brandon Young	0-0											
24 Houston Kessler	2-1	2-3	.667	0-0	.000	3-4	.750	3.5	2.5	0	2	0
25 Kenny Paul Geno	3-1	1-4	.250	1-3	.333	0-0	.000	1.0	2.3	2	0	1
30 J.J. Frazier	5-2	15-51	.294	7-29	.241	13-18	.722	10.0	2.8	17	1	8
32 Mike Edwards	1-0	0-1	.000	0-0	.000	0-2	.000	0.0	7.0	0	1	0
33 Connor O'Neill	0-0											
34 Derek Ogbeide	1-0	0-1	.000	0-0	.000	2-2	1.000	2.0	2.0	0	0	0

DOUBLE-DIGIT DOGS

POINTS J.J. Frazier	SEASON 27	72
Yante Maten	24	60
Juwan Parker Derek Ogbeide	14 7	15 8
Mike Edwards	-	4
Tyree Crump	3 3 2	3
Jordan Harris	2	2
Kenny Paul Geno	1	3 2 2 1
Pape Diatta Turtle Jackson	1	1
	•	•
REBOUNDS	SEASON 11	CAREER 12
Derek Ogbeide Yante Maten	5	17
Juwan Parker	1	1/
J.J. Frazier	0	2
Houston Kessler	0	1
ASSISTS J.J. Frazier	SEASON 0	CAREER 1
DOUBLE-DOUBLES	SEASON	CAREER
Yante Maten	_	16
Derek Ogbeide	5 3 0	3 2
J.J. Frazier	0	2
20-POINT GAMES	SEASON	CAREER
J.J. Frazier	11	25
Yante Maten	10	22
30-POINT GAMES	SEASON	CAREER
Yante Maten	3	4
J.J. Frazier	2	4

LEADING THE DOGS

GAMES LEADING	PT.	REB.	AST.	BLK.	STL.
Tyree Crump	1	0	0	0	1
Pape Diatta	0	0	0	1	2
Mike Edwards	0	2	0	2	3
J.J. Frazier	12	1	24	1	22
Kenny Paul Geno	0	0	0	2	2
Jordan Harris	0	0	2	3	8
Turtle Jackson	0	0	0	0	4
Houston Kessler	0	0	0	0	1
Yante Maten	19	13	1	13	6
Derek Ogbeide	0	12	1	14	2
Juwan Parker	0	6	5	2	7
E'Torrion Wilridge	0	0	1	5	2

* – Includes when tied for team-high

E'Torrion Wilridge logged career-high minutes in three consecutive outings – 29 against Mississippi State, 32 versus Kentucky and 36 at Alabama. Wilridge dished out a career-high four assists against Mississippi State. Wilridge had 16 assists in UGA's first 25 games but has dished out 11 in the last five contests.

Against Kentucky, Mike Edwards posted his first career double-digit point tally versus SEC competition with 10 points, doing so in a career-most 34 minutes.

OGBEIDE IS TOP BOARDING BULLDOG

Derek Ogbeide inched past Yante Maten to become Georgia's leading rebounder during the Tennessee game on Feb. 11.

Ogbeide has been dominating on the glass of late. He has seven double-digit rebounding tallies in the Bulldogs' last 11 games and an average of 9.8 rpg over that span.

That has helped push his season average to 7.6 rpg, fifth-best in the league. Ogbeide is averaging 8.4 rpg in SEC play, which ranks third among league leaders.

PARKER BACK, PRODUCTION UP

Juwan Parker has enjoyed a successful return to action after missing the last season and a half with the Achilles injury.

Parker has started all but two games – missing the Morehouse to rest his Achilles and coming off the bench at Tennessee – and is averaging 9.6 ppg, 5.5 rpg and 1.9 apg.

Those are considerably higher his career marks entering this year of 4.9 ppg, 3.7 rpg and 0.9 apg.

Parker also has set new career highs for points (17 vs. both Florida & Vandy), boards (11 vs. G. Washington), assists (five vs. G. Washington) and minutes (40 vs. Florida).

The Final Exams break seemed to be good for Parker. In his first 58 games at UGA, from his freshman year through a Dec. 4 matchup with Marquette, Parker reached double figures in the scoring column just once.



GEORGIA MAKING THE GRADE

In addition to its success on the court, Georgia has been stellar in the classroom under Mark Fox. All told, 27 Bulldogs have graduated from UGA since Fox arrived in 2009.

That tally features two current Bulldogs (Houston Kessler and Juwan Parker), 21 more of Fox's players and four former Bulldog-including former NBA players Jarvis Hayes and Damien Wilkins and 2004 SEC Defensive Player of the Year Rashad Wright.

Parker (pictured above with Fox) earned his degree in Management just two and a half years after he arrived in Athens and is pursuing a master's degree in Sport Management.

Georgia's academic improvements and successes under Fox are evident in the two primary tracking systems of the NCAA – the Academic Performance Rate (APR) and Graduation Success Rate (GSR) as outlined below.

UGA MBB ACADEMICS

YEAR	APR	GSR	YEAR	APR	GSR
2009-10	946	36	2013-14	* 990	71
2010-11	960	43	2014-15	985	100
2011-12	* 990	50	2015-16	#	100
2012-13	986	63			

* top-10 percent nationally # information released in April 2017

In 22 games since Georgia returned to action following the Finals break, Parker has produced 14 double-figure scoring outputs, including doing so in 12 of the Bulldogs' 17 SEC outings.

2016-17 GEORGIA ACTIVE ROSTER

ı	NO.	NAME	HI.	WI.	CL.	PUS.	HOMETOWN	IETOWN PPG RPG		NOTES	
ı	0	WILLIAM JACKSON II	6-4	185	Soph.	G	Athens, Ga.	3.9	1.1	1st Athens-area Dog since Carlos Strong & Terrell Bell ('92-96)	
ı	1	YANTE MATEN	6-8	240	Jr.	F	Pontiac, Mich.	18.7	6.9	Sprained right knee 95 secs into game vs. UK on 2/17	
ı	2	JORDAN HARRIS	6-4	185	Fr.	G	Iron City, Ga.	5.2	1.6	Starter for 12 games, including 8 SEC outings	
ı	3	JUWAN PARKER	6-4	205	R-Jr.	G	Tulsa, Okla.	9.6	5.5	2nd on team in assists (1.9 apg); 3rd in scoring & rebounding	
ı	4	TYREE CRUMP	6-1	180	Fr.	G	Bainbridge, Ga.	3.1	0.6	Poured in 2,209 points (20.3 ppg) in 109 games at Bainbridge HS	
ı	5	PAPE DIATTA	6-7	220	Jr.	F	Dakar, Senegal	2.6	1.8	Career-high 12 points vs. Missouri all came in 2nd half	
ı	13	E'TORRION WILRIDGE	6-6	220	Soph.	F	Beaumont, Texas	1.8	1.4	Career-high MP in 3 straight29 vs. MSU, 32 vs. UK & 36 vs. UA	
ı	14	BRANDON YOUNG	5-10	160	Sr.	G	Atlanta, Ga.	0.0	0.1	Only DI player from Georgia named to '15-16 NABC Honors Court	
ı	24	HOUSTON KESSLER	6-8.5	230	R-Sr.	F	Newnan, Ga.	0.4	0.9	Already graduated (Economics), pursuing 2nd major (Finance)	
ı	25	KENNY PAUL GENO	6-6	210	Sr.	F	Booneville, Miss.	1.6	1.4	Career-high 15 points in season-high 22 minutes vs. Morehouse	
ı	30	J.J. FRAZIER	5-10	155	Sr.	G	Glennville, Ga.	18.5	3.4	UGA's career FT percentage record holder at 83.0.	
١	32	MIKE EDWARDS	6-9	225	Soph.	F	Westland, Mich.	4.1	3.7	First double-digit SEC game vs. UK on 2/17 (10 points)	
١	33	CONNOR O'NEILL	6-6	220	Soph.	F	Roswell, Ga.	0.0	0.6	Action in 5 of first 10 games; vs. PT in 4 of 34 games in '15-16	
١	34	DEREK OGBEIDE	6-8	245	Soph.	F	Atlanta, Ga.	7.2	7.6	Team's top rebounder; double-digit boards in 7 of last 11 games	
и.		·									



STEGEMAN CONTINUES EVOLVING

Stegeman Coliseum, which was christened in 1963 and will be home of Georgia Basketball for the 54th full season in 2016-17, has undergone sweeping renovations in the past two-plus decades.

The first major upgrade came prior to the 1995 season and transformed the seating configuration to its current bowl-shaped layout. That work came in advance of the Coliseum hosting rhythim gymnastics and volleyball competition during the 1996 Centennial Olympic Games.

More updates, including a new video board and sound system, were installed in time for the 2006-07 season.

The most dramatic alteration came in 2011, when Stegeman's outer concourses underwent a 21st century face lift that rendered the arena hardly recognizable from its previous look. The project expanded lobby space on both sides by 10,000 feet and gave new, stories-high glass facades. That renovations also featured the addition of considerable graphics highlighting the past and present of Georgia Basketball.

Most recently in 2016, the arena's east end wall was replaced by a massive graphic highlighting the three programs that compete in the Coliseum (pictured above). Following this season, a second phase will include a new center-hung scoreboard, seats throughout the arena, lighting system and ribbon boards. The cost of the upgrades in 2016 and 2017 is expected to by approximately \$7 million.

In addition to the aforementioned, Georgia constructed one of the nation's largest practice facilities adjacent to Stegeman. Opened in 2007, the \$30-million, 120,000-square-foot building has become a model other schools have visited and attempted to emulate.

After averaging 8.0 ppg in non-conference play during November and December, he is averaging 10.7 ppg in SEC action.

Parker started the first 14 games for Georgia's 2015 NCAA Tournament team before suffering the Achilles injury. He played limited minutes in four contests during the rest of that season but was out all of last year and redshirted after undergoing surgery in the summer of 2015.

MILESTONES MOUNT FOR FRAZIER

J.J. Frazier joined Georgia's top-10 career scoring leaders during his 36-point outburst against Kentucky on Feb. 18. He joined the top-10s for assists and steals at South Carolina on Feb. 4

Frazier is now one of just three Bulldogs
– along with Vern Fleming and Sundiata
Gaines – who is listed on Georgia Basketball's top-10 career leaders ledgers for points,
assists and steals.

Frazier's point production against UK was his third 35-point performance at UGA, along with 37 points at Mississippi State in 2014-15 and 35 versus Georgia Tech a year ago.

Frazier and Litterial Green are the only two Bulldogs to score 35 points on three occasions for UGA.

Lastly, Frazier's five 3-pointers against Auburn pushed him 53 on the year. He is one of only six Bulldogs with 50 3-pointers and 100 assists in a season.

Fraziers is the only UGA player to have 50 3-pointers and 100 assists in three seasons.

TURTLE FOR 3...MOST OF THE TIME Twenty-three of Turtle Jackson's 41 field goals this season have been 3-pointers.

In fact, Jackson's first 11 made field goals during 2016-17 were from 3-point range.

Jackson's 3-point heavy tally is not surprising. Last season, 10 of his 13 field goals were 3-pointers and his shooting percentage was better from beyond the arc (33.3 percent) than overall (28.3 percent).

For his career, 33 of Jackson's 54 FGs (.611) have been from farther than 20-feet, 9-inches.

FRESHMEN START, MAKE MARKS

Tyree Crump and Jordan Harris became the 10th and 11th freshmen, respectively, to start for the Bulldogs in the last six seasons of Mark Fox's tenure.

They five current teammates on that list: senior Houston Kessler; juniors Yante Maten and Juwan Parker; and sophomores Mike Edwards and Derek Ogbeide.

MARK FOX FACTS



HEAD COACH MARK FOX

 Only Division I coach currently serving on both the NCAA men's basketball Rules Committee and the Ethics Coalition.

GEORGIA HIGHLIGHTS:

- Only coach to lead UGA to three-straight 20win finishes in 111 seasons of basketball.
- School-record four 20-win campaigns (in seven seasons), tying Hugh Durham's total (in 17 seasons).
- 42 SEC wins since 2012-13, the winningest four-year stretch in program history.
- Three NBA Draft picks Kentavious Caldwell-Pope, Travis Leslie & Trey Thompkins.
- All told 27 Bulldogs two current (Kessler & Parker), 21 of Fox's former Dogs and four players from before his arrival (including former NBA players Jarvis Hayes and Damien Wilkins & 2004 SEC Defensive Player of the Year Rashad Wright) have graduated from UGA during his tenure.

COACHING CAREER HIGHLIGHTS:

- ♦ Nine 20-win campaigns and average of 20.8 wins in 12 seasons as a head coach.
- Nine post-season appearances five NCAA Tournament, two NIT and two CBI.
- Established what was then a record for best winning percentage in first three seasons as a DI MBB head coach (81-18=.818).
- ♦ Three-time WAC Don Haskins Coach of the Year (2005, 2006, 2007).
- ♦ Five conference Player of the Year honorees – four WAC and one SEC.
- Twelve players who have gone on to play in the NBA, including first-round draft picks Kirk Snyder, JaVale McGee, Luke Babbitt and Kentavious Caldwell-Pope.

SEASON-BY-SEASON RESULTS

NEVADA:			23-43 (.741)
SEASON	OVERALL	WAC	POST
2004-05	25-7	16-2 (1st)	NCAA
2005-06	27-6	13-3 (1st)	NCAA
2006-07	29-5	14-2 (1st)	NCAA
2007-08	21-12	12-4 (t-1st)	CBI
2008-09	21-13	11-5 (2nd)	CBI
GEORGIA	:	14	4-115 (.556)
SEASON	OVERALL	SEC	POST
2009-10	14-17	5-11 (6th)	
2010-11	21-12	9-7 (t-3rd)	NCAA
2011-12	15-17	5-11 (11th)	
2012-13	15-17	9-9 (t-8th)	
2013-14	20-14	12-6 (t-2nd)	NIT
2014-15	21-12	11-7 (t-3rd)	NCAA
2015-16	20-14	10-8 (t-6th)	NIT
2016-17	18-12	9-8	
OVERALL	:	26	7-158 (.628)

BY THE NUMBERS

GEORGIA'S RECORD IS...

	Overall	SEC
Currently	18-12	9-8
at Stegeman Coliseum:		
on the road:	5-6	4-4
at a neutral site:	1-1	0-0
Day Games:		
Night Games:		
In November:	5-2	0-0
In December:	4-2	1-0
In January:	4-5	3-5
In February:	4-3	4-3
In March:	1-0	1-0
On Sunday:	0-1	0-0
On Monday:		
On Tuesday:		
On Wednesday:		
On Thursday:		
On Friday:	1-2	0-0
On Saturday:	5-4	3-4

GEORGIA'S RECORD WHEN...

Leading at the half:	Overall	SEC
Leading at the half:	11-3	4-2
Trailing (or tied) at the half:	7-9	<u>5-6</u>
Shooting 50% or better:	6-1	3-1
Shooting less than 50%:	12-11	6-7
Opp. shooting 50% or better:		
Opp. shooting 50% or less:		
UGA outrebounds opponent:	12-7	6-4
Opponent outrebounds UGA:	5-4	3-4
Teams tied in rebounds:	1-1	0-1
UGA shooting >70% FT:	12-9	5-7
Game is decided by 1-4 points:		
Game is decided by 5-10 points	:6-6	4-3
Game is decided by >10 pts:	8-3	2-2
Scoring less than 50 points:		
Scoring 50-59 points:		
Scoring 60-69 points:	4-5	2-4
Scoring 70-79 points:		
Scoring 80-89 points:		
Scoring 90-99 points:		
Scoring > 100 points:	0-0	0- <u>0</u>
Allowing less than 50 points:		
Allowing 50-59 points:		
Allowing 60-69 points:		
Allowing 70-79 points:		
Allowing 80-89 points:	2-5	2-3
Allowing 90-99 points:		
Allowing >100 points:	0-0	0- <u>0</u>
One player in double digits:		
2 players in double digits:		
3 players in double digits:		
4 or more players in double dig	<u>its:4-1</u>	2-0
UGA bench outscores opp. ben	<u>ch:5-2</u>	1-2
Playing overtime:		
Playing on television:	15-12	9- <u>8</u>

SPECIALTY STATS

	IN PT.	OFF TO	2ND CH	BENCH
Georgia	805	376	255	426
Opponent	740	402	296	536
Difference	+65	-26	-41	-110

Game-by-game breakdown on Page 10.



DURHAM, WILKINS JOIN CBB HOF

While Kansas – in Kansas City – is obviously the star attraction of the CBE Hall of Fame Classic, Georgia shined brightest at the National Collegiate Basketball Hall of Fame induction ceremonies on Nov. 18. That's when former Georgia coach Hugh Durham and player Dominique Wilkins comprised one-quarter of the Hall's Class of 2016 inductees.

Appropriately, Durham and Wilkins, who together led the Bulldogs to numerous significant firsts, together were Georgia's first inductees into the Collegiate Hall of Fame. And a large contingent approaching 100 friends and family of Georgia Basketball trekked to Kansas City for the ceremonies.

"It has only happened once, I think, Coach (Dale) Brown and Shaquille (O'Neal) at LSU," Durham said. "Dominique and I have remained close through the years. He is the foundation of Georgia Basketball. We can take credit for bringing him in, but he is the face of Georgia Basketball. There's a lot of pride to go in together."

Durham arrived in Athens in 1978 and was charged with turning around a program that hadn't finished .500 in more than a decade. Georgia was 14-14 and 14-13 in Durham's first two seasons before Wilkins arrived as a McDonald's All-American and the most celebrated recruit in school history.

Wilkins was tabbed 1981 SEC Player of the Year as a freshman while leading Georgia to a 19-12 finish and an NIT appearance, the Bulldogs' first-ever postseason bid. Wilkins was named All-America a second-straight time in 1982, the same season he helped lead Georgia to the NIT semifinals.

Wilkins departed after that season and was the No. 3 overall pick in the 1982 NBA Draft before enjoying an illustrious career that included being a nine-time All-Star and seven-time All-NBA pick.

Durham remained in Athens for 17 seasons and is Georgia's winningest hoops coach ever with 297 victories. He led the Bulldogs to the 1983 NCAA Final Four in their first NCAA Tournament appearance. All told, Georgia reached postseason competition 11 times under Durham.

Durham established a national name as head coach at Florida State from 1967-78 before coming to UGA. He led the Seminoles to 230 wins an NCAA runner-up finish in 1972 when they lost to UCLA, 81-76, in the national championship game. After Georgia, he won 106 more games at Jacksonville.

"When you're a coach, you stand here and think about the reason you're here." Durham said. "If you didn't win games, you wouldn't be here. If you didn't have good players, you wouldn't win games. If you didn't have good assistants, you didn't have good players. If you didn't have an administration that wanted you to do well, then you wouldn't have good assistants. That's the long way of saying there are so many people you represent when you're standing up here."

Wilkins was dubbed the "Human Highlight Film" while in Athens, a nickname that has followed him from being Georgia's career scoring leader when he departed college to 26,668 points and an amazing 24.8 career scoring average in the NBA.

"It's mind blowing," Wilkins said. "It's a special moment in my life to go in with Coach (Durham) because he is like a father to me. You talk about being chosen from 350 D1 schools and to be chosen as one of the greatest. I can't even tell you how that feels. It's special because it's the highest collegiate award you can get."

The Hall of Fame's Class of 2016 also includes players Mark Aguirre (DePaul), Bob Boozer (Kansas State), Doug Collins (Illinois State), Lionel Simmons (La Salle) and Jamaal Wilkes (UCLA) and coach Mike Montgomery (Montana, Stanford and Cal).

Harris made his first start against Louisiana on Dec. 14 and got the nod for 12 straight games before a slight illness prior to the Texas game on Jan. 28.

Crump got his first start at Tennessee on Feb. 11 and put up 13 points. Crump made several critical plays as the Bulldogs rallied from a 14-point, second-half deficit. Most notably, he scored five points in 17 seconds as Georgia pushed a one-point lead to 70-64.

FRAZIER GRABS UGA CAREER FT MARK

J.J. Frazier became the Bulldogs' career record holder for free throw percentage with his third of four FTs made in Georgia's win at Georgia Tech on Dec. 20.

The senior from Glennville, Ga., opened the season at No. 2 among UGA's career leaders in free throw efficiency at 81.1728 percent. That trailed only Jerry Eppling's effort of 82.1561 percent (221-of-269) from 1968-70.

Frazier has connected on 148-of-171 (86.5 percent) of his trips to the line this season, which has raised his career percentage to 83.0303 (411-of-495).

32+34=SOLID PRODUCTION AT THE "5"

The tandem of No. 32 Mike Edwards and No. 34 Derek Ogbeide is giving the Bulldogs very solid production on the low block.

The classmates are combining to contribute a double-double of 11.3 points and 11.2 rebounds per game in 41.6 minutes per game.

Ogbeide is averaging 7.2 ppg and 7.6 rpg in 23.4 mpg. Edwards is at 4.2 ppg, 3.6 rpg and 18.2 mpg.

THE NEXT DR. J?

Rumors that redshirt junior Juwan Parker will receive his doctorate before he leaves the UGA cannot be confirmed nor denied.

Parker was named to the College Sports Information of America (CoSIDA) Academic All-America All-District team on Feb. 9.

Parker arrived in Athens in the fall of 2013 with 24 hours of credit already on his transcript via AP exams and dual enrollment classes at the University of Tulsa, where his father is a law professor.

Parker earned his bachelor's in Management from UGA's Terry College of Business in December 2015 and began working on his master's last January. He is on pace to receive his master's this summer, with a full season of eligibility remaining at Georgia.

DOGS AMONG TOP SCORING DUOS

J.J. Frazier and Yante Maten are one of the nation's top guard-forward scoring combos.

In stats through games of March 1, those Bulldogs comprised the eighth-best inside-outside scoring tandem in the nation – and were the only duo from a Power 5 conference – among teams with two scorers in the top-250 nationally as outlined below.

TOP GUARD-FORWARD SCORING COMBOS

Rk. Inside	Outside	School Av	erage
1. P. Aldridge (20.6)	J. Gibbs (21.7)	Davidson	42.3
2. R. Thomas (21.4)	E. Amin (17.4)	Texas A&M-CC	38.8
A. Peters (23.0)	S. Hammink (15.8)	Valparaiso	38.8
4. P. Carr (17.0)	T. Kendley (21.3)	Morgan State	38.3
5. E. Kovlechov (18.5)	M. Evans (19.3)	Rice	37.8
T. Miller (16.0)	J. Stark (21.8)	Murray State	37.8
7. X. Cooks (15.9)	K. Johnson (21.8)	Winthrop	37.7
8. Y. MATEN (18.7)	J.J. FRAZIER (18.5)	GEORGIA	37.2
9. T.J. Cline (18.6)	S. Jones (17.2)	Richmond	35.8
10. S. Taylor (15.8)	J. Williams (19.9)	Toledo	35.7

FRAZIER PUTS ON A SHOW

Mark Fox succinctly stated how Georgia rallied from a 14-point, second-half deficit at Tennessee on Feb. 11: "We got it done because J.J. Frazier loves playing for this school. J.J. just refused to give in, and he did what seniors do: he led the fight."

Tennessee quickly expanded a two-point halftime lead to 53-39 with 15:13 remaining at Thompson-Boling Arena.

When things looked bleak, Frazier took over the game. A Frazier layup at the 14:55 mark ignited a 19-5 run in which he had a hand in every single point. Frazier scored 11 points on his own and dished out three assists that resulted in eight more digits for the Dogs. That surge knotted the score at 58-58 with 8:21 left.

Frazier's heroics didn't stop there.

His layup with 4:09 left gave Georgia its first lead of the half, an assist for a Tyree Crump 3-pointer with 2:26 remaining put the Bulldogs up by six and a three-point play with 21 seconds on the clock put UGA up by five.

JUST CALL HIM A BASKETBALL PLAYER

Yante Maten was named as one of 10 players on the final watch list for the Kareem Abdul-Jabbar Award as the nation's top center on Feb. 3. That came after Maten was on the 25-player preseason watch list for the Karl Malone Award as the premier power forward.

Maten was the only player in the nation who switched from one position to another on the watch lists for the national position player of the year awards administered by the Naismith Basketball Hall of Fame.

Maten was asked to if he considers himself a forward or a center.

"I consider myself a basketball player, let's just put it like that," Maten stated. "Wherever they want to try to put my game in, that's really up to them. But I just play basketball how I play basketball."

MATEN A CONSISTENT PERFORMER

Yante Maten has been a model of consistency since the start of last season.

In 61 games during his sophomore and junior years, Maten has 54 double-digit scoring outputs (with 21 20-point and four 30-point games), grabbed double-figure rebounds 16 times and posted 15 double-doubles.

A QUARTET OF BITTER PILLS

Georgia won its first two SEC road games at Auburn and Ole Miss before suffering four painful league losses away from Athens.

The Bulldogs were agonizingly close to victory in each outing – at No. 23 Florida, Texas A&M, No. 8 Kentucky and No. 19 South Carolina. That includes a one-point decision in College Station, a two-point setback in Columbia and OT outings against UF and UK.

All told, the Bulldogs led for 91:56 of the 130 minutes played during the first three contests – 35:11 at Florida, 37:10 at Texas A&M, 19:35 at Kentucky. Georgia trailed for just 27:25 in those three games combined.

The Bulldogs led for 11:16 at South Carolina, a game featured eight ties and no less than 18 lead changes.

BULLDOGS SIGNTWO

Nicolas Claxton and Rayshaun Hammonds have signed letters-of-intent with the University of Georgia, head coach Mark Fox announced on Monday, November 14.

Both players inked papers during the NCAA's week-long early signing period. Claxton signed in ceremonies on Nov. 14, while Hammonds did so on the previous Thursday, Nov. 10.

Claxton is a 6-10, forward from Legacy Charter School in Greenville, S.C., and the son of former Bulldog Charles Claxton. Nicolas averaged 12.9 points and 7.1 rebounds last season, as well as blocking 3.0 shots per game. He has helped Charter compile a 49-14 record over the past two seasons.

Claxton represented the U.S. Virgin Islands during the 2015 Centrobasket U17 Championships in San Juan, Puerto Rico. He averaged 11.0 points, 8.0 rebounds and 4.8 blocks per game in five outings, leading the Virgin Islands to a runner-up finish in the tournament. Claxton posted single-game highs of 20 points and 15 rebounds against Mexico in the semifinals, as well as 10 blocks in a group stage matchup with Bahamas.

"Nic is a terrific shooter and passer for a player with his length," Fox said. "He really is going to be a good inside-outside scoring threat. I know he is excited about playing at his parents' alma mater."

Hammonds, a 6-8, forward from Norcross, Ga., was named first-team All-State for Class 6A by the Atlanta Journal-Constitution as a junior after averaging 16.7 points, 10.0 rebounds, 2.0 blocks, 1.7 assists and 1.2 steals per game for the Blue Devils. As a sophomore, Hammonds averaged 14.1 points, 7.8 boards and 1.9 blocks at Norcross.

Over the past two seasons, Hammonds has helped Norcross post a combined 53-8 record and a pair of state tournament appearances. The Blue Devils finished 26-4 last season, losing to eventual state champion Westlake in the Sweet 16. Norcross was 27-7 in the 2014-15 season and lost to Pepplebrook in the state quarterfinals.

"Rayshaun has terrific versatility and can score the ball in a variety of ways," Fox said. "He's coming from a great program, and we are excited he is a Dawg."

Both of Claxton's parents, Charles and Nicole, attended UGA. Charles was a four-year letterwinner for the Bulldogs from 1992-95 and was an All-SEC and Freshman All-SEC performer. Among Georgia's career statistical leaders, Claxton is currently No. 20 in points (1,274), No. 5 in rebounds (840), No. 4 in field goal percentage (.542) and No. 2 in blocked shots (247). He was drafted by Phoenix in the second round of the NBA Draft and eventually played with Boston during the 1995-96 season.

STAT RANKINGS

TEAM CATEGORIES

(Rankings through games of March 1)

	٥١	/ERAL	SE	C	
STATISTIC	NO.	SEC N	ICAA	NO. S	SEC
Scoring Off.	72.7	9	211	72.9	9
Scoring Def.	70.1	6	102	72.7	7
Scoring Margin	+2.6	8	151	+0.2	7
FG Pct.	.448	6	160	.450	4
Opp. FG Pct.	.407	5	30	.411	3
3FG Pct.	.334	11	290	.352	7
3FGs Per Game	5.3	14	330	5.2	14
Opp. 3FG Pct.	.335	5	83	.334	6
FT Pct.	.752	4	46	.758	2
Rebound Margin	+2.4	4	106	+0.4	5
Assists Per Game	13.2	6	192	11.9	9
TO Margin	-1.3	11	268	-1.9	12
Assist-to-TO	1.0	7	215	0.9	10
Blocks Per Game	4.0	10	89	3.7	8
Steals Per Game	5.6	12	247	5.3	12

INDIVIDUAL CATEGORIES

INDIVIDUAL CATEGORIES								
OVERALL SEC								
STATISTIC	NO. S	SEC N	ICAA	NO. S	SEC			
POINTS PER GA	ME							
Yante Maten	18.7	3	75	17.6	5			
J.J. Frazier	18.5	4	105	21.2	3			
REBOUNDS PER	R GAME							
Derek Ogbeide	7.6	5	145	8.4	3			
Yante Maten	6.9	9		5.7	18			
DOUBLE-DOUB	LES							
Yante Maten	5	4	161					
FG PERCENTAG	ìΕ							
Yante Maten	.526	2	70	.484	3			
FT PERCENTAG	E							
Juwan Parker	.869	6	53	.862	5			
J.J. Frazier	.865	7	65	.842	8			
ASSISTS PER G	AME							
J.J. Frazier		4	135	4.4	4			
ASSIST-TO-TUF	RNOVEF	RAT	10					
J.J. Frazier	1.8	5	183	1.9	4			
BLOCKED SHOT	rs per (GAMI	•					
Yante Maten	1.5	8	86	1.4	9			
STEALS PER GA	\ME							
J.J. Frazier	2.0	3	33	2.4	2			
	MINUTES PER GAME							
J.J. Frazier	34.6	1	109	36.6	1			
Yante Maten	29.2	17						

SEC LEADERS

BULLDOGS AMONG THE SEC'S ACTIVE CAREER STAT LEADERS

	RK. PLAYER	TOTAL
POINTS	2. J.J. Frazier	1512
	Yante Maten	1226
REBOUNDS	4. Yante Maten	595
	10. J.J. Frazier	414
ASSISTS	2. J.J. Frazier	407
BLOCKS	4. Yante Maten	147
STEALS	3. J.J. Frazier	158

In addition, the Bulldogs made more field goals at a higher percentage against the Gators, Aggies and Wildcats as outlined below.

Though South Carolina did make two more shots from the floor, Georgia outrebounded the Gamecocks but a relatively healthy margin of 36-28.

FGs MADE & FG PERCENTAGES

UGA	UGA	Орр.	Орр.
FGs	FG Pct.	FGs	FG Pct.
28	48.3	22	40.0
22	42.3	21	36.2
30	49.2	27	42.2
24	49.0	26	43.3
26.0	47.5	24.0	41.0
	FGs 28 22 30 24	FGs FG Pct. 28 48.3 22 42.3 30 49.2 24 49.0	FGs FG Pct. FGs 28 48.3 22 22 42.3 21 30 49.2 27 24 49.0 26

FRAZIER, MATEN TOP MILLENNIUM MARK

Earlier this season, senior J.J. Frazier and junior Yante Maten became the 47th and 48th Georgia Bulldogs to reach 1,000-point career scoring plateau.

Frazier reached the milestone with a 3-pointer at the 17:57 mark of the first half against UNC Asheville on Nov. 14. Maten joined him with a successful free throw with 9:41 remaining in the Bulldogs' game against South Carolina on Jan. 4.

Bulldogs have reached the millennium mark at a relatively steady clip over the past several seasons. Frazier and Maten are the seventh and eighth Bulldogs to top 1,000 career points during Mark Fox's tenure, joining Charles Mann (1,411 points), Trey Thompkins (1,396), Kenny Gaines (1,324), Nemi Djurisic (1,123), Travis Leslie (1,099) and Kentavious Caldwell-Pope (1,013).

DOGS & CATS LEAD SEC

Georgia and Kentucky have been the SEC's winningest and most consistent hoops programs of late.

Georgia and Kentucky are the only two SEC programs to reach the 20-win mark each of the past three seasons.

UGA and UK also are the only league teams to post double-digit SEC win totals during each of the past three campaigns.

In addition, the Bulldogs and the Wildcats are the only teams to advance to the semifinals of the 2014, 2015 and 2016 SEC Tournaments. No other SEC team has reached the semis more than once during that span.

UGA's MOST...SEC...SUCCESS...EVER

Georgia has been winning within the SEC at the Bulldogs' best rate ever.

Over the past four seasons, UGA has:

- Posted its most SEC wins over two- (23), three- (33) and four-season (42) spans.
- Recorded four straight .500 or better league records – the first time in 84 seasons of SEC play UGA has done so;
- Notched three-straight double-figure SEC win totals – another UGA first.

UGA TOPS SEC GRAD RATE...AGAIN

Georgia received a perfect 100 in the NCAA's Graduation Success Rate (GSR) data released in November. UGA posted the highest GSR possible for a second straight year.

Georgia and Alabama are the only two SEC programs – and among 39 DI men's basket-ball programs nationally – to post GSRs of 100 each of the past two years.

Georgia's GSR has seen dramatic increases during head coach Mark Fox's tenure, advancing from 36 in 2009-10, to 43 in 2010-11, to 50 in 2011-12, to 63 in 2012-13, to 71 in 2013-14 to 100 in both 2014-15 and 2015-16.

The NCAA introduced the GSR in 2004-05 in response to college and university presidents wanting graduation data that more accurately reflected the mobility among all college students today. The GSR accounts for the academic outcomes of student-athletes who transfer from one institution to another and is based on a six-year cohort prescribed by the U.S. Department of Education.

HISTORIC WIN OVER JACKETS

To find a larger margin of victory larger than Georgia's 60-43 decision over Georgia Tech on Dec. 20, you have to go back to a 69-13 win on 1/19/09...that being Jan. 19, 1909.

The 17-point margin equaled the Bulldogs' most decisive road win over Tech since a 55-38 decision on Dec. 6, 1980.

DOGS EARN 500TH "W" AT STEGEMAN

Georgia's Dec. 17 win over Charleston Southern represented the Bulldogs' 500th victory at Stegeman Coliseum.

Originally named the "Georgia Coliseum," the venue was christened on Feb. 22, 1964, when a standing-room-only crowd of 13,200 witnessed the Bulldogs beat Ga. Tech, 81-68.

Georgia went on to finish 3-1 at the arena that season, including a win over Florida State (with a young assistant coach named Hugh Durham on the Seminoles' bench).

Georgia is in its 54th full campaign in the arena. The facility was renamed "Stegeman Coliseum" on March 2, 1996. The namesake is Herman J. Stegeman, who coached basketball, baseball, football and track & field and also served as Director of Athletics at UGA during his tenure from 1919-39.

FOX GARNERS CAREER VICTORY 250

Mark Fox notched his 250th win in 13 seasons as a head coach with the Bulldogs' Nov. 14 victory over UNC Asheville.

Fox was 123-43 in five seasons at Nevada and was 127-104 in his eighth campaign in Athens when he reached the milestone.

All told, Fox has produced nine 20-win teams and advanced to the postseason nine times – including four occasions at Georgia – during his head coaching career.

A HOMEGROWN ROSTER

Nine of the 15 players on Georgia's 2016-17 roster are Peach State prep products.

That list includes eight of the 14 active players on the Bulldogs' roster – seniors J.J. Frazier, Houston Kessler and Brandon Young; sophomores William "Turtle" Jackson, Connor O'Neill and Derek Ogbeide; and freshmen Tyree Crump and Jordan Harris.

In addition, Christian Harrison, a walk-on transfer from Troy who is sitting out this season, played at Woodward Academy.

POTENTIAL HISTORY-MAKING DOGS

Of the hundreds of Georgia hoops alums that spanned the first century of play, only five could say that they played on three 20-game-winning squads: Larry Brown, Michael Chadwick, Ray Harrison, Jon Nordin and G.G. Smith.

Over the past two seasons alone, seven more Bulldogs have joined that fold: Marcus Thornton, Kenny Gaines, Charles Mann, Kenny Paul Geno, Houston Kessler, Brandon Young and J.J Frazier.

This year's seniors could become the first UGA players to post four-consecutive 20-win efforts. They also may challenge Georgia's winningest four-year period and the most wins by any Bulldogs ever.

Georgia's most productive four-year span produced 83 wins from the 1994-95 through 1997-98 seasons. Interestingly, there were no four-year letterwinners during that stretch.

The most wins by any Bulldog is 82, the tally posted by Richard Corhen and Gerald Crosby from 1981-82 through 1984-85.

FRAZIER, MATEN ON POY WATCH LIST

J.J. Frazier and Yante Maten were on the Lute Olson Award Preseason Watch List. The award is presented annually to the nation's top Division I player who has played at least two seasons.

Georgia was the only SEC team and one of only nine nationally to have two players on the list along with Cincinnati, Indiana, Kansas, North Carolina, Oregon, Villanova, Wisconsin and Xavier.

There were five SEC reps on the 50-player ledger, which also featured Kentucky's Isaiah Briscoe, Texas A&M's Tyler Davis and Arkansas' Moses Kingsley.

BULLDOGS TRAVEL TO SPAIN

The Bulldogs got an early start on preparations for the 2016-17 campaign with an 11-day tour of Spain in August that included three exhibition games.

Georgia won a trio of exhibition outings by an average of 26.0 ppg, with associate head coach Philip Pearson and assistants Jonas Hayes and Yasir Rosemond served as head coaches for one game each. Pearson led UGA in the first matchup, a 65-48 victory over the Madrid All-Stars. Yante Maten paced Georgia with 19 points, while Derek Ogbeide notched a double-double of 10 points and 10 boards.

Under Rosemond, the Bulldogs raced to a 118-70 win over the Valencia All-Stars. Mike Edwards led the way with 20 points. J.J. Frazier added 18 points, and freshman Jordan Harris chipped in 17.

Georgia wrapped up the trip by beating the Barcelona All-Stars 96-72 under Hayes. Maten again led UGA in scoring with 23 points, while Tyree Crump contributed 20 points and four assists. Ogbeide collected his second double-double in Spain.

BULLDOGS MOVE BEHIND THE MIC

Former Georgia All-Americans Dominique Wilkins and Jarvis Hayes served as color analysts for telecasts of the Bulldog this season.

Wilkins did so for FOX Sport South's telecast of the season opener at Clemson, the first collegiate game he worked.

"If it hadn't been Georgia, I probably wouldn't have done it, to be honest with you," Wilkins said. "I can't tell you what that university means to me personally, so anytime I can engage and show my face and show my appreciation I want to do it."

Hayes, who joined the SEC Network as a color analyst this season, served in that role for the Furman game. He also did so for three games on SEC Network +, the internet-only, HD-quality version of games available on espn3.com and the espn app.

HAWKS RETURN TO ATHENS

For the fourth consecutive year, the Atlanta Hawks made the short trek to Athens to open training camp in September.

Georgia has one of the nation's largest practice facilities, a \$30-million, 120,000-square-foot structure that opened in 2007. The Hawks had access to the adjacent gyms of the Georgia men's and women's programs, as well as the playing floor within Stegeman Coliseum and other facilities.

The Hawks have opened camp in Athens each season under coach Mike Budenholzer.

"These are world-class facilities that are a great environment for our players to come in and focus on basketball," Budenholzer said. "We love this facility. We love coming up to the University of Georgia. It feels like the right place for us to start our season."

"I think the facilities here are spectacular," said Dwight Howard. "Everything here is "A-1" – the practice facility, the main floor, the weight room – has been unbelievable. We wish we could stay longer."

▶UP-TO-DATE GEORGIA CAREER RECORDS

		POINTS			
Rk.	No.	Player	Seasons	G	Rk.
1.		Litterial Green	1989-92	116	1.
2.	1,788	Alec Kessler	1987-90	123	2.
3.	1,777	Vern Fleming	1981-84	125	3.
4.	1,688	Dominique Wilkins	1980-82	78	4.
5.		Walter Daniels	1976-79	101	
6.	,	Bob Lienhard	1968-70	75	6.
7.	•	J.J. FRAZIER	2014-17	126	7.
8.		Shandon Anderson	1993-96	118	8.
9.		Terry Fair	1980-83	123	9.
10.		Sundiata Gaines	2004-08	123	10.
11.	1,451		1999-2001	91	
12.	1,430	James Banks	1981-84	125	
13.	1,414	Carlos Strong	1993-96	118	Rk.
14.		Charles Mann	2013-16	132	1.
15.	1,396	Trey Thompkins	2009-11	89	2.
16.		Levi Stukes	2004-07	115	3.
17.	1,367	Ronnie Hogue	1971-73	77	4.
18.	1,349	Ezra Williams	2001-03	90	5.
19.	1,348	Willie Anderson	1985-88	107	6.
20.	1,324	Kenny Gaines	2013-16	126	7.
21.	1,274	Charles Claxton	1992-95	116	8.
22.	1,261	Eric Marbury	1979-82	110	9.
23.	1,259	Bob Healey	1947-50	100	10.
24.		Lavon Mercer	1977-80	106	
25.	1,240	Jimmy Pitts	1963-65	78	_
26.		Jacky Dorsey	1975-76	52	F
27.		Ray Harrison	1996-99	126	Rk.
28.		YANTE MATEN	2015-17	93	1.
29.		Jerry Waller	1964-66	75	2.
30.	1,131	G.G. Smith	1996-99	129	3.
31.		Jerry Epling	1968-70	75	4.
		Nemanja Djurisic	2012-15	131	5.
33.	,	Michael Chadwick	1996-99	129	6.
34.		Travis Leslie	2009-11	90	7.
35.		Joe Ward	1984-86	88	8.
36.		Jumaine Jones	1998-99	65	9.
37.		Terrance Woodbury	2006-09	107	10.
38.		Bill Ensley	1954-59	95	
39.		Rashad Wright	2000-04	119	FF
40.		Gerald Crosby	1982-85	116	
41.	1,031	· · · · · · · · · · · · · · · · · · ·	2002-03	56	Rk.
42.		Chris Daniels	2000-04	119	1.
43.	,	Bob Schloss	1948-51	104	2.
44. 45.		Allan Johnson K. Caldwell-Pope	1960-62 2011-13	75 64	3. 4.
45. 46.		Joe Jordan	1948-51	100	4. 5.
40.		Fred Edmondson	1946-51	96	5. 6.
48.	, -	Dustin Ware	2009-12	128	7.
40.	1,007	Dublii Walt	2003-12	120	ار 8

	3.	POINT	MAKES	
Rk.	No.	Player	Seasons	FGA
1.	261	Levi Stukes	2004-07	683
2.	231	D.A. Lane	1999-01	583
3.	215	Litterial Green	1989-92	544
4.	213	Ezra Williams	2001-03	582
	213	Kenny Gaines	2013-16	569
6.	202	J.J. FRAZIER	2014-17	562
7.	194	Dustin Ware	2009-12	536
8.	193	G.G. Smith	1996-99	500
9.	184	Bernard Davis	1991-94	453
10.	172	Jody Patton	1988-91	387

3-POINT ATTEMPTS

	J-P	VIII AI	I EIVIP I -	•
Rk.	No.	Player	Seasons	3FG
1.	683	Levi Stukes	2004-07	261
2.	583	D.A. Lane	1999-01	231
3.	582	Ezra Williams	2001-03	213
4.	569	Kenny Gaines	2013-16	213
5.	562	J.J. FRAZIER	2014-17	202
6.	544	Litterial Green	1989-92	215
7.	536	Dustin Ware	2009-12	194
8.	500	G.G. Smith	1996-99	193
9.	453	Bernard Davis	1991-94	184
10.	439	Kentavious Caldy	vell-Pope	
			2012-13	149

FREE THROW MAKES

_				_
Rk.	No.	Player	Seasons	FTA
1.	618	Charles Mann	2013-16	896
2.	549	Alec Kessler	1986-90	720
3.	548	Litterial Green	1988-92	744
4.	411	J.J. FRAZIER	2014-17	495
5.	377	Vern Fleming	1981-84	535
6.	344	Jimmy Pitts	1963-65	428
7.	336	Sundiata Gaines	2005-08	569
8.	333	Bob Lienhard	1968-70	487
9.	326	Terry Fair	1980-83	478
10.	308	James Banks	1981-84	447
	308	Carlos Strong	1993-96	488

FREE THROW ATTEMPTS

FR		IRKUW AI	IEMP	12
Rk.	No.	Player	Seasons	FT
1.	896	Charles Mann	2013-16	618
2.	744	Litterial Green	1989-92	548
3.	720	Alec Kessler	1987-90	549
4.	569	Sundiata Gaines	2005-08	336
5.	558	Charles Claxton	1992-95	275
6.	535	Vern Fleming	1981-84	377
7.	495	J.J. FRAZIER	2014-17	411
8.	494	Bill Ensley	1954-58	237
9.	488	Carlos Strong	1993-96	308
10.	487	Bob Lienhard	1968-70	333

ASSISTS

Rk.	No.	Player	Seasons	G
1.	493	Rashad Wright	2000-04	119
2.	476	Sundiata Gaines	2004-08	123
3.	466	Litterial Green	1989-92	116
4.	440	G.G. Smith	1996-99	129
5.	412	J.J. FRAZIER	2014-17	126
6.	400	Vern Fleming	1981-84	125
	400	Dustin Ware	2009-12	128
	400	Charles Mann	2013-16	132
9.	399	Pertha Robinson	1993-96	107
10.	379	Rod Cole	1988-91	126

BLOCKED SHOTS

Rk.	No.	Player	Seasons	G
1.	302	Lavon Mercer	1977-80	106
2.	247	Charles Claxton	1992-95	116
3.	168	Terrell Bell	1993-96	102
4.	147	YANTE MATEN	2015-17	93
5.	142	Dominique Wilkins	1980-82	78
6.	136	Donte' Williams	2011-14	125
7.	125	Richard Corhen	1982-85	120
8.	122	Willie Anderson	1985-88	107
9.	120	Marcus Thornton	2011-15	133
10.	119	Chris Daniels	2001-04	119

STEALS

) I EAL)		
No.	Player	Seasons	G
259	Sundiata Gaines	2004-08	123
216	Pat Hamilton	1985-89	102
212	Shandon Anderson	1992-96	118
205	Vern Fleming	1980-84	125
191	Rod Cole	1987-91	126
179	Levi Stukes	2003-07	115
177	Ray Harrison	1995-99	126
168	Rashad Wright	2000-04	119
168	Chris Daniels	2000-04	119
161	J.J. FRAZIER	2014-17	126
	259 216 212 205 191 179 177 168 168	No. Player 259 Sundiata Gaines 216 Pat Hamilton 212 Shandon Anderson 205 Vern Fleming 191 Rod Cole 179 Levi Stukes 177 Ray Harrison 168 Rashad Wright 168 Chris Daniels 161 J.J. FRAZIER	No. Player Seasons 259 Sundiata Gaines 2004-08 216 Pat Hamilton 1985-89 212 Shandon Anderson 1992-96 205 Vern Fleming 1980-84 191 Rod Cole 1987-91 179 Levi Stukes 2003-07 177 Ray Harrison 1995-99 168 Rashad Wright 2000-04 168 Chris Daniels 2000-04

Λ	
W	
3.	
13	
$\langle \langle \Lambda \rangle$	
NE	
G	
GΑ	
\mathcal{N}_{ℓ}	
= 1	
\mathbf{O}	
1=5	
D)	
AGF 11	

		_			-	_		_	_	
ь.	• •	1	113	-		-	_		١,	~

GEORGI

2016-17	OVE	RALI	. STAT	TS (18-12) (SE	C: 9-8;	HOM	E: 12	2- 5 /	; AWAY	': 5- 6;	NE	UTR	AL	1-1	
NO. PLAYER	G-GS	MP-Avg.	FG-FGA	Рст.	3FG-FGA	Рст.	FT-FTA	Рст.	OR	DR	ТотAvg.	PF-DQ	Α	T0	В	S	PtsAvg
01 Yante Maten	27-27	789-29.2	171-325	.526	19-40	.475	143-198	.722	68	118	186-6.9	73-5	42	64	41	19	504-18.7
30 J.J. Frazier	30-30	1038-34.6	177-423	.418	53-167	.317	148-171	.865	10	96	106-3.5	70-2	130	72	3	60	555-18.5
03 Juwan Parker	29-28	801-27.6	99-258	.384	8-50	.160	73-84	.869	31	128	159-5.5	68-3	54	52	2	18	279-9.6
34 Derek Ogbeide	30-29	701-23.4	91-162	.562	0-0	.000	34-59	.576	67	161	228-7.6	79-3	21	38	39	12	216-7.2
02 Jordan Harris	26-12	457-17.6	43-97	.443	22-46	.478	27-37	.730	7	32	39-1.5	45-2	45	52	5	16	135-5.2
32 Mike Edwards	30-1	545-18.2	46-88	.523	0-1	.000	32-51	.627	30	78	108-3.6	66-1	7	33	7	10	124-4.1
00 William Jackson II	30-13	500-16.7	41-112	.366	23-66	.348	13-18	.722	4	30	34-1.1	33-0	31	24	5	14	118-3.9
04 Tyree Crump	25-1	144-5.8	24-63	.381	15-41	.366	14-16	.875	3	11	14-0.6	8-0	9	10	0	1	77-3.1
05 Pape Diatta	29-1	311-10.7	24-60	.400	6-23	.261	21-28	.750	9	44	53-1.8	32-0	17	22	3	5	75-2.6
13 E'Torrion Wilridge	25-4	345-13.8	17-34	.500	7-21	.333	4-13	.308	4	30	34-1.4	19-0	27	17	12	8	45-1.8
25 Kenny Paul Geno	26-2	241-9.3	14-31	.452	7-18	.389	6-9	.667	6	30	36-1.4	34-0	14	2	3	3	41-1.6
24 Houston Kessler	27-1	165-6.1	4-17	.235	0-5	.000	3-5	.600	8	17	25-0.9	34-0	0	3	0	2	11-0.4
33 Connor O'Neill	5-0	6-1.2	0-1	.000	0-0	.000	0-0	.000	0	3	3-0.6	2-0	0	2	0	0	0-0.0
14 Brandon Young	7-1	9-1.3	0-4	.000	0-1	.000	0-0	.000	0	1	1-0.1	0-0	0	0	0	0	0-0.0
TM TEAM									44	42	86-2.9	5		10			
Total	30		751-1675	.448	160-479	.334	518-689	.752	291	821	1112-37.1	568-16	397	401	120	168	2180-72.7
Opponents	30		729-1790	.407	216-644	.335	428-614	.697	330	711	1041-34.7	613-15	345	363	98	195	2102-70.1

BY PERIOD	1st	2nd	OT	Total
Georgia	1014	1152	14	2180
Opponents	981	1094	27	2102

DEADBALL REBOUND	S TOTAL
Georgia	92
Opponents	97

TEAM STATISTICS

	UGA	OPP
SCORING	2180	2102
Points per game	72.7	70.1
Scoring margin	+2.6	-
FIELD GOALS-ATT	751-1675	729-1790
Field goal pct	.448	.407
3 POINT FG-ATT	160-479	216-644
3-point FG pct	.334	.335
3-pt FG made per game	5.3	7.2
FREETHROWS-ATT	518-689	428-614
Free throw pct	.752	.697
F-Throws made per game	17.3	14.3
REBOUNDS	1112	1041
Rebounds per game	37.1	34.7
Rebounding margin	+2.4	-
ASSISTS	397	345
Assists per game	13.2	11.5
TURNOVERS	401	363
Turnovers per game	13.4	12.1
Turnover margin	-1.3	-
Assist/turnover ratio	1.0	1.0
STEALS	168	195
Steals per game	5.6	6.5
BLOCKS	120	98
Blocks per game	4.0	3.3
ATTENDANCE	127035	147668
Home games-Avg/Game	17-7473	11-11405
Neutral site-Avg/Game	-	2-11109

PAGE 12 GEORGIA VS. ARKANSAS GAME NOTES)UG/			
2016-17 GAME-BY-GAME TEAM STATISTICS																	
Game	FGs	Pct.	3FGs	Pct.	FTs	Pct.	O+D=T Reb.	Α	то	BL	ST	PF	(1/2/OT) PTS	In Paint	Off T/O	2nd Ch.	Ben Pt:
Clemson	27-62	.435	7-22	.318	13-16	.813	10+24=34	10	8	5	4	18	40-30=74	30	16	16	19
Georgia	26-61	.426	5-15	.333	7-11	.636	13+27=40	14	14	5	5	20	30-34=64	40	7	16	1
JNC Asheville Georgia	20-59 22-55	.339 .400	4-22 6-20	.182 .300	2-5 10-11	.400 .909	6+23=29 11+34=45	10 17	11 17	4 5	8 4	12 11	26-20=46 33-27=60	22 24	13 12	2 17	1
-urman	27-54	.500	10-21	.476	14-20	.700	6+17=23	14	12	0	4	24	31-47=78	24	9	8	1
Georgia	28-53	.528	5-18	.278	23-29	.793	8+24=32	10	10	2	3	19	36-48=84	28	11	11	1
George Washington	24-56	.429	10-24	.417	15-24	.625	6+24=30	12	11	1	3	22	36-37=73	18	6	4	1
Georgia	28-58	.483	6-16	.375	19-26	.731	8+31=39	16	7	1	6	19	35-46=81	40	4	1	1
Kansas Georgia	24-62 19-60	.387 .317	6-21 3-18	.286 .167	11-15 13-23	.733 .565	13+27=40 17+27=44	12 8	14 14	6 5	8 6	23 15	35-30=65 25-29=54	32 24	22 13	15 15	1
Gardner-Webb	18-56	.321	2-14	.143	21-30	.700	15+24=39	6	19	2	4	26	37-22=59	30	12	12	3
Georgia	26-55	.473	4-13	.308	21-28	.750	8+30=38	16	14	4	11	23	40-37=77	38	28	12	3
Morehouse	26-63	.413	6-20	.300	14-21	.667	12+24=36	6	16	1	6	20	30-42=72	24	15	10	2
Georgia	29-55	.527	11-22	.500	17-25	.680	7+28=35	21	15	5	5	16	36-50=86	26	20	5	5
Marquette	31-67	.463	13-29	.448	14-17	.824	15+27=42	15	10	2	9	18	46-43=89	34	23	12	2
Georgia	29-59	.492	7-21	.333	14-20	.700 .737	8+23=31 13+28=41	21	12 14	7	8 7	16 18	43-36=79	36	15	6 15	1 1
JL Lafayette Georgia	19-66 28-68	.288 .412	8-23 4-14	.348 .286	14-19 13-15	.737 .867	13+28=41 13+34=47	10 10	13	11	6	18 17	29-31=60 38-35=73	18 30	16 15	18	1
Charleston Southern	24-57	.421	6-21	.286	10-16	.625	7+16=23	6	10	4	5	24	30-34=64	20	16	8	1
Georgia	28-52	.538	8-19	.421	20-29	.690	13+28=41	22	14	3	4	14	46-38=84	28	21	18	2
Georgia Tech	18-52	.346	1-10	.100	6-10	.600	5+26=31	8	16	4	7	16	18-25=43	30	8	2	1
Georgia	23-62	.371	3-18	.167	11-14	.786	13+27=40	13	13	2	7	14	27-33=60	34	14	19	
Oakland	26-59	.441	10-17	.588	24-28	.857	14+20=34	18	13	2 5	10 6	19	38-48=86	22	18	17	2
Georgia Auburn	28-62 29-62	.452 .468	7-20 9-26	.350	16-18 17-27	.889	15+20=35 11+22=33	16 17	19 13	4	8	23	45-34=79 51-33=84	32 34	16 19	12 12	1
Georgia	31-60	.400 .517	5-26 5-16	.313	29-38	.763	11+22=33	14	12	2	8	23	43-53=96	34 42	14	12	-
South Carolina	26-61	.426	5-17	.294	10-17	.588	11+23=34	11	8	8	7	23	36-31=67	38	18	13	
Georgia	17-47	.362	4-13	.308	23-30	.767	11+29-40	10	16	3	2	17	34-27=61	18	9	7	8
Missouri	25-72	.347	6-36	.167	10-16	.625	11+24=35	11	13	2	10	28	26-40=66	24	24	16	2
Georgia	21-46	.457	2-13	.154	27-40	.675	5+39=44	11	20	4	7	19	20-51=71	22	16	4	2
Ole Miss	14-51 21-52	.275 .404	2-19 5-18	.105 .278	17-32 22-25	.531 .880	9+25=34 9+35=44	4	13 14	3 7	4 7	20 24	18+29=47 30+39-69	14 26	6 15	5 7	1
Georgia Florida	22-55	.400	9-23	.391	27-35	.771	8+24=32	12 13	13	3	9	22	32-35-13=80	24	22	6	1 5
Georgia	28-57	.483	4-16	.250	16-21	.762	11+30=41	15	18	0	7	27	33-34-9=76	36	11	10	į
Vanderbilt	27-64	.422	10-31	.422	4-6	.667	11+26=37	14	11	1	3	22	25-43=68	28	8	5	1
Georgia	24-53	.453	6-15	.400	22-34	.647	8+24=32	16	6	3	5	13	34-42=76	22	14	8	(
Texas A&M	21-58	.362	7-19	.368	14-27	.519	17+21=38	14	11	4	11	18	29-34=63	28	18	16	ç
Georgia	22-52	.423	6-11	.545	12-14	.857	10+28=38	15	17	3	5	24	39-23=62	22	12	11	1
Alabama	24-47	.511	9-15 4-16	.600	23-34	.676	12+28=40	8 10	16 10	5 5	3 7	21	41-39=80	26 20	17	5 10	2
Georgia Texas	21-55 22-48	.382	6-20	.300	14-19 7-13	.737 .538	10+17=27 5+25=30	10	14	2	4	27	27-33=60 32-25=57	26	18 14	8	1 2
Georgia	20-49	.408	2-12	.167	17-22	.773	7+23=30	11	12	2	7	18	23-36=59	26	17	0	2
Kentucky	27-64	.422	9-21	.429	27-36	.750	17+28=45	14	14	6	7	22	29-47-14=90	30	20	24	1
Georgia	30-61	.492	6-10	.600	15-24	.625	7+25=32	15	17	4	5	28	29-47-5=81	40	18	3	1
South Carolina	26-60	.433	11-27	.458	14-25	.560	12+16=28	13	8	2	9	22	38-39=77	26	16	16	1
Georgia	24-49	.490	5-9	.556	22-28	.786	9+27=36	12	15	5	6	20	39-37=75	32	11		1
Florida Georgia	26-64 21-63	.406 .333	7-21 6-18	.333	13-16 12-16	.813	7+32=39 12+33=45	10 10	8 16	7	12	19 10	35-37=72 33=27=60	32 27	18 6	2	3
Georgia Tennessee	26-62	.419	4-14	.333	19-24	.750 .792	13+18=31	10 19	16 5	6 4	3	19 16	36-39=75	32	6 12	9 13	1 1
Georgia	29-56	.518	7-19	.368	11-16	688	11+26=37	10	11	3	3	23	34-42=76	38	11	15	1
Mississippi State	28-64	.438	9-24	.375	7-9	.778	9+21=30	13	15	2	8	24	32-40=72	32	19	6	2
Georgia	23-52	.442	5-13	.385	28-32	.875	8+28=37	17	61	5	7	11	28-51=79	28	14	7	1
Kentucky	26-61	.426	7-21	.333	23-28	.821	14+27=41	13	14	2	7	21	33-49=82	32	11	8	2
Georgia	28-55	.509	3-15	.200	18-24	.750	2+24=26	8	11	4	2	22	31-46=77	32	15	0	2
Alabama Georgia	21-63 23-49	.333 .469	4-23 3-10	.174 300	9-12 11-16	.750 .688	17+25=42 3+27=30	7 1	10 7	4	5 4	17 13	18-37=55 30-30=60	30 26	4 11	17 7	2
Georgia _SU	28-60	.469	7-19	.300	11-16 17-20	.850	3+27=30 11+23=34	4 14	10	2	5	19	30-30=60	32	12	14	1
-50 Georgia	28-60 27-54	.500	7-19 8-19	.421	20-15	.800	7+23=34 7+22=29	14	10	3	5 5	17	37-43=80 44-38=82	32 26	13	6	1
Auburn	27-61	.443	12-27	.444	12-16	.750	13+23=36	13	13	6	5	15	37-41=78	24	11	8	
Georgia	27-64	.422	10-22	.455	15-16	.938	15+24=39	9	11	4	8	16	30-49=79	24	16	16	4
Arkansas																	

#RAISETHI	EFLAG				GEORG	IA V	5. AR	KA	NSA	5 (AME	NOTE	5			PA	GE 13
2016- 1	17 SEC	STA	TISTI	C5	(8-8)	(ном	E: 5-4;	AW	AY:	4-4)						
NO. PLAYER	G-GS	MP-Avg.	FG-FGA	Рст.	3FG-FGA	Pct.	FT-FTA	Pct.	OR	DR	TotAvg.	PF-DQ	Α	TO	В	S	PtsAvg
30 J.J. Frazier	17-17	623-36.6	114-254	.449	31-87	.356	101-120	.842	9	58	67-3.9	44-1	75	40	2	40	360-21.2
01 Yante Maten	14-14	391-27.9	78-161	.484	10-19	.526	80-107	.748	30	50	80-5.7	43-3	21	38	19	10	246-17.6
03 Juwan Parke	r 17-16	486-28.6	63-150	.420	6-31	.194	50-58	.862	16	76	92-5.4	43-3	25	34	0	12	182-10.7
34 Derek Ogbeid	de 17-16	450-26.5	49-91	.538	0-0	.000	20-36	.556	36	107	143-8.4	51-3	7	21	19	8	118-6.9
02 Jordan Harris	s 14-8	281-20.1	22-58	.379	10-27	.370	18-23	.783	3	23	26-1.9	31-2	21	31	3	5	72-5.1
32 Mike Edward	s 17-1	301-17.7	25-47	.532	0-0	.000	16-25	.640	14	36	50-2.9	37-1	1	17	6	3	66-3.9
04 Tyree Crump	14-1	77-5.5	17-36	.472	13-27	.481	5-6	.833	0	9	9-0.6	6-0	5	4	0	0	52-3.7
00 William Jacks	son II 17-5	268-15.8	21-63	.333	9-32	.281	6-10	.600	2	17	19-1.1	15-0	17	11	3	5	57-3.4
05 Pape Diatta	16-0	166-10.4	13-30	.433	3-11	.273	16-19	.842	4	19	23-1.4	23-0	9	13	1	2	45-2.8
13 E'Torrion Wil	ridge 14-4	228-16.3	10-19	.526	5-12	.417	2-8	.250	3	24	27-1.9	13-0	16	11	9	3	27-1.9
25 Kenny Paul G	ieno 15-1	105-7.0	2-7	.286	2-6	.333	2-3	.667	2	16	18-1.2	17-0	5	0	1	1	8-0.5
24 Houston Kes	sler 14-1	72-5.1	3-9	.333	0-1	.000	1-3	.333	2	5	7-0.5	15-0	0	2	0	1	7-0.5
14 Brandon You	ng 1-1	2-2.0	0-1	.000	0-0	.000	0-0	.000	0	0	0-0.0	0-0	0	0	0	0	0-0.0
TM TEAM									29	25	54-3.2	5		5			
Total	17		417-926	.450	89-253	.352	317-418	.758	150	465	615-36.2	343-13	202	227	63	90	1240-72.9
Opponents	17		423-1029	.411	127-380	.334	263-380	.692	203	406	609-35.8	353-7	208	195	65	116	1236-72.7
BY PERIOD 1s	t 2nd	OT Total	al DEA	DBALL	. REBOUND	S TOTA	L		TE	ΑM	STAT	ISTI(CS		UG	A	OPP
Georgia 55	7 669	14 124	0 Geo	rgia		5	6		SCOF	RING					124	10	1236

Opponents

Opponents

	UGA	OPP
SCORING	1240	1236
Points per game	72.9	72.7
Scoring margin	+0.2	-
FIELD GOALS-ATT	417-926	423-1029
Field goal pct	.450	.411
3 POINT FG-ATT	89-253	127-380
3-point FG pct	.352	.334
3-pt FG made per game	5.2	7.5
FREE THROWS-ATT	317-418	263-380
Free throw pct	.758	.692
F-Throws made per game	18.6	15.5
REBOUNDS	615	609
Rebounds per game	36.2	35.8
Rebounding margin	+0.4	-
ASSISTS	202	208
Assists per game	11.9	12.2
TURNOVERS	227	195
Turnovers per game	13.4	11.5
Turnover margin	-1.9	-
Assist/turnover ratio	0.9	1.1
STEALS	90	116
Steals per game	5.3	6.8
BLOCKS	63	65
Blocks per game	3.7	3.8
ATTENDANCE	72769	103787
Home games-Avg/Game	9-8085	8-12973
Neutral site-Avg/Game	-	0-0

PAGE 14	GEORGIA VS. ARKANSAS GAME NOTES	@UGABASKETBALL

> 2016-17 INDIVIDUAL SINGLE-GAME SUPERLATIVES

GEORGIA	CATEGORY	OPPONENT
36 by J.J. Frazier vs. Kentucky-2	POINTS	37 by Malik Monk (Kentucky-1)
15 by Derek Ogbeide vs. Auburn-2 15 by Yante Maten vs. UL Lafayette	REBOUNDS	18 by Bryce Washington (UL Lafayette)
11 by J.J. Frazier vs. Kentucky-2, Tennessee 11 by Yante Maten vs. Charleston So., Kansas	FIELD GOALS	10 by Malik Monk (Kentucky-1)
23 by Yante Maten vs. Kansas	FIELD GOAL ATTEMPTS	21 by Malik Monk (Kentucky-1)
84.6 by Yante Maten vs. Charleston So. (11-13)	FIELD GOAL PERCENTAGE	71.4 by David Efianayi (Gardner-Webb) (5-7)
5 by J.J. Frazier vs. Auburn-2	3-POINT GOALS	7 by Malik Monk (Kentucky-1)
10 by J.J. Frazier vs. Florida-1	3-POINT GOAL ATTEMPTS	12 by Terrence Phillips (Missouri)
80.0 by Kenny Paul Geno vs. Morehouse (4-5)	3-POINT GOAL PERCENTAGE	83.3 by Matt Hart (G. Washington) (5-6)
12 by J.J. Frazier vs. Kentucky-2 12 by Yante Maten vs. Miss. St.	FREE THROWS	11 by Isaiah Briscoe (Kentucky-1)
15 by J.J. Frazier vs. Kentucky-2	FREE THROW ATTEMPTS	15 by Isaiah Briscoe (Kentucky-1)
100 by Four players on eight occasions, most recently by J.J. Frazier vs. Auburn-2 (8-8)	FREE THROW PERCENTAGE	100 by Five times, most recently by Skylar Mays (LSU) (6-6)
8 by J.J. Frazier vs. LSU	ASSISTS	8 by Isaiah Briscoe (Kentucky-1) 8 by Andrew Jones (Texas)
6 by Derek Ogbeide vs. UL Lafayette	BLOCKS	4 by Austin Wiley (Auburn-2) 4 by Dwight Coleby (Kansas)
5 by J.J. Frazier vs. Missouri, Auburn-1	STEALS	6 by Sindarius Thornwell (S. Carolina-1)
41 by J.J. Frazier vs. Kentucky-1, Florida-1	MINUTES	44 by Malik Monk (Kentucky-1)
		·

> 2016-17 TEAM SINGLE-GAME SUPERLATIVES

UGA HIGH	UGA LOW	CATEGORY	OPP HIGH	OPP LOW
96 vs. Auburn-1 46 vs. Charleston So.	54 vs. Kansas 20 vs. Missouri	POINTS 1ST HALF POINTS	90 by Kentucky-1 51 by Auburn-1	43 by Ga. Tech 18 by Alabama-2 18 by Ole Miss 18 by Ga. Tech
53 vs. Auburn-1	23 vs. Texas A&M	2ND HALF POINTS	48 by Oakland	20 by UNC Asheville
47 vs. UL Lafayette	26 vs. Kentucky-2	REBOUNDS	42 by Alabama-2 42 by Marquette	23 by Charleston So. 23 by Furman
31 vs. Auburn-1	17 vs. S. Carolina-1	FGs	31 by Marquette	14 by Ole Miss
68 vs. UL Lafayette 53.8 vs. Charleston So.	46 vs. Missouri 31.7 vs. Kansas	FGAs FG Pct.	72 by Missouri 51.1 by Alabama-1	47 by Alabama-1 27.5 by Ole Miss
11 vs. Morehouse	2 vs. Texas 2 vs. Missouri	3-FGs	13 by Marquette	1 by Ga. Tech
22 vs. Auburn-2 22 vs. Morehouse	10 vs. Alabama-2 10 vs. Kentucky-1	3-FGAs	36 by Missouri	10 by Ga. Tech
60.0 vs. Kentucky-1	15.4 vs. Missouri	3-FG PCT.	60.0 by Alabama-1	10.0 by Ga. Tech
29 vs. Auburn-1 40 vs. Missouri	7 vs. Clemson 11 vs. UNC Asheville 11 vs. Clemson	FTs FTAs	27 by Florida-1 35 by Florida-1	2 by UNC Asheville 5 by UNC Asheville
93.8 vs. Auburn-2	56.5 vs. Kansas	FT Pct.	85.7 by Oakland	40.0 by UNC Asheville
22 vs. Charleston So.	4 vs. Alabama-2	ASSISTS	19 by Tennessee	4 by Ole Miss
20 vs. Missouri	6 vs. Vanderbilt	TURNOVERS	19 by Gardner-Webb	5 by Tennessee
11 vs. UL Lafayette	0 vs. Florida-1	BLOCKS	7 by Florida-2	0 by UL Lafayette 0 by Furman
11 vs. Gardner-Webb	2 Three times, most recently vs. Kentucky-2	STEALS	12 by Florida-2	3 Four times, most recently by Tennessee
28 vs. Florida-1	11 vs. Miss. St. 11 vs. UNC Asheville	PERSONAL FOULS	26 by Gardner-Webb	12 by UNC Asheville

>20)16-17 RESUL	υE	4 SC	HEDULE			
DATE	OPPONENT		SCORE	UGA POINTS	UGA BOARDS	OPP POINTS	OPP. BOARDS
11/3	ExhFort Valley State	W	94-38	19 Maten	7 Ogbeide	15 McMillan	10 2 Players
11/11	at Clemson		L 64-74	19 Maten	12 Maten	19 Reed	9 Djitte
11/14	^ UNC Asheville	W	60-46	19 Maten	9 Maten	13 Thomas	6 Thomas
11/17	^ Furman	W	84-78	28 Frazier	7 Edwards, Maten	17 Acox	5 Sibley
11/21	^ vs. G. Washington	W	81-73	18 Frazier, Maten	11 Parker	21 Cavanaugh	8 Toro
11/22	^ vs. No. 5 Kansas		L 54-65	30 Maten	13 Maten	19 Mason	11 Jackson
11/25	Gardner-Webb	W		16 Maten	9 Maten	15 Efianayi	8 Nelson, Niangane
11/30	Morehouse	W	86-72	16 Crump	8 Edwards, Ogbeide	24 Walker	9 Alston
12/4	Marquette		L 79-89	24 Maten	7 Parker	19 Hauser	10 Johnson
12/14	UL-Lafayette	W	73-60	18 Maten	15 Maten	17 Miller	18 Washington
12/17	Charleston Southern	W	84-64	30 Maten	9 Parker	19 Keeling	6 Keeling
12/20	at Georgia Tech	W	60-43	16 Maten	7 Maten, Ogbeide	10 Lammers	8 Lammers
12/23	at Oakland		L 79-86	22 Frazier	12 Ogbeide	30 Walker	5 Dorsey-Walker, Walker
12/29	* at Auburn	W	96-84	31 Maten	8 Maten	19 Heron	7 McLemore
1/4	* S. Carolina		L 61-67	18 Maten	10 Maten	24 Dozier	11 Thornwell
1/7	* Missouri	W	71-66	17 Maten	11 Ogbeide	20 Phillips	9 Barnett
1/11	* at Ole Miss	W	69-47	17 Frazier	11 Maten	12 Davis	5 Davis, Hymon
1/14	* at No. 23 Florida		L 0T-76-80	25 Frazier	10 Ogbeide	27 Barry	11 Egbunu
1/17	* Vanderbilt	W	76-68	21 Maten	6 Frazier, Parker	19 Kornet	8 Roberson
1/21	* at Texas A&M		L 62-63	19 Maten	7 Parker	18 Williams	12 Williams
1/25	* Alabama		L 60-80	20 Maten	11 Ogbeide	26 Key	11 Hall
1/28	# Texas	W	59-57	21 Maten	7 Maten	16 Jones	7 Roach
1/31	* at No. 8/6 Kentucky		L 0T-81-90	23 Frazier	13 Ogbeide	37 Monk	11 Briscoe
2/4	* at No. 19/20 S. Carolina	Э	L 77-79	18 Frazier, Maten	11 Ogbeide	21 Dozier	7 Kotsar, Thornwell
2/7	* No. 17 Florida		L 60-72	19 Maten	10 Ogbeide	15 Chiozza	7 Leon
2/11	* at Tennessee	W	76-75	29 Frazier	10 Ogbeide	30 Williams	9 Alexander
2/14	* Mississippi State	W	79-72	24 Maten	9 Maten	14 Three Players	6 Kegler, Weatherspoon
2/18	* No. 13/11 Kentucky		L 77-82	36 Frazier	11 Ogbeide	16 Fox, Monk	12 Willis
2/23	* at Alabama	W	60-55	28 Frazier	9 Ogbeide	17 Davis	9 Hall, Key
2/25	* LSU	W	82-80	29 Frazier	8 Parker	20 Blakeney	6 Sampson
3/1	* Auburn	W	79-78	31 Frazier	15 Ogbeide	15 Brown	9 Heron
3/4	* at Arkansas						
3/8-12	SEC Tournament						

[^] CBE Hall of Fame Classic

[#] SEC-Big 12 Challenge

^{*} Denotes SEC games
All times listed are EASTERN.

THE LAST TIME GEORGIA...

SCORING

Scored 30 points: J.J. Frazier (31) vs. Auburn, 3/1/17 Scored 35 points: J.J. Frazier (36) vs. Kentucky, 2/18/17 Scored 40 points: Vern Fleming (44) vs. Vanderbilt, 2/27/84 Scored 20 points/half: J.J. Frazier (21), 2nd vs. Auburn, 3/1/17 Scored 20 points in three consecutive games: see below

Scored 20 points in four consecutive games: J.J. Frazier (26 vs. Kentucky, 28 vs. Alabama, 29 vs. LSU, 31 vs. Auburn) 2/18/17-3/1/17

Three players scored 20 points: Rashad Wright (25), Damien Wilkins (24) and Jonas Hayes (20) vs. Florida Atlantic, 11/25/03

Two places scored 25 points: Yante Maten (31) and J.J. Frazier (27) vs. Auburn,

Zero players in double figures: vs. Kentucky, 1/18/09

Five players in double figures: J.J. Frazier (23), Yante Maten (21), Charles Mann (15), Mike Edwards (14) and Kenny Gaines (10) vs. Oakland, 12/1/15

Six players in double figures: Steve Thomas (18), Ezra Williams (13), Chris Daniels (12), Jarvis Hayes (11), Rashad Wright (11) and Jonas Hayes (10), vs. Appalachian State, 12/22/02

UGA scored 60 points/half: 60 vs. Jacksonville State, 11/9/07 UGA scored 50 points/half: 51 vs. Miss. State, 2/14/17 UGA scored 100 points/SEC game: 101 at Florida, 2/22/95 UGA scored 100 points/non-SEC game: 107 vs. Jacksonville State, 11/9/07

UGA scored 100 points/non-SEC game: 107 vs. Jacksonville State, 11/9/ UGA scored less than 20 points/half: 16 vs. High Point, 2nd, 11/25/15 UGA scored less than 50 points/game: 48 vs. Kentucky, 2nd, 2/9/16

FIELD GOAL SHOOTING

Made 10 field goals: 11 by J.J. Frazier vs. Alabama, 2/23/17
Attempted 20 field goals: 22 by J.J. Frazier vs. Kentucky, 2/18/17
UGA shot 60 percent/half: 60.7 (17x28), 2nd, vs. Morehouse, 11/30/16
UGA shot 70 percent/half: 73.9 (17x23), 2nd, vs. Mississippi State, 2/12/14
UGA shot 60 percent/both halves: 60.0 (15x25) and 66.7 (16x24) vs. Chattanooga, 12/2/14

UGA shot 60 percent/game: 63.3 (31x49) vs. Chattanooga, 12/2/14 UGA shot under 20 percent/half: 13.6 (3x22) 2nd vs. High Point, 11/25/15 UGA shot under 30 percent/half: 25.8 (8x31), 2nd vs. Florida, 2/7/17 UGA shot under 30 percent/game: 22.0 (11x50) vs. Kentucky, 2/9/16

3-POINTERS

Made 5 3-pointers: J.J. Frazier vs. Auburn, 3/1/17
Made 6 3-pointers: Kenny Gaines vs. Auburn, 2/24/16
Made 7 3-pointers: Kenny Gaines vs. Murray St., 11/20/15
Made 8 3-pointers: Levi Stukes vs. Fresno State, 3/14/07
Attempted 10 3-pointers: 10 by J.J. Frazier vs. Florida, 1/14/17
UGA made 10-14 3-pointers: 10 vs. Auburn, 3/1/17

UGA made 10-14 3-pointers: 10 vs. Auburn, 3/1/1/ UGA made 15 3-pointers: 17 vs. N.C. A&T, 12/28/08

UGA did not make a 3-pointer: vs. Ole Miss (0x6), 2/2/02 (484 games ago)

UGA attempted 30 3-pointers: 30 vs. Southern Miss, 1/15/12

UGA shot 60 percent 3FGs (min. 10 attempts): 60.0 (6x10) vs. Kentucky, 1/31/17

UGA shot 50 percent 3FGs (min. 10 attempts): see above

GEORGIA FREE THROWS

Made 10x10 or better: 12x12 by J.J. Frazier vs. Alabama, 3/5/16
Made at least 10 free throws: 10 by J.J. Frazier vs. LSU, 2/25/17
UGA shot 90 percent free throws (min. 10 atts): 93.8 (15-16) vs. vs. Auburn, 3/1/17
UGA shot 100 percent free throws (min. 10 atts.): 12x12 vs. Vanderbilt, 1/14/89
UGA shot under 50 percent free throws: .455 (5x11) vs. Miss. State, 2/11/12
UGA made fewer than five free throws: 1 (3 att.) vs. Kentucky, 1/24/12
UGA did not score from the FT line: vs. East Tennessee State (0x1), 11/23/12
UGA attempted 50 free throws: 50 (made 33) vs. South Carolina, 1/22/14
UGA attempted five or fewer free throws: vs. East Tennessee State (0x1), 11/23/12

REBOUNDS

Had 15 rebounds: Derek Ogbeide vs. Auburn, 3/1/17 Had 20 rebounds: Tim Bassett (25) vs. Miss. State, 1/29/73 Had 30 rebounds: Bob Lienhard (32) vs. Sewanee, 12/3/68

Two players had double-figure rebounds: Yante Maten (15) and Derek Ogbeide (13) vs.

Charleston Southern, 12/17/16

UGA had 50 rebounds: 57 vs. Mercer, 12/27/14

UGA had 60 rebounds: 68 vs. Long Island, 12/6/91, in Boulder, Colo.

SSISTS

Had 10 assists: 11 by J.J. Frazier vs. Baylor, 1/30/16 UGA had 30 assists: 32 vs. South Carolina State, 11/21/06 UGA had 5 or fewer assists: 4 vs. Alabama, 2/23/17

BLOCKED SHOTS

Blocked 5 shots: 5 by Yante Maten and 6 by Derek Ogbeide vs. UL Lafayette, 12/14/16 UGA blocked 10 shots: 11 vs. UL Lafayette, 12/14/16

STEALS

Had 5 steals: 5 by J.J. Frazier vs. Missouri, 1/7/17 UGA had 20 steals: 20 vs. USC Upstate, 11/14/08

DOUBLE FIGURES

Points & rebounds: Derek Ogbeide vs. Kentucky (10 pts., 15 rebs) vs. Auburn, 3/1/17 Points & rebounds/consecutive games: Yante Maten vs. Missouri (21 pts., 12 rebs.), 1/20/16, and Arkansas (17 pts., 12 rebs.), 1/23/16

Points & assists: J.J. Frazier (21 pts., 11 asts.) vs. Baylor, 1/30/16

Two players had double-doubles: Marcus Thornton (17 pts., 11 rebs.) & Kenny Gaines (13 pts., 10 rebs.) vs. Mercer, 12/27/14

GEORGIA TURNOVERS

UGA committed 20-24 turnovers: 20 vs. Missouri, 1/7/17 UGA committed 25 or more turnovers: 25 vs. George Washington, 1/4/13 UGA committed 5 or fewer turnovers: 4 vs. Miss. State, 2/11/12 UGA committed fewer than 10 turnovers: 10 vs. LSU, 2/25/17

MISCELLANEOUS

Led UGA in points, rebounds and assists: see below

Led UGA in points, rebounds, assists, and steals: J.J. Frazier (28 pts., 8 rebs., 4 asts & 3 stls) vs. Tennessee 1/13/16

Hit a last-second shot to win a game: Jeremy Price vs. St. Louis, 11/20/10

Played every minute: Sundiata Gaines vs. Tennessee, 2/16/08 Played 50 minutes: Charles Mann vs. Mercer, 12/27/14

Incurred a technical foul: Mark Fox vs. Tennessee, 16:17 of 2nd half, 2/11/17

OVERTIME

UGA won an overtime game at home: vs. Arkansas (76-73), 1/23/16 UGA won an overtime game on the road: vs. Alabama (66-65), 2/21/15 UGA lost an overtime game: vs. Kentucky (81-90), 1/31/17 UGA played two overtimes: vs. LSU (84-87), 1/10/15

UGA played three overtimes: vs. Mercer (86-77), 12/27/14 UGA played four overtimes: vs. Auburn (91-95), 3/1/79

RANKINGS

Was ranked in the AP poll: January 10, 2011 (24th)

UGA played the No. 1 team in the AP poll: vs. Kentucky, 3/3/15, Lost, 64-72

Defeated a team ranked in the Top 10 of the AP poll, at home: 1/8/11, 77-70 over No. 10 Kentucky

Defeated a team ranked in the Top 10 of the AP poll, on the road: 1/17/04, 65-57 over No. 5 Kentucky

Defeated a team ranked 11-25 in the AP poll, at home: 2/2/16, 69-56 over No. 25 South

Defeated a team ranked 11-25 in the AP poll, on the road: 1/8/14, 70-64 (OT) over No. 21 Missouri

ODDITIES

Won two games in one day: March 15, 2008...defeated Kentucky, 60-56 in overtime and Mississippi State 64-60

Had a game postponed by weather: March 14, 2008...SEC Tournament second round game vs. Kentucky postponed because of damage to Georgia Dome caused by a category F2 tornado.

THE LAST TIME AN OPPONENT...

SCORING

Player scored 30 points: 30 by Grant Williams, Tennessee, 2/11/17 Player scored 35 points: 37 by Malik Monk, Kentucky, 1/31/17

Player scored 40 points: 44 by Kevin Martin, Western Carolina, 11/21/03

Three players with 20 points: Kay Felder (23), Jalen Hayes (23) and Max Hooper (21) of Oakland. 12/1/15

Six players with double-figure points: Bryce Brown (15), Mustapha Heron (13), Danjel Purifoy (12), T.J. Dunans (10), TJ Lang (10) and Austin Wiley (10) of Auburn, 3/1/17

No players with double-figure points: Miss. State, 3/5/14 Scored 100 points: 104 by Florida, 1/25/11 (2OT game)

Scored 100 points in regulation game: 101 by Vanderbilt, 3/1/00 (VU won, 101-89) Non-SEC team to score 100 points: 107 by Texas, 1/23/94 (UT won, 107-96)

Scored 50 points in a half: 51 by Auburn, 2nd, 12/29/16 (UGA won, 96-84)

Scored less than 20 points in a half: 18 by Alabama, 1st, 2/23/17 (UGA won, 60-55)

Scored less than 10 points in a half: 9 by South Carolina, 1st, 2/12/11 (UGA won 60-56)

Scored less than 50 points in a game: 47 by Ole Miss 1/11/17

FIELD GOAL SHOOTING

Player made 10 field goals: 10 by Grant Williams, Tennessee, 2/11/17 Player attempted 20 field goals: 21 by Malik Monk, Kentucky, 1/31/17

Shot 60 percent/game: see next

Shot 70 percent/game: 74.4 (29x39) by Iowa St., 3/17/04

Shot 50 percent/both halves: 50.0 (15x30) and 56.0 (14x25) by Texas A&M, 1/13/16

Shot 60 percent/half: 62.1 (18x29), 2nd by Florida, 2/27/10 Shot 70 percent/half: 81.0 (17x21), 2nd by Iowa State, 3/17/04 Shot under 20 percent/half: 16.7 (5x30), 1st by Ole Miss 1/11/17

Shot under 30 percent/both halves: 26.3 (25.9 in 1st, 26.7 in 2nd) by Auburn, 2/6/16

3-POINTERS

Player made 6 3-pointers: see below

Player made 7 3-pointers: Malik Monk, Kentucky, 1/31/17 Player made 8 3-pointers: Jordan McRae, Tennessee, 3/2/13 Player attempted 10 3-pointers: 11 by Malik Monk, Kentucky, 1/31/17

Opponent made 10-14 3-pointers: 12 by Auburn, 3/1/17

Opponent made 15 3-pointers: 15 by Kentucky, 3/1/12

Opponent did not make a 3-pointer: Miss. State (0x15), 3/5/14 (106 games ago) Opponent attempted more than 30 3-pointers: 31 by Vanderbilt, 1/17/17

Opponent attempted 35 3-pointers: 36 by Missouri, 1/7/17

FREE THROWS

Player made 10-14 free throws: 10 by Grant Williams, Tennessee, 2/11/17
Player made 15 or more free throws: 15 by Stefan Moody, Ole Miss, 1/9/16
Player attempted 10-14 free throws: 11 by Malik Monk & 10 by De'Aaron Fox,
Kentucky, 2/18/17

Player attempted 15 or more free throws: 15 by Isaiah Briscoe Kentucky, 1/31/17
Player shot 100 percent free throws (min. 8 atts): Stefan Moody, Ole Miss, (10x10)
1/20/15

Team shot 100 percent free throws (min. 10 atts.): 26x26 by Colorado, 12/28/13 Shot under 50 percent free throws: .400 (2x5) by UNC Asheville, 11/14/16

REBOUNDING

Player had 15 rebounds: 18 by Bryce Washington, UL Lafayette, 12/14/16 Player had 16-20 rebounds: see above

Two players with double figure rebounds: Bryce Washington (18) and Frank Bartley IV (11), UL Lafayette, 12/14/16

Three players with double figure rebounds: Rasheed Brooks (10), Martavious Newby (10) and Sebastian Saiz (10), Ole Miss, 1/9/16

Opponent had 50 rebounds: 51 by Auburn, 2/18/09

DOUBLE-DOUBLES

Double-double, points & rebounds: Isaiah Briscoe (23 pts.; 11 rebs.), Kentucky 1/31/17

Double-double, points & assists: Anthony Collins (17 pts., 10 asts.), USF 11/30/12

Two players with double-doubles: Bryce Washington (11 pts., 18 rebs.) and Frank

Bartley IV (11 pts., 11 rebs.), UL Lafayette, 12/14/16

Triple-double: Nick Calathes, Florida (20 pts., 13 rebs., 10 asts.), 1/28/09

ASSISTS

Player had 10 assists: 10 by Anthony Collins, USF, 11/30/12 Player had 15 assists: 15 by Fred Jenkins, at Tennessee, 2/28/87

Opponent had 25 assists: 25 by Missouri, 1/2/10

Opponent had 30 assists: never

TURNOVERS

Opponent committed 25 turnovers: 25 by Texas A&M-Corpus Christi, 12/22/08

Opponent committed 30 turnovers: 30 by Valdosta State, 11/18/06 Opponent committed 6-10 turnovers: 10 by LSU, 2/25/17

Opponent committed 5 or fewer turnovers: 5 by Vanderbilt, 2/20/16

BLOCKS

Player blocked 5 shots: 5 by Jimmie Taylor, Alabama, 3/5/16 Player blocked 10 shots: 10 by Jarvis Varnado, Miss. State, 1/12/08

Opponent blocked 10 shots: 10 by Florida, 2/16/16

STEALS

Player had 5 steals: 6 by Sindarius Thornwell, South Carolina, 1/4/17

Opponent had 20 steals: 20 at Kentucky, 2/27/94

Georgia 60,

Clemson 74, Georgia 64 11/11/16 • Clemson, S.C. GEORGIA (0-1) Player FGs 3FGs Pt FTs Rb 0-0 2-4 0-0 0 2 1 17 35 19 0-1 Geno 1 2 1 0 0 1 12 3-4 1-1 Maten 7-15 4-5 Oabeide 0-3 1-3 2-4 3-4 0-0 0-0 0 4 3-10 0 0 28 33 16 7 8 3 5 0 1 2 1 Parker 3 5 0 5-13 2-6 Frazier 11 .Jackson 6 1-3 1-2 1-1 0-1 0-0 0-0 1 1 2 0-0 0 Crump 0 0 1 0-0 Diatta 0 0-0 Wilridge 0 11 0-0 2-5 0-0 0-0 Kessler 5 0 Edwards TEAM 0-2 3 26-61 5-15 7-11 40 20 64 14 14 5 5 200 Totals **CLEMSON** (1-0)FGs 3FGs Player FTs Rb **T** 0 **A** 2 3 1 **B** 2 0 1 2 3 5 Grantham 4-13 0-6 0 0 1 32 19 29 Blossomgame 5-10 Djitte 4-5 13 8 1 0-0 DeVoe 6-12 3-5 0-1 2 3-10 0-0 0 39 13 Holmes 1-4 3-4 10 Robertin 0-0 0 Reed 5-11 3-6 19 2 0 3 28 Ö 0 0 0 Spencer TEAM 0-0 0-1 0-0 0 0 27-62 7-22 13-16 34 18 74 10 8 5 4 200 Totals Score by Periods 1st 2nd Total **Deadball Rebounds** Georgia 30 34 64 Georgia 40 34 74 Clemson Clemson **CU** 30 16 UGA Points in the paint 40 Points off turnovers 2nd chance points Bench points 16 19 Officials: Groover, Cassell, Jones. Att: 9000.

	4				sheville 46 • Athens, Ga.						
LINIC			• A	the	ns,	G	a.				
UNC .	ASHE FGs	VILL 3FGs			Pf	Pt	Α	т	В	cı	MP
Teague Thomas Zilli Robertso Vannatta Wnuk Brown Baehre Miller Townser Smith Weeks Rackley TEAM	5-11 6-15 2-3 on 0-2 0-8 4-8 0-0 0-0 3-9	1-5 1-3 0-0 0-1 0-6 0-0 0-0 0-0 2-7 0-0 0-0 0-0	0-0 0-0 1-2 0-0 0-0 0-1 0-0 0-0 1-2 0-0 0-0 0-0	3 6 4 1 5 5 0 1 2 0 0 1 0	3 3 2 2 2 0 0 0 0 0 0	11 13 5 0 0 8 0 0 9 0 0	0 1 2 1 1 1 0 0 3 0 0 1 0	1 2 2 0 3 1 0 0 1 0 0 1	022200000000000000000000000000000000000	3 4 0 0 0 0 0 0 0 0 0 0 0	31 35 19 12 35 20 1 1 25 1 18
Totals	20-59	4-22	2-5	29	12	46	10	11	4	8	200
GEOF Player Parker Maten Ogbeide Frazier Jackson Harris Crump Diatta Wilridge Young Kessler Geno Edwards O'Neill TEAM	FGs 4-12 8-13 3-6 5-10 0-2 1-1 0-5 0-2 0-0 0-1 0-0 1-3 0-0	3FGs 1-4 1-3 0-0 3-5 0-2 1-1 0-4 0-0 0-0 0-0 0-1 0-0 0-0	FTs 0-0 2-2 0-0 5-5 2-2 0-0 0-0 0-0 0-0 0-0 1-2 0-0 0-0	Rb 7 9 5 5 2 0 0 0 2 1 2 5 2 0 5 5	Pf 2 3 1 1 1 0 0 0 0 0 1 0 2 0	Pt 9 19 6 18 2 3 0 0 0 0 3 0 0	A 4 2 1 6 1 0 0 0 3 0 0 0 0	T 3 6 2 3 1 0 0 0 0 0 0 0 0 0 0 0 0 0 0 0 0 0 0	B 0 3 2 0 0 0 0 0 0 0 0 0 0 0 0 0 0 0 0 0	0 1 0 1 0 0 0 0 0 0 0 1 1 0	28 34 17 33 23 3 6 4 11 1 8 14 18 0+
Totals	22-55	6-20	10-11 2nd Tot	45	11	60 		17	5		200
Score by UNC Ash Georgia			Iball I Ashe gia			IS	ı	otal 2 0			
Points in Points of 2nd chan Bench po	f turnove ice points pints	ers S			D				445		

Officials: Tony Henderson, Garrick Shannon, Jason Baker. Att: 6415.

Georgia 81, **George Washington 73** 11/21/16 • Kansas City, Mo. **GEORGE WASHINGTON (3-1)**


Player	FGs	3FGs	FTs	Rb	Pf	Pt	Α	Т	В	S	MΡ	
Watanabe	5-11	1-5	3-6	3	4	14	3	1	0	0	36	
Cavanaug	h7-17	4-8	3-4	6	3	21	2	3	1	0	36	
Smith	2-4	0-0	0-0	2	4	4	0	2	0	0	10	
Hart	6-10	5-6	0-0	0	5	17	2	1	0	0	29	
Sina	1-7	0-4	0-0	5	0	2	5	1	0	2	36	
Bolden	0-0	0-0	0-0	0	0	0	0	0	0	0	4	
Steeves	2-5	0-1	4-6	2	1	8	0	2	0	0	15	
Toro	1-2	0-0	5-8	8	3	7	0	0	0	0	26	
Roland	0-0	0-0	0-0	0	1	0	0	0	0	1	4	
Marfo	0-0	0-0	0-0	1	1	0	0	0	0	0	4	
TEAM				3				1				
Totals	24-56	10-24	15-24	30	22	73	12	11	1	3	200	
GEORGIA (3.1)												

GEORGIA (3-1)												
Player	FGs	3FGs	FTs	Rb	Pf	Pt	Α	Т	В	S	MP	
Parker	2-7	1-2	4-5	11	3	9	5	1	0	0	24	
Maten	7-13	0-2	4-6	6	5	18	1	0	0	1	31	
Ogbeide	5-9	0-0	1-2	8	1	11	2	0	1	1	23	
Frazier	5-13	2-6	6-7	5	1	18	3	2	0	2	35	
Jackson	2-5	2-3	0-0	1	1	6	1	1	0	0	20	
Harris	2-2	1-1	0-0	0	0	5	2	1	0	2	17	
Crump	0-1	0-1	0-0	0	0	0	1	0	0	0	4	
Diatta	2-4	0-0	2-3	5	0	6	1	1	0	0	20	
Kessler	0-1	0-1	0-0	1	4	0	0	0	0	0	10	
Edwards	3-3	0-0	2-3	2	4	8	0	0	0	0	16	
TEAM				0				1				
Totals	28-58	6-16	19-26	39	19	81	16	7	1	6	200	

iotuis	20 30	0 10	10-2	.0 00	10	٠.	 •	•	0 200
Score by G. Washi Georgia		1st 36 35	2nd T 37 46	73 81		dball I /ashir rgia		ls	Total 5 4
Ü		(w i	IGΔ		•			

Points in the paint Points off turnovers 18 40 2nd chance points 13 16 19 Bench points

Officials: Bert Smith, Mike Roberts, Tim Gattis. Att: 3527.



Derek Ogbeide matched his career high with 11 points against George Washington.

Georgia 84, Furman 78

11/17/16 • Athens, Ga.											
FURM	IAN (1-2)									
Player	FGs `	3FĠs	FTs	Rb	Pf	Pt	Α	Т	В	SMP	
Sibley	4-12	2-4	4-9	5	3	14	3	3	0	0 34	
Beans	3-6	2-4	0-0	3	5	8	0	1	0	1 23	
Acox	7-10	0-0	3-3	4	4	17	1	1	0	1 30	
Fowler	6-13	1-5	3-4	2	1	16	5	1	0	0 35	
Davis	2-5	1-2	2-2	2	4	7	3	1	0	0 25	
Williams	1-2	0-0	0-0	0	1	2	1	1	0	0 7	
Brown	3-5 1-1	3-5 1-1	2-2 0-0	2	2	11 3	1	2	0	1 21 0 15	
Lyons Rafferty	0-0	0-0	0-0	1	4	0	0	2	0	1 10	
TEAM	0-0	0-0	0-0	4	4	U	U	2	U	1 10	
Totals	27-54	10-21	14-20	23	24	78	14	12	0	4 200	
GEOR	GIA (2-1)									
Player	FGs	3FGs	FTs	Rb	Pf	Pt	Α	Т	В	SMP	
Parker	3-8	0-2	2-2	5	3	8	4	0	0	0 28	
Maten	9-13	1-2	8-12	7	2	27	1	4	1	0 35	
Ogbeide	2-4	0-0	1-2	4	3	5	1	0	0	0 15	
Frazier	7-13	4-9	10-11	2	3	28	1	1	0	1 34	
Jackson	0-3	0-3	0-0	1	2	0	1	1	0	0 15	
Harris	2-3	0-1	0-0	2	1	4	2	1	0	1 15	
Crump Diatta	1-1 1-3	0-0 0-1	0-0 0-0	2	1	2	0	1	0	1 5 0 13	
Wilridge	0-0	0-1	0-0	0	Ó	0	0	0	0	0 15	
Young	0-0	0-0	0-0	Ö	Õ	Õ	ő	Ö	Ö	0 0+	
Kessler	0-0	0-0	0-0	ŏ	ĭ	ŏ	ŏ	Õ	ŏ	0 2	
Geno	0-0	0-0	0-0	Ō	2	Ō	Ō	Ō	1	0 5	
Edwards	3-5	0-0	2-2	7	1	8	0	2	0	0 28	
O'Neill	0-0	0-0	0-0	0	0	0	0	0	0	0 0+	
TEAM				2							
Totals	28-53	5-18	23-29	32	19	84	10	10	2	3 200	
Score by	Periods		nd Tot			dball l	Rebo	unc	ds	Total	
Furman		31		78	Furn					2 7	
Georgia		36		84	Geo	rgia				,	
		F	U UG	Α							

28 11 Points off turnovers 9 2nd chance points

Bench points 16 16

Officials: Darron George, Todd Austin, Rob Rorke. Att: 5,923

24

Points in the paint

No. 5/6 Kansas 65, Georgia 54 11/22/16 • Kansas City, Mo.

GEORGIA (3-2) FGs FTs Rb Player Parker Maten 2-9 11-23 0-3 1-1 5 30 0 26 36 1-2 7-11 4 13 0 Ogbeide 3 3 1 Frazier 1-10 2-5 0-6 2-4 0-0 1-2 0 0 33 24 Jackson 14 3 17 Harris 2 0 1 3 0 0 Crump 0-1 0-2 0-0 0 0 0 Diatta 0-0 Wilridge 0-0 0 0 0 0 0-0 0 Kessler 0-0 0-0 0 0 0 0 4 Geno 0-0 Ŏ Edwards 0-3 0-1 3-4 3 0 0 24 TFAM 19-60 3-18 13-23 15 Totals **KANSAS (4-1)** FGs Plaver 3FGs **FTs** Rb SMP 35 10 10 Jackson 3-6 1-1 3 3 0 0 0 11 15 3 3 0 3 1 5 2 1 Bragg 1-3 0-0 Ö 0-0 0-0 0-0 Lucas 3-9 2-4 36 37 24 Graham 5-15 7-13 0 4 3 0 3-3 19 Mason 0-2 3-3 2 2 5 2 9 3 2 Ö Vick 23 20 5 Mykhailiuk 1-7 Coleby 1-2 1-6 0 0 1 0-0 0-0 4 ō Ö Ö Azubuike 0-0 0-0 0-0 0 TEAM 24-62 6-21 11-15 40 23 65 12 14 6 8 200 Totals 1st 2nd Total 25 29 54 **Deadball Rebounds** Score by Periods Total Georgia Georgia 30 65 Kansas **KU** 32 Points in the paint 24

Officials: Paul Janssen, Kipp Kissinger, Pat Adams. Att: 12147.

15

Points off turnovers

22 15 14

A 3 0

B SMP

Marquette 89,

Georgia 79

12/4/16 • Athens, Ga.

MARQUETTE (6-2)

3FGs FTs

1-2 4-7

FGs 5-15 7-10

Player

Georgia 77, Gardner-Webb 59 11/25/16 • Athens, Ga. GARDER-WEBB (2-4) Player FGs 3FGs FTs Rb **B SMP** Robateau 0 1 5 1 2 0 0 1 0 21 26 16 27 24 3 6 2-10 1-2 1-6 Nelson 0-1 0-0 0-0 1-2 Niangane O'Reilly 0-4 1-4 0-0 0 0 0-0 4-15 0-0 2-2 0-0 Rideau 5 Jenkins. 0-0 0-1 0-0 0-0 0-2 0-0 5-7 0-2 4-4 5-8 0 1 2 Jaminson 0 0 16 24 Turner 15 Ō Efiananvi 0-1 0-1 3-5 1 0 2 Miller 0-0 0-0 0 17 0 0 1 Zeck 0-0 0-1 Ō 0 Laster TEAM 21-30 39 26 59 18-56 2-14 6 19 2 4 200 **Totals** GEORGIA (4-2) **FGs** 3-7 **B** 0 3 Player 3FGs Rb **T** 0 1 0-1 0-0 1-1 2-5 23 24 Parker 3 1 0 7-10 16 Maten 2-8 3-6 1-1 0-0 1-3 1-1 15 28 19 Ogbeide 3-4 2-2 Ō Frazier 10 Ö Jackson 2-3 0-4 3-4 1-2 0-3 1-1 0-1 2-4 3-4 2-2 12 11 16 Harris 2 0 1 3 0 1 Crump Ö Diatta 1-2 0-0 1-2 Wilridge 0-0 0-1 0 Young 0-0 0 2-2 Ö 12 Kessler 0-0 4-4 0 2 1 0-0 2 8 17 Geno 3-6 2 Edwards 0-0 10 0 O'Neill 0-1 0-0 0-0 0 0 TEAM TOTALS 4-13 21-28 38 23 77 16 14 4 11 200 26-55 Score by Periods 1st 2nd Total Deadball Rebounds 22 37 59 77 Gardner-Webb Gardner-Webb Georgia 40 Georgia GWU UGA Points in the paint 30 12 38 28 Points off turnovers 2nd chance points 12 12

	MORE	HOU		Mc /30/	re		use	72		a.		
	Player	FGs	3FGs		Rb	Pf	Pt	Α	т	В	sı	ИP
	Maduegbuna		1-4	1-2	7	1	4	0	3	1	0	31
	Whitfield	2-6	0-1	0-0	4	5	4	0	0	0	0	15
	Alston	2-6	0-0	0-4	9	4	4	1	3	0	1	25
	Little	4-7	0-1	4-5	2	1	12	0	2	0	2	30
	Walker	9-19	2-5	4-4	6	3	24	3	3	0	1	32
	Holmes	0-1	0-0	0-0	0	0	0	0	0	0	0	1
	Olmert	3-5	0-0	2-2	0	2	8	0	2	0	1	15
	Walker	0-0	0-0 0-0	0-0 0-0	0	1	0	0	0	0	1	2
	Bryant Taylor	0-0 0-2	0-0 0-1	0-0	1	2	0	1	0	0	0	18
	Wallace	4-10	2-7	3-4	3	1	13	1	2	0	0	25
	Jacobs	1-2	1-1	0-0	0	Ó	3	ó	1	0	0	5
	TEAM	1 2		0 0	4	٠	0	U	'	٠	٠	3
	Totals	26-63	6-20	14-21	36	20	72	6	16	1	6	200
	GEOR	GIA (
	Player	FGs	3FGs	FTs	Rb	Pf	Pt	Α	Т	В		ИP
	Diatta	1-3	0-1	0-2	3	0	2	0	1	1	1	16
	Maten	5-12	0-0	4-5	4	3	14	3	2	0	0	22
	Ogbeide	1-2	0-0	4-4	8 4	4	6 6	0	0	2	0	12
	Frazier Jackson	3-12 2-4	0-5 2-4	0-0 0-0	0	3 1	6	5 4	1	1	2	24 21
	Harris	2-4 4-5	2-4	1-2	0	0	11	4	2	0	1	16
	Crump	4-4	2-2	6-6	2	1	16	1	3	0	Ó	13
	Wilridge	3-4	1-2	0-1	0	ò	7	i	1	Õ	1	17
	Young	0-0	0-0	0-0	Õ	Õ	Ó	Ö	Ö	Õ	Ö	2
	Kessler	0-1	0-1	0-0	1	2	Ō	Ō	Ō	0	Ō	13
	Geno	5-6	4-5	1-1	3	2	15	0	1	0	0	22
	Edwards	1-2	0-0	1-4	8	0	3	3	1	0	0	20
	O'Neill	0-0	0-0	0-0	1	0	0	0	1	0	0	2
	TEAM Totals	29-55	11-22	17-25	1 35	16	86	21	15	5	5	200
										•	-	
ı	Score by I			2nd Tot			ibali I		unc	ls	Т	otal
ļ	Morehous	se	30		72		ehous	se				4
2	Georgia		36		86	Geor	gia					3
	Points in the Points off 2nd change Bench points	turnove e points	t ers	15 10	3A 26 20 5 52							

Officials: Darron George, Todd Austin, Rob Rorke. Att: 5,923

Johnson Hauser Fischer Cheatham Howard Wilson Heldt Carter Reinhardt Rowsey TEAM Totals	5-9 2-3 2-3 1-2	1-2 4-7 0-0 0 3-6 1-2 0-0 0-0 2-7 2-4	5-6 1-1 2-3 1-0 2-2 0-0 0-1 0-0 4-4 0-0	10 6 6 3 2 0 7 0 2 2 4 42	1 4 3 4 2 0 2 1 0 1	16 19 8 2 15 5 4 2 12 6	3 0 1 3 1 2 0 2 2 1	1 0 1 2 1 1 0 2 1 0 1 1	1 0 1 0 0 0 0 0 0 0	5 1 0 1 1 0 0 0 1 0	30 30 22 25 20 9 16 9 22 17	
GEOR	GIA (5-3)										
Player Parker Maten Ogbeide Frazier Jackson Harris Diatta Wilridge Kessler Geno Edwards TEAM	FGs 0-5 10-13 3-3 7-15 2-8 0-0 0-0 2-5 0-0 1-5 4-5	3FGs 0-2 0-1 0-0 4-6 2-7 0-0 0-0 1-3 0-0 0-2 0-0	9-10 0-10 0-10 0-10 0-10 0-10 0-10 0-10	Rb 7 6 1 5 3 0 0 1 0 2 3 3 3	Pf 1 2 1 1 1 1 0 1 1 3 4	Pt 0 24 7 22 8 0 0 5 0 2 11	A 3 2 1 7 3 0 0 3 1 1	T 2 4 1 1 2 2 0 0 0 0 0 0 0 0 0 0 0 0 0 0 0 0	B 0 4 1 0 0 0 2 0 0 7	0 1 0 3 3 0 0 1 0 0	MP 22 35 11 37 25 2 2 2 23 2 21 20	
Totals	29-59	7-21	14-20	31	16	79	21		•	-	200	
Score by Marquette Georgia Points in t	e he paint	46 43 N	36 IU UG 34	39 79 3A 36		iball quette rgia		ounc	ds	T	otal 1 1	
Points off and change Bench points		12 29	15 6 18	N - 421		7000						
Officials: P	Officials: Pat Adams, John Higgins, Ray Natili. Att: 7620.											

Points off turnovers 2nd chance points

Bench points

Bench points

Georgia 73, **UL Lafayette 60** 12/14/16 • Athens, Ga.

30 35

Officials: Brian Shey, A.J. Desai, Nathan Bemis. Att: 7069.

12/14/10 Athens, Ga.											
UL LA	FAYI	ETTE	(8-3))							
Player	FGs	3FGs	FTs	Rb	Pf	Pt	Α	Т	В	SI	VIΡ
Brown	0-1	0-0	0-0	2	0	0	0	1	0	1	10
Miller	5-14	4-7	3-3	4	4	17	0	1	0	0	21
Washingto	n 4-10	0-1	3-6	18	2	11	2	3	0	1	34
Bartley	3-13	2-5	3-4	11	2	11	2	5	0	2	37
Wright	2-11	0-4	0-0	0	3	4	4	0	0	1	37
Davis	0-4	0-1	5-6	2	2	5	0	0	0	2	14
Hardy	2-4	2-4	0-0	0	1	6	1	1	0	0	16
Stove	3-9	0-1	0-0	1	4	6	1	2	0	0	27
Stalcup	0-0	0-0	0-0	0	0	0	0	0	0	0	3
Plaisance	0-0	0-0	0-0	0	0	0	0	0	0	0	1
TEAM				3				1			
Totals	19-66	8-23	14-19	41	18	60	10	14	0	7	200
GEOR	GIA (6-3)									
Player	FGs	3FGs	FTs	Rb	Pf	Pt	Α	Т	В		ИP
Parker	7-15	0-0	0-0	3	1	14	1	3	0	1	33
Maten	6-12	2-2	4-4	15	2	18	0	0	5	0	34
Ogbeide	3-6	0-0	3-4	13		9	1	2	6	0	27
Harris	0-2	0-0	4-4	2	0	4	1		0	1	8
Frazier	6-18	1-7	2-3	3	3	15	6	5	0	1	33
Jackson	1-2	0-0	0-0	0	1	2	0	0	0	1	8
Diatta	2-3	1-1	0-0	1	1	5	0	0	0	1	13
Wilridge	0-2	0-2	0-0	2	1	0	0	0	0	0	8
Kessler	0-1	0-0	0-0	0	1	0	0	0	0	0	7
Geno	2-4	0-2	0-0	2	2	4	1	0	0	0	18
Edwards	1-3	0-0	0-0	3	3	2	0	1	0	1	11
TEAM										_	
TOTALS	28-68	4-14	13-15	47	17	73		13		-	200
Score by F			2nd Tot			lball		unc	ls	Т	otal
UL Lafaye	tte	29		60		afaye	tte				5
Georgia		38	35	73	Geor	gia					1
		U									
Points in the	ne paint		18	30							

15 18 13

16 15 17

Officials: Mike Nance, Doug Sirmons, Ron Groover. Att: 5125.

Juwan Parker scored a season-high 14 points in a career-high 33 minutes of playing time against UL Lafayette.

Georgia 84, **Charleston Southern 64** 12/17/16 • Athens, Ga. **CHARLESTON SOUTHERN (4-6)**

Player Mitchell Martin Howard Keeling Potter Robinson Wallace Maxwell Jones Mmonu Thomas TEAM	FGs 6-9 1-2 0-4 6-11 4-10 2-8 1-4 4-5 0-0 0-0 0-4	3FGs 1-2 1-1 0-0 1-1 0-2 2-8 0-2 1-2 0-0 0-0 0-3	FTs 2-6 0-0 0-0 6-6 1-2 0-0 0-0 0-0 0-0 1-2	Rb 2 3 0 6 1 1 0 3 3 1 3	Pf 1 3 4 1 0 1 1 3 3 4 3	Pt 15 3 0 19 9 6 2 9 0 1	A T 0 0 0 1 0 0 1 0 0 1 1 1 1 1 1 1 1 1 1	0 0 0 0 0 0 2 2 3 1 0 0 0 1 0 0 0 0 0 0 0 0 0 0 0 0 0 0	S MP 0 26 1 19 0 15 1 28 0 30 0 17 1 9 1 21 1 14 0 9 0 12
Totals	24-57	6-21	10-16	23	24	64	6 10) 4	5 200
GEOR									
Player Parker Maten Ogbeide Harris Frazier Jackson Crump Diatta Wilridge Young Kessler Geno Edwards O'Neill TEAM	FGs 1-4 11-13 4-6 2-4 4-12 2-3 1-4 1-1 0-0 0-2 0-0 1-1 1-2 0-0	3FGs 0-0 2-3 0-0 1-2 2-9 1-1 0-1 1-1 0-0 0-1 0-0 0-0	FTs 4-4 6-10 1-3 0-0 4-4 0-0 0-0 2-4 0-0 0-0 2-2 1-2 0-0	Rb 965131131020612	Pf 2 0 1 0 2 2 0 1 0 0 1 2 1 2	Pt 6 30 9 5 14 5 2 3 2 0 0 5 3 0	A T 2 1 1 2 3 1 5 1 0 0 1 1 3 1 1 0 0 0 4 1 1 4 0 0	1 1 0 0 0 0 1 0 0 0 0 0 0 0 0 0 0 0 0 0	S MP 0 21 0 22 0 17 1 17 1 24 0 15 0 10 0 13 1 15 0 2 1 14 0 15 0 13 0 2
TOTALS	28-52	8-19	20-29	41	14	84	22 14		4 200
Score by P Charlestor Georgia		1st 2 30 46 CS	38	64 84		lesto	Rebour n So.	nds	Total 4 4

20 28 21

16

8 18

Officials: Tony Greene, Tony Henderson, Terry Moore. Att: 6882.

Points in the paint

2nd chance points Bench points

Points off turnovers

Georgia 60, Ga. Tech 43 12/20/16 • Athens, Ga.

GEORGIA (8-3) Player FGs 3FGs B SMP Rb 0-1 0-1 0-0 Parker 1 2 0 0 0 6 16 1 Maten 5-12 6-8 Oabeide 5-6 1-2 11 2 26 2-4 1-6 0-0 0 29 31 12 0-0 2 3 4 1 Harris 5-13 1-2 4-4 0-0 15 Frazier 0 Jackson 0-3 0-3 0-1 0-3 0 0-0 3 Crump ñ ñ Ō Diatta 0-0 0 0-1 0-1 Wilridge 0-0 0 0 9 0-0 0-0 0 3 2 0 0 0 0+ Young Kessler 0-1 0-0 0-0 0 ŏ Ö 0-1 0-0 2-3 3 0 Geno 0-0 3 0 0 0 Edwards 0-2 0-0 0 0 16 TFΔM 23-62 3-18 11-14 40 14 60 13 13 2 7 200 **Totals GA. TECH (6-4)** Rb Player Heyward **FGs** 3FGs Pf Pt В SMP **T** 0 4 2 4 0-0 26 30 0-9 0-4 0-0 3 0 3 Stephens 2-2 2-2 2 36 31 Lammers 4-10 0-0 3 0 Okogie 0-1 0-0 0-0 0 0 0

22 Moore 3-6 3 0 2 0 0 0-2 21 16 Jackson 2-5 1-2 0 0 0-1 0-0 Ō Heath Matthews 2-3 0-1 0-0 0 Λ 0 0 12 0 McCormick 0-0 0-0 0-0 0 0 0 Gueye 0-1 Õ Ō 1-10 6-10 43 18-52 16 8 16 4 Totals 31 **Deadball Rebounds** 1st 2nd Total Score by Periods Total

UGA GT Points in the paint 30 Points off turnovers 14 2nd chance points 15 Bench points

Officials: Tony Green, Ron Groover, Doug Sirmons. Att: 8600.

33 60

18 25 43



Georgia's 17-point victory at Ga. Tech was the Dogs' second-largest road margin ever over GT, second only to a 69-13 win in 1909.

Oakland 86, Georgia 79

12/23/16 • Rochester, Mich. **GEORGIA** (8-4)

3FGs FTs Rb **Plaver** FGs 0-1 15 6 13 0 2 3 Parker 27 21 30 0 0 1 5 4 2 3 3 0 Maten 0-1 5 12 Oabeide 6-8 0-0 1-2 9 22 10 27 33 12 2-3 3-9 2-4 0 Harris Frazier 7-18 0-0 Ō 4-6 .Jackson 0-0 0-0 0 0 0 0 1 0 0 0 Crump 4 Diatta 0-1 ŏ Ö 0-0 0-0 0 Ō 0 Wilridge 0-0 10 10 19 Kessler 0 0 4 0 0 0 0 0 1 Geno Edwards 0-0 0-0 0-0 ŏ Ō 0-0 3 2-4 0-0 79 28-62 7-20 16-18 23 16 19 5 6 200 **Totals** 35 (10-3)

OAKLAND FGs 3FGs Rb В SMP Player Dorsey-Walker 3-11 Brock 3-3 12 6 5 0 2 0 32 25 15 3-5 3-4 3 5 3 1 0-0 Hayes 0-0 5 0 2 3 3 0 2 1 0 35 13 9 Walker 9-14 4-6 8-9 30 5 2 2 2 2 Clark 0-1 Daniels 3-5 2-3 0-0 0 0 23 10 3 Neelv 1-1 6-6 0 Brechting 0-0 0-0 0 Hill-Mais 3-10 0-0 3-4 2 9 Λ Λ 27 Palombizio 1-4 0-0 0 0 0 0 0 11 0-1 TEAM **Totals** 26-59 10-17 24-28 34 19 86 18 13 2 10 200

Score by Periods 1st 2nd Total **Deadball Rebounds** Total Georgia Georgia 45 79 48 86 38 Oakland Oakland ΟU UGA

Points in the paint 18 17 Points off turnovers 16 2nd chance points 12 Bench points 28

Officials: Karl Hess, Antinio Petty, Terry Wymer. Att: 4,063.

2nd chance points

Georgia

Ga. Tech

Georgia 96, Auburn 84 12/29/16 • Auburn, Ala.

Georgia

Ga. Tech

GEORGIA (9-4, 1-0) 3FGs В Player **FGs** SMP 0-1 2-4 Parker 10 31 0 0 30 27 1 2 2 1 10-19 9-9 Maten 4-5 0-0 0 Ogbeide 2 0 0 Harris 3-4 2-3 0-2 4-7 4 12 27 3 2 0 5 24 35 9-16 9-10 Frazier Jackson 0-4 0-3 0-0 2 0 0 0 0 12 Crump 0-0 0-1 0-0 0-0 0 0 0 0 0 0+ 3 7 Wilridge 0-1 0-0 Ŏ Ö 1-1 0-0 0-2 0 0 0 Kessler 2 5 3 0 0 3 Geno 0-0 0 0 2-2 Ö Edwards TEAM 31-60 5-16 29-38 38 23 96 14 12 2 8 200 Totals

AUBURN (10-3) 0-1) Pt **A** 3 1 Т В Player **FGs** 3FGs FTs Rh SMP 0 1 1 5-6 0 Purifoy 3-8 6 2 13 29 4-6 0 2 0 19 Wiley 0-4 Harper 4-8 2-4 10 6 0 27 4-7 1-2 7-13 3 3 0 24 19 Heron 2-4 3-5 2-4 0-0 0 0 Lang 0-0 0 11 Spencer 0 0-2 0-2 0-0 Õ Ö 0 3 0 0 Ö Brown Dunans 3-7 0-0 4 27 Smith 0-0 0-0 2-2 0 0 0 McLemore 0-2 0-0 1-4 16 Johnson 3-7 2 8 0 2 0 TFAM

29-62 9-26 17-27 33 24 84 17 13 4 **Totals** Score by Periods 1st 2nd Total **Deadball Rebounds** Total Georgia 53 Georgia Auburn 51 33 86 Auburn 4 **AU** 34 19 UGA Points in the paint 42 14 Points off turnovers

23 Officials: Doug Sirmons, Michael Stephens, James Breeding. Att: 9121.

12

S. Carolina 67. Georgia 61 1/4/17 • Athens, Ga. S. CAROLINA (11-3, 1-0)

Player FGs Thornwell 8-17 B SMP FGs 3FGs 2-4 1-2 3 4 19 13 6 0 35 26 0-0 Silva 6-7 0-0 0 Kotsar 0 0 Notice 1-7 0-3 2-5 0-2 4-4 0 29 33 9-17 Dozier Gravett 1-2 0 13 Felder 0-40 - 30-0 0 0 0 12 2 5 0-0 0-0 0-0 Blanton 0-0 0-0 0-0 0 0 0 0 Gueye McKie 1-4 1-1 0-0 0 0 0-0 Keita TEAM 26-61 5-17 10-17 23 67 11 8 8 7 200 Totals 34

GEORGIA (9-5, Plaver FGs 3FGs FTs Rh Т B SMP 0-0 Parker 5-8 2-2 12 0 1 2 0 Maten Ō 31 0-0 Oabeide 2-3 0-0 4 0 ō 0-1 0 24 Harris 1-2 1-6 0 2 34 Frazier 0-0 8 Jackson 0-3 1-2 1-3 0-0 0 0 16 Diatta Kessler 0-1 0-0 0-0 Õ 0 0 0 Ō Geno 0-1 0-1 0-0 0 0 0 Ö Ŏ Ŏ Ö Edwards 0-0 2-2 19 1-2 TEAM 17-47 4-13 23-30 40 17 61 10 16 3 2 200 Totals

1st 2nd Total 36 31 67 **Deadball Rebounds** Score by Periods Total S. Carolina S. Carolina 27 Georgia 34 Georgia UGA Points in the paint 38 18 Points off turnovers

Officials: Pat Adams, John Higgins, Anthony Jordan. Att: 8856.

13

2nd chance points

Georgia 71, Missouri 66 1/7/17 • Athens, Ga.

В SMP

GEORGIA (3-2) 3FGs Player FGs Rb 1-8 0-1 Barnett 7-17 15 2 4 1 0 36 27 0-0 Purvear Woods 0 2 Walton 3-5 2-10 0-1 0-7 7-9 1-1 3 13 5 6 1 0 28 21 Ö Geist **Phillips** 5-12 4 20 2 31 Hughes Nikko 1-8 0-5 0-0 0 0 0 0 11 0-0 0-0 Ö 0 6 VanLee 0-2 0-0 3 0 0 0 11 TFAM 66 11 13 2 10 200

10-16 35 28 Totals 25-72 6-36 **GEORGIA** (10-5, 2-1) Player **FTs** 5-7 **FGs** 3FGs Rb Parker 0-1 2 4-9 0-2 9-14 9

4 5 1 0 1 34 Maten 17 24 Oabeide 1-3 0-0 1-2 3 4 0 11 2-3 4-5 2 2 Harris 0-2 16 3 0 0 Frazier 6-12 5 36 12 1-2 Õ ō 0-0 0 Jackson 1-3 27 0-1 0 Ō Crump 0 5 0 12 0 Diatta 3-4 1-2 5-6 1-2 0-0 1-1 0 0 0 Ö Kessler Geno 0-1 0-0 10 **Fdwards** 0-0 0-2 4 TEAM

21-46 2-13 27-40 19 71 11 20 4 7 200 Totals 1st 2nd Total **Deadball Rebounds** Score by Periods Total 40 51 66 71 Missouri 26 20 Missouri Georgia Georgia

MU UGA Points in the paint Points off turnovers 24 24 22 16 2nd chance points 16 22 20 Bench points

Officials: Karl Hess, Chuck Jones, Jason Baker. Att: 8635.

Georgia 69, Ole Miss 47 1/11/17 • Oxford, Miss.

SMP

1

26 31

21

18

8

GEORGIA (11-5, 3-1) 3FGs В FTs Rb Plaver FGs 3 2 1 0-1 1-1 0-0 Parker 4-10 0 2 0 2 12 15 Maten 5-10 4-6 Oabeide 2-3 2-2 6 1-4 3-7 0-5 2-2 4-4 2-2 2 Harris 4 2 1 5-12 17

3 2 0 3 2 32 20 Frazier 0-6 Jackson 0-0 0-0 0-0 0 0-1 0-0 0 Crump 0 2 0 Diatta 2-2 0-0 n 16 ō ò 0 Wilridge 0-0 0 0 0-0 0 Kessler 0-0 2 0 11 Geno 0-0 0-1 Ö 0 0 2-2 Edwards 1-3 0-0 1

5-18 22-25 44 24 69 12 14 7 7 200 Totals 21-52

OLE MISS (10-6, 1-3)Player **FGs** 3FGs FTs **T** 1 0 2-5 1-5 Hymon 0-0 3 0 0 1 23 30 1-1 Furmanavicius 2-5 3-9 1-6 34 13 24 Saiz 1 3 0-2 0-2 1-1 Ō Burnett 0 4 0 0 4-5 12 4-9 Davis 2-2 0-0 F.-Dorsey 1 2 2 Neal 0-6 0 Õ n

9 20 16 0-5 1-5 3-8 Ö Ö 2-6 Tvree Brooks 00 0 0 0 Below 0-0 0-0 0-0 0 0 0 0 0 0-0 Ö Ö 0-0 0-0 0 Morris TEAM 17-32 34 20 47 14-51 2-19 4 13 3 4 200 Totals

1st 2nd Total **Deadball Rebounds** Score by Periods Georgia Georgia Ole Miss 30 39 69 29 47 Ole MIss 18 OM UGA Points in the paint Points off turnovers 15 6 2nd chance points

Officials: Greene, Shey, Cassell. Att: 7029.

12 13



Jordan Harris had two blocks and scored five of his seven points in a span of just 3:37 at Ole Miss.

No. 23/23 Florida 80, Georgia 76 1/14/17 • Gainesville, Fla. • OT **GEORGIA (11-6, 3-2)**

Plaver FGs 3FGs FTs Rb 6-13 1-4 0 Parker 2 6 2 2 2 0 3 5 3 5 4 Maten 5-6 2-5 0-0 15 19 Oabeide 0-0 2-2 10 6 0 28 Harris 3-10 0-2 0 36 41 0 4 0 2-3 3-10 0-0 Frazier 10-22 25 Ō Jackson II 0 9 0-0 3 7 17 Diatta 0-0 1-2 0-2 3 0 0 3 0 0 0 1 2-2 0-0 Wilridge 0-0 Ö Ö 0-0 0-0 0 0 Ō Kessler 6 3 19 Geno 0-0 1 3 0 0 0 0 Edwards 0-0 0-0 0-0 TEAM 5

4-16 16-21 41 27 76 15 18 0 Totals 28-58 FLORIDA (14-3. 5-0)

FGs 3FGs Player FTs Rb T 2 1 0 2 2 0 **A** 2 0 0 Robinson 1-5 1-3 2-2 5 0 0 Leon 0-2 0-0 13 12 Hayes 0-0 Allen 0-3 3-3 0 33 33 3 16 Hill 2-8 0-27-10 11 0 Hester 0-0 0 2 5 Chiozza 1-3 0-1 0-0 0 3 0 2 Eabunu 0-0 3-7 11 7 2 30 34 Barry 5-8 27 2 28 Stone 5-6 3-4 4-5 2 17 3 0-0 0 0 0-1 0-0 0 0 Rimmer TEAM **Totals** 22-55 9-23 27-35 32 22 80 13 13 3 9 225

Score by Periods 1st 2nd OT Total Deadball Rebounds Total Georgia 9 33 32 34 76 Georgia 35 13 80 Florida Florida

UGA UF Points in the paint 36 24 22 Points off turnovers 2nd chance points 10 51

Officials: Tony Henderson, Ron Grover, Vladimir Voyard-Tadal. Att: 10376.

Score by Periods

Bench points

Georgia 76, Vanderbilt 68 1/17/17 • Athens, Ga.

VANDERBILT (8-10, 2-4) 3FGs В SMP Player FGs 0-0 1-3 1-2 2-2 21 31 Toye 0-3 Roberson 4-10 0 1 0 1 0 0 Kornet LaChance 5-10 3-5 1-4 0-0 13 11 1 0 0 27 30 0-0 Creaser 5-9 Willis 0-1 0-0 0 Fisher-Davis 4-13 1-7 0-0 0-0 3 9 1 0 0 24 Baptiste 0-0 Ó Ŏ Õ 10 0-1 0-2 0-0 1 0 0 0 0 0 9 0-2 TFAM 27-64 10-31 4-6 37 22 68 **Totals**

GEORGIA (12-6) 4-2) **B** 0 1 **Plaver FGs** 5-10 3FGs FTs **Rb** Pf **Pt** 17 **A** 0 T 2 0 0 2 0 0 1 **S MP** 1 27 6-8 4 1 Parker 0 33 Maten 3 0 3 5-6 2-5 0-0 0-3 21 21 Oabeide 1-2 3 11 6 0 0 1 2-2 Harris 3-6 4-6 0 0 2 Frazier 6 2 2 5 2 2 0-1 0-0 16 2 4 .Jackson 0-2 1-2 0 0 Crump 0-0 0-0 Ö

Diatta 0-0 0-0 0-0 0 0 0 0 0-0 0-0 0-2 0 Wilridge 0 0 0 3 5 0-1 0-0 Ö Ŏ Ö Kessler Geno 0-0 0-0 0-0 2 0 0 0 0 18 0 **Fdwards** 1-5 0-0 3-5 0 5 0 0 17 TEAM **Totals** 24-53 6-15 22-34 32 13 76 16 6 3 5 200

Deadball Rebounds

Total

Texas A&M

43 42 Vanderbilt 25 34 58 Vanderbilt 76 Georgia Georgia UGA 22 VU Points in the paint 28 Points off turnovers 8 14 2nd chance points

13

1st 2nd Total

Bench points 6 Officials: Tony Greene, Michael Roberts, Michael Stephens. Att: 7480.

GEORGIA (12-7, 4-3)

Texas A&M 63, Georgia 62 1/21/17 • College Station, Texas

FGs 3FGs ТВ Player 0-3 1-1 0-1 6-7 2 Parker 4-10 5 3 8 19 2 0 28 32 Maten 6-15 0 17 Ogbeide 0-0 Harris 2-4 2-2 1-3 2-2 4-4 8 3 5 0 28 36 Frazier 3-11 11 Jackson 0-0 0 Crump 1-1 1-1 0-0 0 0 0 1 0 0-0 0-0 Diatta Wilridge 0-0 0-0 0-0 0 2 0 0 0 11 Geno 1-1 0-0 Edwards 0-0

TFΔM 22-52 6-11 12-14 38 24 62 15 17 3 5 200 Totals **TEXAS A&M (10-8, 2-5)**

3FGs FTs Player FGs Trocha-Morelos 0-0 0-0 1-2 2 0 1 15 6-12 0-0 6-8 27 Williams 12 18 Davis 3-10 0-0 8 0 32 Hogg Gilder 2-8 2-6 16 6-19 2-6 38 3-10 Vila 0-0 0-0 0-0 0 0 0 0 0 0 2 14 1-1 2-4 1-2 0-0 0 2 0 2 Hampton 0 3 3 Collins 0-0 Ō Miller 0-1 0-0 0-0 0 0 0 0 TFAM

Totals 21-58 7-19 14-27 38 18 63 14 11 4 11 200 Score by Periods 1st 2nd Total Deadball Rebounds Total 39 23 29 34 62 Georgia Georgia Texas A&M

63

UGA TAMU Points in the paint 22 12 28 Points off turnovers 2nd chance points 11 16 Bench points

Officials: Mike Nance, James Breeding, Tim Gattis. Att: 8023.

Alabama 80, Georgia 60

1/25/17 • Athens, Ga. ALABAMA (12-7, 5-2)

3FGs FTs Player FGs 0-4 7-11 0-0 3-4 Olaniyan 4 0 4 3 0 16 37 26 9-13 Kev Hall 0-0 0-0 0 2 3 4 Ingram 0-0 2-3 8-11 3 8 3 2 0 23 33 Norris 15 Schaffer 0-0 0-0 0 0 0 1 22 Collins 4-5 0-3 1-4 0 15 4 1 0 0 2-6 0-0 Ŏ Ö Ö 15 Johnson Taylor 0-0 0-0 3 10 2 0 22 0-0 0 0 Davis 0-0 0-0 0 0 TEAM Totals 24-47 9-15 23-34 40 21 80 8 16 5 3 200 **GEORGIA (12-8, 4-4)** FTs Rb В SMP FGs 3FGs Plaver

1 3 1 Parker 1-4 10 0 28 36 1 0 5 3 1 3 Maten 7-15 1-1 5-7 20 7 3-7 Ogbeide 0-0 Harris 0-7 0-2 0 27 0 2 0 38 12 Frazier 0-5 0-0 0 4 0 1-2 0-0 Jackson Crump 1-2 3-4 0 0 0 0 3 8 3

2 0 2-2 0 Diatta 0-0 0-0 0 0-0 Ō Ō Kessler Geno 0-0 0-0 2-2 2 0 0 0 0 2 0 0 **Fdwards** 1-2 0-0 0-0 0

78

Totals 21-55 4-16 14-19 27 27 60 10 10 5 7 200 **Deadball Rebounds** Score by Periods 1st 2nd Total Total 39 33 Alabama 41 27 80 Alabama 60 Georgia Georgia

UA 26 UGA 20 Points in the paint 17 5 29 Points off turnovers 18 2nd chance points Bench points 19

Officials: Antinio Petty, John Higgins, Jeffrey Anderson. Technical Fouls: UGA Coach (2) - 1:59, 1st half. Ftt: 6661.

Texas 57 1/28/17 • Athens, Ga. TEXAS (8-13) Player FGs 3F T B SMP 3FGs Rb Plaver Davis 0 1 2 1 0 4-8 2 1 0 1 Allen 2-7 4-5 0-0 0-1 28 0-0 0 Cleare 0-2 24 1 3 6 1-5 0 19 Young 0-0 0 2 8 0 0 2 1-3 2-7 Roach 4-8 1-2 4 10 31 33 5-11 4-5 0 .lones 16 0 2-3 0-1 0-0 0 Banks 5 0 Yancy TEAM 0-1 0-0 0 22-48 6-20 7-13 20 57 10 14 2 4 200 Totals 30 (13-8) 3FGs **GEORGIA Player** FGs Rb В SMP **T** 2 1 3 2 0 1 Parker 0-0 0 2 0 Maten 6-11 9-12 3 35 22 2-5 0-0 Ogbeide 5-16 0-6 0 0 37 Frazier 22 16 Jackson 1-2 2-3 0-1 2-3 0-0 0 2 0 Harris 0-0 0-0 0-0 0 0 0 0 0 0 Crump 3 Diatta 0-2 0-1 1-2 3 3 0 0 15 Kesslei Edwards 1-1 0-0 0-1 0 2 0 0 21 TEAM 20-49 2-12 17-22 30 18 59 11 2 7 200 12 1st 2nd Total **Deadball Rebounds** Score by Periods Total 32 25 23 36 59 Georgia Georgia UGA UT Points in the paint 26 14

21 9

Officials: Joe Lindsay, Michael Stephens, Olandis Poole, Att: 10029.

Georgia 59,

No. 8/6 Kentucky 90, Georgia 81 1/31/17 • Lexington, Ky. • OT **GEORGIA (13-9, 4-5)** FTs Rb Plaver FGs 3FGs 0-1 0-0 0 1 2 Parker 0 24 Maten 8-15 7-9 5-9 4-7 22 18 Ogbeide 0-0 13 3-4 0-0 2-2 0 3 8-21 4-5 23 Frazier 0-0 3-5 Jackson 1-2 ŏ Ö 1-1 Harris 0-2 0-1 0-1 0-0 0 0 0 Crump Diatta 1-2 0-0 2 0-0 0-0 0-0 Wilridge 1 1 Geno 0-0 0-0 0-0 0 0 0 Edwards TEAM 0-0 0-0 0 30-61 6-10 15-24 32 28 81 15 17 4 **Totals** KENTUCKY (18-4.8-1)Player fΤs FGs 3FGs Ŕb

B SMP 23 39 35 16 28 17 12 5 224 3 Willis 1-4 0-0 4 4 0 0 2 1 0 22 13 Adebayo 4-6 0-0 4-6 12 37 Humphries 2-5 0-0 0-0 0 3 0 1 Monk 10-21 7-11 10-12 5 3 0 Briscoe 6-15 0-211-15 11 3 23 8 6 45 Wynyard 12 Hawkins 1-5 0-2 2-2 0 0 0 0-1 0 Gabriel 3-8 1-2 3 0 1 0 28 TEAM **Totals** 27-64 9-21 27-36 45 22 90 14 14 6 7 224 Score by Periods 1st 2nd OT Total Deadball Rebounds Total Georgia Georgia 29 47 81 47 29 90 Kentucky Kentucky

UK UGA Points in the paint Points off turnovers 18 3 20 24 2nd chance points 13 Bench points

Officials: Tony Greene, Pat Adams, Don Daily. Att: 23814.

No. 12/20 S. Carolina 77, Georgia 75 2/4/17 • Columbia, S.C.

GEORGIA (13-10, 4-6) B SMP Player FGs 3FGs FTs Rb 0-0 0 4 Parker 5 0 1 30 30 26 5 11 18 Maten 0-0 Ogbeide 1-3 0-0 3-4 11 5 0 36 21 19 18 5 1 0 Frazier 5-11 1-1 7-8 0 0 2-5 2-3 Jackson 1-2 Harris 3-4 0-0 5 8 0 0-0 0-0 0 0 0 14 Diatta 006 n Wilridge 0-0 0-0 0-0 n 0 0 23 Edwards 3-4 0-0 0-0 1 20 75 12 15 5 **Totals** 24-49 5-9 22-28 36 6 200

SOUTH CAROLINA (19

3FGs Player FGs FTs Rb В SMP Thornwell 6-17 1-6 4-7 0-0 18 2 7 2-4 1 0 3 37 16 Silva Kotsar 0-0 3-4 0 0 22 36 32 14 Dozier 7-14 1-3 4-7 6-12 1-1 21 15 3 2 3 1 2 0 0 2 1 Notice Gravett 0-1 0-1 0-0 0 0 0 0 2 8 2 10 Felder 1-2 0-0 0 0 Blanton Gueye 0-0 0-0 0-0 0 0 0 0 0 McKie 21 2 1-4 2-2 3 0 0 Õ Keira TFΔM

26-60 11-24 14-25 22 77 13 8 2 9 200 28 Totals Score by Periods 1st 2nd Total Deadball Rebounds Total

38 37 Georgia 75 Georgia Oakland 38 39 77 Oakland 5 UGA SC

Points in the paint 26 16 Points off turnovers 11 2nd chance points 16 Bench points

Officials: John Higgins, Brian Shey, Garrick Shannon Att: 18000.

Points off turnovers

Bench points

No. 17 Florida 72, Georgia 60 2/7/17 • Athens, Ga.

LORIDA (19-5, 9-2) 3FGs В SMP Player FGs 1-3 2-5 Robinson 2-5 2 4 0 0 0 0 2 1 16 25 0-0 Leon 0-0 2 0 Egbunu Allen 2-5 5-15 1-4 0-1 2-2 2-2 0 1 0 21 30 12 Hill Chiozza 15 0 4 Hayes 2-4 0-0 1-2 3 5 2 5 0 4 17 Barry 3-8 1-2 11 0-4 0-1 0-0 5 0 0 0 0 0 15 TFAM 26-64 13-16 39 72 10 8 7 12 200 **TOTALS** 7-21 19

GEORGIA (13-11, 4-7 3FGs Pf B SMP Pt т Α Player FGs FTs Rb 2 5 0 2 1 0 0 0 Parker 3 1 19 Maten 7-15 4-5 30 0-0 0-0 10 0 23 Oabeide 1-5 2-5 1-3 5-13 1-7 6-9 8 0 38 18 Frazier 0 Jackson 0-0 3 0-0 0 0-1 0-0 0 14 Harris 2-5 2-3 1-4 1-2 0-0 0 0 Ō 10 Crump 0-0 1 Diatta 0 0 13 0-0 0-0 0-0 3 0 Wilridge 10 Kessler 0-0 0-0 0-0 0 0 0 Geno 0-0 0-0 0-0 0 0 0 0 Ö 2-5 0-0 0-0 0 0 Edwards 1 15 TEAM

Deadball Rebounds Score by Periods 1st 2nd Total Total Florida Florida 33 27 60 Georgia Georgia UGA Points in the paint 32 27

14

19 60 10 16 6 2 200

TOTALS

12-16 45

31 Officials: Doug Sirmons, Joe Lindsay, Roger Ayers. Att: 7605.

18

21-63

2nd chance points

Totals

6-18

Georgia 76, Tennessee 75 2/11/17 • Knoxville, Tenn.

GEORGIA (14-11, 5-7) 3FGs Player FGs FTs 0-0 0-0 1-2 0-0 Maten 0 1 17 24 Edwards 0-0 1-4 0 0 31 Ogbeide 39 16 9 Frazier 2-7 3-5 5-6 2-2 29 13 6 0 Crump Jackson 0-0 Harris 1-3 4-8 0-2 1-2 0-0 2-2 2 0 0 15 30 Parker 0-1 0-0 0 0 Diatta 4 6 5 4 0 Wilridge 1-2 1-2 0-0 0 0 0 0-0 Kessler 0-0 0-0 0-0 0 0 0 0 0 0 0 TFAM 29-56 7-19 11-16 37 23 76 10 11 3 3 200 **Totals**

TENNESSEE (14-11, 6-6) 3FGs В FGs FTs Rb Α Т SMP Player 4 0 Bone 4 0 0 0-0 9 Alexander 3-7 0-0 22 3 0-0 28 Williams 10-16 10-14 30 0-4 0-1 0-0 0 31 Bowden 0 Hubbs 3-13 10 2-5 1-2 5 0 Õ 0 18 Turner 2-5 0-1 0-0 0 0 0 Ō 8 21 **Phillips** 1-2 1-1 0-0 7 1 3 Ö Ŏ Schofield 0-0 0 20 3-7 1-2

1st 2nd Total 34 42 76 Score by Periods **Deadball Rebounds** Total Georgia Georgia 36 39 75 Tennessee UŢ

16 75

19 5 4

3 200


19-24 31

Points in the paint 38 32 Points off turnovers 2nd chance points 12 13

26-62

4-14

Officials: Pat Adams, John Higgins, Anthony Jordan. Att: 8856.



In his first career start. Tyree Crump scored 13 points – including five in a span 17 seconds late in the game that pushed a one-point lead to 70-64 - at Tennessee.

Georgia 79, Mississippi State 72 2/14/17 • Athens, Ga.

MISSISSIPPI STATE (14-11, 5-8)
Player FGs 3FGs FTs Rb Pf Pt A
Kegler 5-9 2-4 2-3 6 2 14 4
Holman 2-4 1-2 0-0 3 5 5 6
Herard 2-5 0-0 0-0 2 3 4 **A** 2 0 0 T B SMP Kegler Holman 0 0 1 32 16 27 1 1 1 1 2 0 0-4 3-7 0-0 Weatherspoon 5-13 Peters 5-15 Wright 1-1 4-4 1-2 0-0 4 4 0 29 27 16 0 0 Wright 3-4 0-2 0-1 4-8 2-6 1-2 3 2 0 2 0-0 11 0 Stapleton 0-0 22 Ready 0 0-0 0 0 Carter 6 0-0 0 2 Ö Datcher 1-1 0-0 1 0 TFΔM

28-64 9-24 7-9 30 24 72 13 15 2 8 200 Totals **GEORGIA (15-11, 6-7)**

3FGs FTs Rb 0-0 6 12-13 9 Player Wilridge FGs 2-2 Pf Pt **A** 4 3 **T** 2 4 2 3 2 0 1 **B** SMP 0 0 29 30 Maten 6-13 0-1 24 3 21 29 38 Ogbeide Parker 3-8 4-7 0-0 0-2 8 0 Frazier 3-6 6-6 17 0 0-1 0-0 0-0 3 Jackson 0 15 5 4 3 Harris 0-1 0-0 0-0 0 0 1 Crump 1-3 1-2 0-0 0 3 0 0 0-1 0-0 0 0 Diatta 0-1 0 0-0 Kessler Edwards 3-4 0-0 1-3 7 0 1 0 TEAM 23-52 5-13 28-32 37 11 79 17 16 5

Score by Periods 1st 2nd Total **Deadball Rebounds** Mississippi St. 32 40 72 28 51 79 Mississippi St. Georgia Georgia MSU UGA

Points in the paint 28 14 7 32 19 Points off turnovers 2nd chance points 10 21 Bench points

Officials: Joe Lindsay, Michael Roberts, Karl Hess. Att: 5822.

3FGs FTs Rb



J.J. Frazier poured in 36 points against Kentucky in Athens, making him just the second Bulldog with three 35-point outputs in his career.

No. 13/11 Kentucky 82, Georgia 77

2/18/17 • Athens, Ga.

KENT	ICK)	/ 122.	5 1:	2-2	١		,			
Player	FGs	3FGs	FTs		Pf	Pt	Α	т	В	SMP
Monk	3-11	1-5	9-11	2	1	16	5	i	0	3 36
Adebayo	5-8	0-0	3-4	8	2	13	Ĭ.	3	2	1 36
Gabriel	1-2	1-2	0-0	1	3	3	0	0	0	0 10
Briscoe	4-12	0-3	1-1	6	5 3	9	2	4	0	0 24
ox	4-14	0-2	8-10	5		16	5	4	0	0 25
∕lulder	3-6	3-6	0-0	2	0	9	0	0	0	0 14
lumphrie		0-0	0-0	0	1	0	0	0	0	0 4
lawkins	3-5	1-2	2-2	0	5	9	0	0	0	2 21
Villis	3-3	1-1	0-0	12	1	7	0	2	0	1 30
[EAM				5					_	
Totals	26-61	7-21	23-28	41	21	82	13	14	2	7 200
GEOR	GIA (15-12	2, 6-	8)						
Player	FGs	3FGs	FTs	Ŕb	Pf	Pt	Α	Т	В	SMP
Vilridge	1-2	0-0	0-0	2	3	2	2	4	1	0 32
∕laten ¯	0-0	0-0	0-0	0	0	0	0	0	0	0 2
Ogbeide	2-3	0-0	0-1	11	5	4	2	2	1	0 30
arker	4-10	0-3	2-2	4	3	10	1	1	0	0 30
razier	11-22	2-7	12-15	3	3	36	3	2	1	2 35
Jackson	3-5	0-2	0-0	0	2	6	0	0	0	0 16
Crump	0-1	0-1	0-0	0	0	0	0	0	0	0 3
Diatta	3-6 0-0	1-2 0-0	2-2 0-0	0	3	9	0	0	0	0 11 0 6
Kessler Geno	0-0	0-0	0-0	0	0	0	0	0	0	0 0
Edwards	0-0 4-6	0-0	2-4	3	2	10	0	2	1	0 34
TEAM	4-0	0-0	2-4	2		10	U	2	'	0 34
Totals	28-55	3-15	18-24	26	22	77	8	11	4	2 200
Score by	Periods	1st 2	2nd To	tal	Dear	lball l	Reho	unc	łe	Total
Kentucky	. 511043	33		82		ucky				2
Georgia		31		77	Geo					4
•		ι	JK U	GΑ		-				
D - ! 4 ! 4		7	20	20						

Bench points Officials: Anthony Jordan, Ron Groover, Brian Shev. Att: 10523.

25 25

32 15 0 32 11

GEORGIA (16-12, 7-8)

Player

FGs

Georgia 60, Alabama 55 2/23/17 • Tuscaloosa, Ala.

0-0 0-0 2 0 0 Parker 3-11 9 2 0 1 Wilridge 0-0 0-1 32 37 28 0 Ogbeide Frazier Jackson 10-17 3-7 1-4 0-2 7-10 2 28 0 0-0 2-3 0-0 0-1 Crump 0 0 Diatta 1-1 0-0 0 0 9 0-1 0-0 Ŏ Ö Ö Kessler 0 0 5 0 0 0 0-0 0-0 0-0 0 0 Geno Edwards TEAM 1-1 0-0 0-0 0 Totals 23-49 3-10 11-16 30 13 60 4 7 2 4 200

ALABAMA Player FGs (16-11, 9-6) 3FGs FTs Rb Player АТ FTs Rb 1 1 1 0 0 2 Norris 0 0 0-2 4-6 0-0 0-0 Olaniyan 0-0 18 Hall 3-4 0-0 0-0 2 1 1 0 0 Ingram 5-14 0-2 0-7 6-6 16 0 0 37 Collins 0-8 0-0 Ŏ Johnson 0 2 1 1-6 1-3 0-0 3 0 0 Taylor 0 1-1 0-0 0-0 0 12 17 Davis TEAM 21-63 4-23 9-12 42 17 55 7 10 4 5 200 Totals Score by Periods 1st 2nd Total **Deadball Rebounds** Georgia 30 60 Georgia

55

Alabama

UGA IJΑ Points in the paint 30 Points off turnovers 11 2nd chance points 17 22 10 Bench points

Alabama

Officials: Pat Adams, Olandis Poole, Kipp Kissinger. Att: 11787.

18 37

LSU (9-19, 1-15)

B SMP

Georgia 82, **LSŬ 80**

2/25/17 • Athens, Ga.

Player	FGs	3FGs	FTs	Rb	Pf	Pt	Α	Т	В	SI	MР
Sampson	6-10	2-4	1-2	6	0	15	6	1	1	1	37
Reath	1-4	0-1	0-0	5	3	2	0	0	0	1	22
Epps	1-3	1-2	0-0	1	1	3	1	2	0	0	19
Blakeney	7-18	2-8	4-5	5 2	2	20	3	1	0	1	37
Mays	4-8	1-1	6-6		3	15		3	0	0	28
Jenkins	0-1	0-0	0-0	0	2	0	1	0	0	0	6
Patterson	2-5	0-2	3-4	3 2	2	7	0	1	0	2	14
Bridgewate		0-0	3-3	2	2	9	1	0	0	0	17
Sims	4-7	1-1	0-0	5	4	9	0	2	1	0	17
Eddleston TEAM	e 0-0	0-0	0-0	2	0	0	0	0	0	0	3
Totals	28-60	7-19	17-20	34	19	80	14	10	2	5	200
GEOR	GIA (17-12	2, 8-8	3-)							
Player	FGs	3FGs	FTs	Rb	Pf	Pt	Α	Т	В	SI	MP
Parker	4-8	0-1	4-4	8	1	12	2	0	0	2	34
Wilridge	3-6	2-5	0-2	1	0	8	2	1	1	0	33
Ogbeide	5-8	0-0	2-3	4	4	12	0	2	2	2	32
Frazier	9-18	1-3	10-11	3	4	29	8	2	0	1	36
Jackson	3-6	3-5	0-2	1	0	9	0	2	0	0	32
Crump	2-4	2-4	0-0	0	0	6	2	0	0	0	8
Diatta	0-1	0-1	0-0	0	1	0	0	1	0	0	6
Kessler	0-1	0-0	0-0	1	0	0	0	0	0	0	4
Geno	0-0	0-0	0-0	0	3	0	0	0	0	0	0+
Edwards	1-2	0-0	4-5	5	2	6	0	1	0	0	15
TEAM				4				1			
Totals	27-54	8-19	20-25	29	17	82	14	10	3	5	200
Score by F	Periods		2nd Tot			lladt	Rebo	und	ls	Т	otal
LSU		37		80	LSU						2
Georgia		44	38	82	Geo	rgia					2
		LS		βA							
Points in th	he paint	:	32	26							

Points off turnovers 2nd chance points 12 14 6 Bench points 25 12 Officials: Tony Greene, Wil Howard, A.J. Desai. Att: 10042.

Points in the paint

Points off turnovers

2nd chance points

Points in the paint

Points off turnovers 2nd chance points

Georgia 79 Auburn 78

3/1/17 • Athens, Ga. AUBURN (17-13, 6-11)

AUDU											
Player	FGs	3FGs	FTs	Rb	Pf	Pt	Α	Т	В	SI	MP
Heron	4-12	2-6	3-4	9	4	13	0	4	0	0	28
Purifoy	4-6	1-3	3-3	4	1	12	3	2	0	1	33
Wiley	3-9	0-0	4-5	8	2	10	1	1	4	0	26
Brown	5-7	5-7	0-0	3	1	15	0	2	0	0	23
Harper	3-12	2-7	0-0	0	1	8	6	1	0	3	30
Dunans	5-8	0-2	0-1	1	1	10	0	1	0	0	18
Lang	3-4	2-2	2-3	2	3	10	0	0	0	1	19
McLemor		0-0	0-0	1	2	0	2	1	2	0	13
Johnson	0-2	0-0	0-0	1	0	0	1	1	0	0	10
TEAM				7							
Totals	27-61	12-27	12-16	36	15	78	13	13	6	5	200
GEOR	GIA (18-12	2, 9-8	3)							
Player	FGs	3FGs	FTs	Ŕb	Pf	Pt	Α	Т	В	SI	MP
Parker	4-12	0-2	0-0	8	1	8	2	2	0	1	29
Geno	0-1	0-1	0-0	0	0	0	0	0	0	0	3
Kessler	0-0	0-0	0-0	0	0	0	0	0	0	0	3
Young	0-1	0-0	0-0	0	0	0	0	0	0	0	
Frazier	9-19	5-9	8-8	6	1	31	5	3	0	3	38
Jackson	2-6	1-2	0-0	1	1	5	2	1	0	1	19
Harris	1-1	1-1	2-2	0	1	5	0	0	0	0	6
Crump	4-5	2-3	0-0	0	2	10	0	1	0	0	11
Diatta	1-5	0-1	3-4	4	0	5	0	1	0	2	18
Wilridge	1-3	1-3	2-2	2	3	5	0	0	2	0	29
Edwards	0-2	0-0	0-0	.1	3	0	0	0	0	0	15
Ogbeide	5-9	0-0	0-0	15	4	10	0	2	2	1	27
TEAM	07.04	40.00	45 40	2	40			1			
Totals	27-64	10-22	15-16	39	16	79	9	11	4	-	200
Score by I	Periods		2nd Tot			lball	Rebo	unc	ls	Т	otal
Auburn		37		78	Aubi						1
Georgia		30		79	Geo	rgia					0
		- 4	U UG	ìΑ							

20 Bench points 40 Officials: Joe DeRosa, Lamar Simpson, Darron George. Att: 7145.

11 8 16 16



O JACKSON II

6-4 • 185 • SO. • G • ATHENS, GA. ATHENS CHRISTIAN SCHOOL

SEASON & CAREER HIGHS

SEASON 10 Oakland (12/23/16) 3 Miss. St. (2/14/17) 3 Marquette (12/4/16) 4 Morehouse (11/30/16) 1 Miss. St. (2/14/17)
3 Marquette (12/4/16) 4 Morehouse (11/30/16)
1 Miss. St. (2/14/17)
1 Florida (2/7/17) 1 Ole Miss (1/11/17) 1 Morehouse (11/30/16) 1 Gardner-Webb (11/25/16
3 Marquette (12/4/16)
28 Alabama (2/23/17)
4 Oakland (12/23/16)
8 Marquette (12/4/16)
3 LSU (2/25/17)
7 Marquette (12/4/16)
2 Ole Miss (1/11/17) 2 Marquette (12/4/16) 2 Gardner-Webb (11/25/16) 2 UNC Asheville (11/14/16)
2 9 times, most recent S. Carolina (2/4/17)

MISCELLANEOUS STATS

	rr.	5 0.	Jr.	or.	Gar.
DOUBLE-DIGIT POINTS:	0	1	-	-	1
DOUBLE-DIGIT REBOUNDS:	0	0	-	-	0
DOUBLE-DOUBLES:	0	0	-	-	0

► GAME-BY-GAME LINESCORES

Opponent		FGs	3FGs	FTs	OR	DR	RB	PF	PT	Α.	то	В	S	MP
at Clemson		2-6	2-4	0-0	0	0	0	0	6	0	1	0	1	16
UNC ASHEVILLE	*	0-2	0-2	2-2	0	2	2	1	2	1	1	0	0	23
FURMAN	*	0-3	0-3	0-0	1	0	1	2	0	1	1	0	0	15
vs. G. Wash.	*	2-5	2-3	0-0	0	1	1	1	6	1	1	0	0	20
vs. Kansas	*	2-5	2-4	1-2	0	2	2	3	7	1	1	0	1	24
GARDNER-WEBB	*	1-1	1-1	2-2	0	2	2	3	5	0	4	1	0	19
MOREHOUSE	*	2-4	2-4	0-0	0	0	0	1	6	4	1	1	0	21
MARQUETTE	*	2-8	2-7	2-2	0	3	3	1	8	3	2	0	3	25
UL LAFAYETTE		1-2	0-0	0-0	0	0	0	1	2	0	0	0	1	8
CHARLESTON SO.		2-3	1-1	0-0	0	1	1	2	5	0	0	0	0	15
at Ga. Tech		1-2	0-0	0-0	1	0	1	1	2	0	1	0	0	12
at Oakland		4-6	2-4	0-0	0	2	2	1	10	1	0	0	1	12
at Auburn		0-4	0-3	0-0	0	2	2	0	0	1	0	0	0	12
S. CAROLINA		0-3	0-0	1-2	0	1	1	0	1	0	0	0	0	8
MISSOURI		1-3	1-2	0-0	0	0	0	1	3	2	0	0	1	12
at Ole Miss		0-6	0-5	2-2	0	0	0	1	2	1	1	1	0	20
at Florida		0-0	0-0	0-0	0	0	0	1	0	2	0	0	0	9
VANDERBILT		0-2	0-1	1-2	1	1	2	0	1	2	0	0	0	16
at Texas A&M		2-2	0-0	0-0	0	1	1	0	4	1	1	0	0	5
ALABAMA		3-4	1-2	0-0	0	0	0	1	7	0	0	0	0	12
TEXAS	*	1-2	0-1	0-0	0	0	0	1	2	2	0	0	2	22
at Kentucky	*	0-0	0-0	1-2	0	1	1	1	1	1	1	0	0	16
at S. Carolina	*	3-7	2-5	1-2	0	1	1	1	9	2	1	0	0	21
FLORIDA	*	1-7	1-3	0-0	0	0	0	2	3	1	1	1	0	18
at Tennessee		0-0	0-0	0-0	0	1	1	0	0	0	1	0	0	9
MISS. STATE		0-1	0-0	0-0	0	3	3	1	0	2	0	1	2	15
KENTUCKY		3-5	0-2	0-0	0	0	0	2	6	0	0	0	0	16
at Alabama	*	3-7	0-2	0-0	0	3	3	1	6	0	2	0	1	28
LSU	*	3-6	3-5	0-0	1	2	3	2	9	0	2	0	0	32
AUBURN		2-6	1-2	0-0	0	1	1	1	5	2	1	0	1	19
at Arkansas														

2016-17 HIGHLIGHTS:

- ♦ Knocked down consecutive 3-pointers in a span of 53 seconds in the second half at Clemson to cut a nine-point deficit to three.
- ♦ Earned his first career start against UNC Asheville.
- ♦ Posted his first double-digit collegiate scoring output at Oakland.
- ♦ Returned to the starting five against Texas after Jordan Harris was limited in practice due to an illness. Jackson responded with a steal and dunk to open the scoring against the Longhhorns.
- ♦ His first 11 FGs this season were 3-pointers. Now 23-of-41 FGs this season and 33-of-54 in his career have been from behind the arc.

CAREER HIGHLIGHTS:

- Saw playing time in 32 of 34 games, including 17 of 18 SEC contests, as a freshman in 2015-16.
- \Diamond Of his made field goals, 76.9 percent (10 of 13) were 3-pointers.
- ♦ Tied for team-high rebounding honors (five) against Clemson.
- ♦ Coached by legendary Ron Link at Athens Christian, leading ACS to a four-year record of 108-14, a state-runner up finish in 2012 and state semifinals appearances in the 2013, 2014 and 2015
- ♦ Scored 2,275 points en route to being a four-time All-State selection a first-team honoree as a sophomore, junior and senior and a
 - second-team choice as a freshman.
 - Averaged 21.3 points as a senior, 23.7 as a junior, 25.6 as a sophomore and 15.5 as a freshman.

OVERALL CAREER STATISTICS

	GP-GS	MP-Avg.	FGs	Pct.	3FGs	Pct.	FTs	Pct.	O+R=TotAvg.	PF-D	Α	TO	BL	ST	PtsAvg.
2015-16	32-0	227-7.1	13-46	.283	10-30	.333	9-12	.750	6+11=17-0.5	22-0	18	18	6	12	45-1.4
2016-17	30-13	500-16.7	41-112	.366	23-66	.348	13-18	.722	4+30=34-1.1	33-0	31	24	5	14	118-3.9
TOTALS	62-13	727-11.7	54-158	.342	33-96	.344	22-30	.733	10+41=51-0.8	55-0	49	42	11	26	163-2.6

SEC CAREER STATISTICS

	GP-GS	MP-Avg.	FGs	Pct.	3FGs	Pct.	FTs	Pct.	O+R=TotAvg.	PF-D	Α	T0	BL	ST	PtsAvg.
2015-16	17-0	88-5.2	3-18	.167	3-11	.273	4-6	.667	2+2=4-0.2	8-0	6	10	1	2	13-0.8
2016-17	17-5	268-15.8	21-63	.333	9-32	.281	6-10	.600	2+17=19-1.1	15-0	17	11	3	5	57-3.4
TOTALS	34-5	356-10.5	24-81	.296	12-43	.279	10-16	.625	4+19=23-0.7	23-0	23	21	4	7	70-2.1

- ♦ Full Name: William Harold Jackson II
- ♦ Birthdate/Birthplace: March 26, 1997 / Amherst, N.Y.
- ♦ Academic Major: Agribusiness
- Secured his well-known nickname of "Turtle" during an ultrasound prior to his birth.



6-8 • 240 • JR. • F • PONTIAC, MICH. **BLOOMFIELD HILLS HIGH SCHOOL**

SEASON & CAREER HIGHS

CAREER		SEASON
33 Belmont (3/16/16)	POINTS	31 Auburn (12/29/16)
15 UL Lafayette (12/14/16)	REBOUNDS	15 UL Lafayette (12/14/16)
5 Kentucky (1/31/17)	ASSISTS	5 Kentucky (1/31/17)
6 Missouri (1/20/16) 6 Chattanooga (12/2/14)	BLOCKS	5 UL Lafayette (12/14/16)
3 Alabama (1/25/17)	STEALS	3 Alabama (1/25/17)
40 Chattanooga (11/13/15)	MINUTES	39 Kentucky (1/31/17)
14 Belmont (3/16/16)	FGs MADE	11 Charleston So. (12/17/16) 11 Kansas (11/22/16)
23 Kansas (11/22/16)	FG ATTEMPTS	23 Kansas (11/22/16)
3 Belmont (3/16/16)	3FGs MADE	2 Five Times, most recent Vanderbilt (1/17/17)
4 Auburn (12/29/16) 4 Clemson (11/11/16)	3FG ATTEMPTS	4 Auburn (12/29/16) 4 Clemson (11/11/16)
12 Miss. St. (2/14/17)	FTs MADE	12 Miss. St. (2/14/17)
14 Missouri (1/7/17)	FT ATTEMPTS	14 Missouri (1/7/17)

MISCELLANEOUS STATS

Гľ.	3 0.	JI.	or.	Gar.
6	30	24	-	60
1	11	5	-	17
1	10	5	-	16
0	12	10	-	22
0	1	3	-	4
	6 1 1 0 0	6 30 1 11 1 10	6 30 24 1 11 5 1 10 5	6 30 24 - 1 11 5 - 1 10 5 - 0 12 10 -

3FGs Pct.

> 0-1 .000

8-15 .533

13-26 .500

▶ GAME-BY-GAME LINESCORES

Opponent		FGs	3FGs	FTs	OR	DR	RB	PF	PT	Α.	то	В	S	MP
at Clemson	*	7-15	2-4	3-4	2	10	12	1	19	2	2	2	0	35
UNC ASHEVILLE	*	8-13	1-3	2-2	2	7	9	3	19	2	6	3	1	34
FURMAN	*	9-13	1-2	8-12	2	5	7	2	27	1	4	1	0	35
vs. G. Wash.	*	7-13	0-2	4-6	1	5	6	5	18	1	0	0	1	31
vs. Kansas	*	11-23	1-1	7-11	8	5	13	2	30	1	0	1	1	36
GARDNER-WEBB	*	7-10	0-0	2-5	3	6	9	2	16	2	1	3	2	24
MOREHOUSE	*	5-12	0-0	4-5	3	1	4	3	14	3	2	0	0	22
MARQUETTE	*	10-13	0-1	4-8	4	2	6	2	24	2	4	4	1	35
UL LAFAYETTE	*	6-12	2-2	4-4	5	10	15	2	18	0	0	5	0	34
CHARLESTON SO.	*	11-13	2-3	6-10	2	4	6	0	30	1	0	0	0	22
at Ga. Tech	*	5-12	0-1	6-8	2	5	7	0	16	2	2	0	1	34
at Oakland	*	1-4	0-1	4-4	2	3	5	5	6	2	4	2	0	21
at Auburn	*	10-19	2-4	9-9	3	5	8	3	31	0	2	0	2	27
S. CAROLINA	*	4-12	1-3	9-13	8	2	10	4	18	1	6	1	0	31
MISSOURI	*	4-9	0-2	9-14	1	8	9	2	17	1	5	0	0	34
at Ole Miss	*	5-10	1-1	4-6	5	6	11	3	15	1	2	2	0	31
at Florida	*	5-6	0-0	5-6	2	2	4	5	15	1	6	0	1	19
VANDERBILT	*	7-13	2-3	5-7	2	2	4	1	21	3	0	1	0	33
at Texas A&M	*	6-15	1-1	6-7	0	5	5	3	19	2	2	2	0	32
ALABAMA	*	7-15	1-1	5-7	1	4	5	3	20	1	0	3	3	36
TEXAS	*	6-11	0-1	9-12	2	5	7	3	21	2	1	1	2	35
at Kentucky	*	8-15	1-1	5-9	1	4	5	2	22	5	3	1	0	39
at S. Carolina	*	6-13	0-0	6-9	1	3	4	5	18	1	0	4	1	30
FLORIDA	*	7-15	1-2	4-5	1	1	2	3	19	2	5	1	0	30
at Tennessee	*	3-6	0-0	1-2	2	2	4	5	7	0	3	1	1	17
MISS. STATE	*	6-13	0-1	12-13	3	6	9	4	24	3	4	3	2	30
KENTUCKY	*	0-0	0-0	0-0	0	0	0	0	0	0	0	0	0	2
at Alabama		NP - In	jury											
LSU		NP - In												
AUBURN		NP – Ir	ijury											
at Arkansas														

2016-17 HIGHLIGHTS:

- ♦ First-team preseason All-SEC by coaches; second-team by media.
- ♦ The only SEC player named to the Karl Malone Award Watch List, an honor given annually to the nation's top power forward.
- ♦ Exploded for 30 points against No. 5 Kansas, the most points by a Bulldog vs. a top-10 team since Jan. 9, 2002.
- ♦ First UGA player with three 30-point games in a season since Jumaine Jones in 1998-99.
- ♦ Named SEC co-Player of the Week on Jan. 2.
- ♦ Became UGA's 48th 1,000-point scorer vs. South Carolina on Jan. 4.
- ♦ Over past 61 games since the start of last season, has 54 double-figure scoring games (with 21 20-point and four 30-point performances), 16 double-digit board efforts and 15 double-doubles.
- ♦ On final 10-player watch list for Kareem Abdul-Jabbar Award as the top center in the nation.
- ♦ Out indefinitely after suffering right knee sprain 95 seconds into Feb. 18 game agianst No. 13 Kentucky

CAREER HIGHLIGHTS:

ST

19

38

61 9

PF-D

67-2

92-3

73-5

O+R=Tot.-Avg.

56-80=136-4.3

89+184=273-8.0

68+118=186-6.9

108+195=303-6.2 126-7

A TO BL

8 30 45 10

27 74

42 64 41

40 92 68 20 Pts.-Avg.

160-5.0

562-16.5

504-18.7

616-12.6

1226-13.2

- ♦ Second-team All-SEC by coaches and third-team by AP in 2015-16.
- ♦ Only player ranked among the SEC's top-10 in scoring (No. 9),

rebounding (No. 6), FG pct. (No. 5) and FT pct. (No. 10) in 2015-16.

- ♦ Coached by Duane Graves at Bloomfield Hills.
- Tabbed 2014 Michigan Gatorade Player of the Year and named to the All-State "Dream Team" by both the Detroit Free Press and the Detroit News after a standout senior season.

143-198 .526 19-40 .475 .722 2016-17 27-27 789-29.2 171-325 TOTALS 93-63 2396-25.8 440-889 .495 27-56 .482 319-435 .733 213+382=595-6.4 232-10 77 168 147

.496

.451

>OVERALL CAREER STATISTICS

FGs Pct.

57-137 .416

212-427

MP-Avg.

583-18.2

1024-30.1

1260-25.7 214-475

GP-GS

32-2

34-34

2014-15

2015-16

TOTALS 49-33

SEC CAREER STATISTICS MP-Avg. O+R=Tot.-Avg. Pts.-Avg. GP-GS FGs Pct. 3FGs Pct. FTs Pct. PF-D A TO BL ST 322-18.9 .000 5 14 2014-15 17-1 30-76 .395 0-1 31-45 .689 30+44=74-4.4 39-2 16 6 91-5.4 2015-16 18-18 547-30.4 106-238 .445 3-6 .500 64-83 .771 48+101=149-8.3 44-2 14 40 33 4 279-15.5 .484 19 246-17.6 2016-17 14-14 391-27.9 78-161 10-19 .526 80-107 .748 30+50=80-5.7 43-3 21 38 10

175-235

FTs Pct.

46-71 .648

.783

.745

130-166

- ♦ Full Name: Yante Khaaliq Daiyann Maten
- ♦ Birthdate/Birthplace: August 14, 1996 / Pontiac, Mich.
- ♦ Academic Major: Fisheries & Wildlife



2 JORDAN HARRIS

6-4 • 185 • FR. • G • IRON CITY, GA. SEMINOLE COUNTY HIGH SCHOOL

SEASON & CAREER HIGHS

OLAU		illario
CAREER		SEASON
12 Auburn (12/29/16)	POINTS	12 Auburn (12/29/16)
5 S. Carolina (1/4/17)	REBOUNDS	5 S. Carolina (1/4/17)
5 Ga. Tech (12/20/16)	ASSISTS	5 Ga. Tech (12/20/16)
2 Ole Miss (1/11/17)	BLOCKS	2 Ole Miss (1/11/17)
3 Ole Miss (1/11/17)	STEALS	3 Ole Miss (1/11/17)
36 Florida (1/14/17)	MINUTES	36 Florida (1/14/17)
4 Morehouse (11/30/16)	FGs MADE	4 Morehouse (11/30/16)
10 Florida (1/14/17)	FG ATTEMPTS	10 Florida (1/14/17)
2 S. Carolina (2/4/17) 2 Texas (1/28/17) 2 Texas A&M (1/21/17) 2 Auburn (12/29/16) 2 Oakland (12/23/16) 2 Ga. Tech (12/20/16) 2 Morehouse (11/30/16)	3FGs MADE	2 S. Carolina (2/4/17) 2 Texas (1/28/17) 2 Texas A&M (1/21/17) 2 Auburn (12/29/16) 2 Oakland (12/23/16) 2 Ga. Tech (12/20/16) 2 Morehouse (11/30/16)
4 Ole Miss (1/11/17) 4 Ga. Tech (12/20/16)	3FG ATTEMPTS	4 Ole Miss (1/11/17) 4 Ga. Tech (12/20/16)
4 Auburn (12/29/16) 4 UL Lafayette (12/14/16)	FTs MADE	4 Auburn (12/29/16) 4 UL Lafayette (12/14/16)
7 Auburn (12/29/16)	FT ATTEMPTS	7 Auburn (12/29/16)
MISCI	ELLANEOUS	STATS

> GAME-BY-GAME LINESCORES

Opponent		FGs	3FGs	FTs	OR	DR	RB	PF	PT	Α.	то	В	S	MP
at Clemson		DNP												
UNC ASHEVILLE		1-1	1-1	0-0	0	0	0	0	2	0	0	0	0	2
FURMAN		2-3	0-1	0-0	1	1	2	1	4	2	1	0	1	15
vs. G. Wash.		2-2	1-1	0-0	0	0	0	0	5	2	1	0	2	17
vs. Kansas		1-4	0-0	1-2	0	1	1	2	3	2	4	1	1	14
GARDNER-WEBB		2-3	1-2	2-4	0	0	0	2	7	3	1	0	1	12
MOREHOUSE		4-5	2-2	1-2	0	0	0	0	11	4	2	0	1	16
MARQUETTE		0-0	0-0	0-0	0	0	0	1	0	0	2	0	0	2
UL LAFAYETTE	*	0-2	0-0	4-4	1	1	2	0	4	1	2	0	1	8
CHARLESTON SO.	*	2-4	1-2	0-0	1	0	1	0	5	3	1	1	1	17
at Ga. Tech	*	2-4	2-4	0-0	1	3	4	3	6	5	3	0	1	29
at Oakland	*	3-8	2-3	1-2	0	1	1	4	9	2	3	0	2	27
at Auburn	*	3-4	2-3	4-7	0	2	2	4	12	3	2	0	0	24
S. CAROLINA	*	1-4	0-1	1-2	0	5	5	0	3	2	2	0	0	24
MISSOURI	*	1-4	0-2	2-3	0	2	2	2	4	1	2	0	0	16
at Ole Miss	*	2-5	1-4	2-2	2	2	4	1	7	1	4	2	3	18
at Florida	*	3-10	0-2	2-2	1	3	4	5	8	1	2	0	0	36
VANDERBILT	*	2-5	0-3	2-2	0	1	1	2	6	3	2	0	1	21
at Texas A&M	*	2-4	2-2	2-2	0	1	1	1	8	3	6	0	1	28
ALABAMA	*	0-7	0-2	0-0	0	0	0	2	0	1	3	1	0	27
TEXAS		2-3	2-3	0-0	0	2	2	1	6	0	1	0	0	16
at Kentucky		3-5	2-2	1-1	0	2	2	4	9	1	1	0	0	28
at S. Carolina		3-4	2-3	0-0	0	3	3	5	8	2	1	0	0	19
FLORIDA		0-1	0-0	0-0	0	1	1	2	0	2	3	0	0	14
at Tennessee		1-3	0-2	0-0	0	1	1	2	2	0	2	0	0	15
MISS. STATE		0-1	0-0	0-0	0	0	0	0	0	1	1	0	0	5
KENTUCKY	С	NP - In	jury											
at Alabama	С	NP - In	jury											
LSU		NP - In	jury											
AUBURN		1-1	1-1	2-2	0	0	0	1	5	0	0	0	0	6
at Arkansas														

2016-17 Highlights:

- Knocked down his first collegiate shot a 3-pointer from the right wing – with 12:28 left in the second half against UNC Asheville.
- ♦ First career start against UL Lafayette, the 10th Bulldog freshman to get a nod during the last six seasons.
- ♦ Dished out a game-high five assists in a what was then a career-most 29 minutes at Ga. Tech (up from his previous best of 17 MP).
- ♦ Scored a career-best 12 points in SEC opener at Auburn, including vital three-point play that tied game at 70-70.
- ♦ Two blocks and five points in second-half span of 3:37 at Ole Miss.
- ♦ Started 12 straight games before slight illness before Texas game.
- Averaged 22.8 mpg over 15 games from Dec. 20-Feb. 11 ...after averaging 11.6 mpg in UGA's first 10 games.
- ♦ Played five minutes vs. Misssissipi State first single-digit MP since Dec. 14 – and then missed three games due to a bone chip.

CAREER HIGHLIGHTS:

Car.

2

0

Sr.

- ♦ Coached by Kevin Godwin at Seminole County High School.
- ◊ Tabbed Georgia's Class 2A Player of the Year and a four-time All-State honoree, including first-team accolades among Class A public schools as a sophomore in 2014 and in Class 2A as both a

junior and a senior.

- Named first-team All-Georgia by USAToday as a junior, the publication's all-class all-state team.
- ♦ Scored 41 points in 76-71 win over Crawford County in 2015 state title game.
- ♦ SCHS's only three losses in 2014-15 all came to Bainbridge High and current UGA teammate Tyree Crump.

>OVERALL CAREER STATISTICS

GP-GS	MP-Avg.	FGs	Pct.	3FGs	Pct.	FTs	Pct.	O+R=TotAvg.	PF-D	Α	TO	BL	ST	PtsAvg.
2016-17 26-12	457-17.6	43-97	.443	22-46	.478	27-37	.730	7+32=39-1.5	45-2	45	52	5	16	135-5.2
TOTALS 26-12	457-17.6	43-97	.443	22-46	.478	27-37	.730	7+32=39-1.5	45-2	45	52	5	16	135-5.2

So.

SEC CAREER STATISTICS

DOUBLE-DIGIT POINTS:

DOUBLE-DIGIT REBOUNDS:

	GP-GS	MP-Avg.	FGs	Pct.	3FGs	Pct.	FTs	Pct.	O+R=TotAvg.	PF-D	Α	TO	BL	ST	PtsAvg.
2016-17	14-8	281-20.1	22-58	.379	10-27	.370	18-23	.783	3+23=26-1.9	31-2	21	31	3	5	72-5.1
TOTALS	14-8	281-20.1	22-58	.379	10-27	.370	18-23	.783	3+23=26-1.9	31-2	21	31	3	5	72-5.1

- ♦ Full Name: Jordan Ra-quon Harris
- ♦ Birthdate/Birthplace: October 9, 1997 / Blakely, Ga.
- ♦ Academic Major: Undecided



3 JUWAN PARKER

6-4 • 205 • R-JR. • G • TULSA, OKLA. BOOKER T. WASHINGTON HIGH SCHOOL

SEASON & CAREER HIGHS

CAREER		SEASON
17 Vanderbilt (1/17/17) 17 Florida (1/14/17)	POINTS	17 Vanderbilt (1/17/17) 17 Florida (1/14/17)
11 G. Washington (11/21/16	REBOUNDS	11 G. Washington (11/21/16)
5 G. Washington (11/21/16)	ASSISTS	5 G. Washington (11/21/16)
1 8 times, most recent Charleston So. (12/17/16	BLOCKS	1 Charleston So. (12/17/16) 1 Kansas (1/22/16)
3 Gardner-Webb (12/19/13)	STEALS	2 LSU (2/25/17) 2 S. Carolina (2/4/17) 2 Texas (1/28/17) 2 Texas A&M (1/21/17)
40 Florida (1/14/17)	MINUTES	40 Florida (1/14/17)
7 UL Lafayette (12/14/16)	FGs MADE	7 UL Lafayette (12/14/16)
15 UL Lafayette (12/14/16)	FG ATTEMPTS	15 UL Lafayette (12/14/16)
2 S. Carolina (1/4/17)	3FGs MADE	2 S. Carolina (1/4/17)
5 Vanderbilt (1/29/14)	3FG ATTEMPTS	4 Florida (1/14/17) 4 UNC Asheville (11/14/16)
8 Miss. St. (2/14/17)	FTs MADE	8 Miss. St. (2/14/17)
8 Miss. St. (2/14/17) 8 Vanderbilt (1/7/17) 8 Kentucky (3/15/14)	FT ATTEMPTS	8 Miss. St. (2/14/17) 8 Vanderbilt (1/7/17)

MISCELLANEOUS STATS

	ΓI.	3 0.	JI.	JI.	Gai.
DOUBLE-DIGIT POINTS:	0	1	14	-	15
DOUBLE-DIGIT REBOUNDS:	0	0	1	-	1
DOUBLE-DOUBLES:	0	0	0	-	0

3FGs Pct.

8-42 .190

5-24 .208

8-50

21-116

.160

.181

► GAME-BY-GAME LINESCORES

Opponent		FGs	3FGs	FTs	OR	DR	RB	PF	PT	Α	то	В	S	MP
at Clemson	*	3-10	0-3	3-4	3	5	8	3	9	3	0	0	1	28
UNC ASHEVILLE	*	4-12	1-4	0-0	3	4	7	2	9	4	3	0	0	28
FURMAN	*	3-8	0-2	2-2	0	5	5	3	8	4	0	0	0	28
vs. G. Wash.	*	2-7	1-2	4-5	2	9	11	3	9	5	1	0	0	24
vs. Kansas	*	2-9	0-3	1-2	0	4	4	3	5	0	0	1	1	26
GARDNER-WEBB	*	3-7	0-1	1-1	1	2	3	1	7	2	0	0	0	23
MOREHOUSE	D	NP – S	oreness											
MARQUETTE	*	0-5	0-2	0-0	1	6	7	1	0	3	2	0	0	22
UL LAFAYETTE	*	7-15	0-0	0-0	2	1	3	1	14	1	3	0	1	33
CHARLESTON SO.	*	1-4	0-0	4-4	1	8	9	2	6	2	1	1	0	21
at Ga. Tech	*	3-12	0-1	0-0	2	4	6	2	6	1	1	0	1	28
at Oakland	*	5-11	0-1	5-5	0	1	1	3	15	3	5	0	0	27
at Auburn	*	3-7	0-1	4-5	1	3	4	1	10	1	2	0	0	30
S. CAROLINA	*	5-8	2-2	0-0	1	5	6	3	12	2	1	0	0	31
MISSOURI	*	3-6	0-1	5-7	2	4	6	2	11	1	4	0	1	17
at Ole Miss	*	4-10	0-1	4-4	2	7	9	2	12	3	3	0	1	26
at Florida	*	6-13	1-4	4-4	0	7	7	3	17	3	2	0	0	40
VANDERBILT	*	5-10	1-2	6-8	1	5	6	4	17	0	2	0	1	27
at Texas A&M	*	4-10	0-3	0-1	1	6	7	5	8	1	2	0	2	28
ALABAMA	*	4-9	1-4	1-2	1	3	4	5	10	3	1	0	1	28
TEXAS	*	3-8	0-0	3-3	0	3	3	1	9	1	2	0	2	27
at Kentucky	*	2-6	0-1	0-0	0	0	0	5	4	1	2	0	0	23
at S. Carolina	*	3-6	0-0	5-5	0	5	5	2	11	1	5	0	2	30
FLORIDA	*	1-9	0-2	2-2	4	2	6	3	4	1	2	0	0	23
at Tennessee		4-8	1-2	2-2	1	3	4	1	11	3	0	0	0	30
MISS. STATE	*	4-7	0-2	8-8	0	3	3	0	16	0	3	0	0	29
KENTUCKY	*	4-10	0-3	2-2	1	3	4	3	10	1	1	0	0	30
at Alabama	*	3-11	0-0	3-4	0	5	5	2	9	0	2	0	1	31
LSU	*	4-8	0-1	4-4	0	8	8	1	12	2	0	0	2	34
AUBURN	*	4-12	0-2	0-0	1	7	8	1	8	2	2	0	1	29
at Arkansas														

2016-17 Highlights:

- ♦ One point shy of his first double-double against G. Washington.
- ♦ DNP vs. Morehouse to rest sore left Achilles.
- New career highs in virtually every significant stat this season...look at all the bold type to your left.
- ♦ Named to the CoSIDA District 4 Academic All-America team.
- Double-digit scorer 14 of last 22 (and 12 of 17 SEC games)...that after doing so once in first 58 career GPs at UGA.
- ♦ Averaging 9.6 ppg, 5.5 rpg and 1.9 apg., considerably higher than his first two seasons at UGA of 4.4 ppg, 3.3 rpg, 1.0 apg.

CAREER HIGHLIGHTS:

BL ST

4 19

2 11

2 18

Pts.-Avg.

134-4.1

88-4.9

279-9.6

501-6.3

- Redshirted during 2015-16 due to left Achilles injury, originally suffered midway through 2014-15 that required offseason surgery.
- ♦ Did see "action" in Stegeman on Dec. 18, 2015...during graduation.
- Starter for the first 14 games of his sophomore year before missing 15 of the final 19 contests.
- ♦ Named to 2015 NABC Honors Court and SEC Academic Honor Roll.
- Averaged 4.9 ppg and 3.7 rpg in 2014-15, with double-digit points against Colorado and Arkansas
- ♦ Recorded PT in 33 of 34 games as a freshman, scoring a high of 16
 - at Mississippi St.

 Ocached by Shea Seals for his first three
 - Coached by Shea Seals for his first three seasons at BookerT. Washington and by Joe Redmond as a senior.
 - Helped BTWHS to back-to-back Oklahoma 5A state titles in 2010 and 2011.

>SEC CAREER STATISTICS

GP-GS

33-3

2013-14

2014-15 18-14

2016-17 29-28

MP-Avg.

579-17.5

364-20.2

801-27.6

TOTALS 80-45 1744-21.8 165-461

OVERALL CAREER STATISTICS

.384

.358

FGs Pct.

38-130 .292

28-73 .384

99-258

	GP-GS	MP-Avg.	FGs	Pct.	3FGs	Pct.	FTs	Pct.	O+R=TotAvg.	PF-D	Α	TO	BL	ST	PtsAvg.
2013-14	17-1	274-16.1	16-70	.229	4-25	.160	26-33	.788	13+36=49-2.92	22-0	22	11	4	1	62-3.6
2014-15	5-2	62-12.4	6-17	.353	1-6	.167	6-11	.545	2+11=13-2.6	7-0	1	4	1	1	19-3.8
2016-17	17-16	486-28.6	63-150	.420	6-31	.194	50-58	.862	16+76=92-5.4	43-3	25	34	0	12	182-10.7
TOTALS	39-19	822-21.1	85-237	.359	11-62	.177	82-102	.804	31+123=154-3.9	72-3	48	49	5	25	263-6.7

FTs Pct.

50-63 .794

.869

27-36 .750

73-84

150-183 .820

O+R=Tot.-Avg.

19-80=99-3.0

16-51=67-3.7

31+128=159-5.5

PF-D

43-0

31-0

66+259=325-4.1 142-3 107 98

A TO

38 25

15 21

68-3 54 52

- ♦ Full Name: Juwan Howard Parker
- ♦ Birthdate/Birthplace: September 7, 1994 / Tulsa, Okla.
- Academic Major: Management (Dec. 2015 grad). On pace to earn a master's in Sport Management in summer 2017.

0 0 0

2 0 0 0

0 1 0 0



4 CRUMP

6-1 • 180 • FR. • G • BAINBRIDGE, GA. BAINBRIDGE HIGH SCHOOL

SEASON & CAREER HIGHS

CAREER		SEASON
16 Morehouse (11/30/16)	POINTS	16 Morehouse (11/30/16)
3 Tennessee (2/11/17)	REBOUNDS	3 Tennessee (2/11/17)
2 LSU (2/25/17) 2 Vanderbilt (1/7/17)	ASSISTS	2 LSU (2/25/17) 2 Vanderbilt (1/7/17)
_	BLOCKS	-
1 Furman (11/17/16)	STEALS	1 Furman (11/17/16)
16 Tennessee (2/11/17)	MINUTES	16 Tennessee (2/11/17)
4 Auburn (3/1/17) 4 Tennessee (2/11/17) 4 Morehouse (11/30/16)	FGs MADE	4 Auburn (3/1/17) 4 Tennessee (2/11/17) 4 Morehouse (11/30/16)
7 Tennessee (2/11/17)	FG ATTEMPTS	7 Tennessee (2/11/17)
3 Tennessee (2/11/17)	3FGs MADE	3 Tennessee (2/11/17)
5 Tennessee (2/11/17)	3FG ATTEMPTS	5 Tennessee (2/11/17)
6 Morehouse (11/30/16)	FTs MADE	6 Morehouse (11/30/16)
6 Morehouse (11/30/16)	FT ATTEMPTS	6 Morehouse (11/30/16)

MISCELLANEOUS STATS

	rr.	50.	Jr.	or.	Car.
DOUBLE-DIGIT POINTS:	3	-	-	-	3
DOUBLE-DIGIT REBOUNDS:	0	-	-	-	0

Opponent	FGs	3FGs	FTs	OR	DR	RB	PF	PT	Α.	то	В	S	MP
at Clemson	1-3	0-1	0-0	0	0	0	1	2	0	1	0	0	7
UNC ASHEVILLE	0-5	0-4	0-0	0	0	0	0	0	0	0	0	0	6
FURMAN	1-1	0-0	0-0	0	0	0	0	2	0	0	0	1	5
vs. G. Wash.	0-1	0-1	0-0	0	0	0	0	0	1	0	0	0	4
vs. Kansas	0-1	0-1	0-0	1	0	1	0	0	0	0	0	0	3
GARDNER-WEBB	0-4	0-3	3-4	0	0	0	0	3	0	1	0	0	11
MOREHOUSE	4-4	2-2	6-6	0	2	2	1	16	1	3	0	0	13
MARQUETTE	DNP												
UL LAFAYETTE	DNP												
CHARLESTON SO.	1-4	0-1	0-0	1	0	1	0	2	1	1	0	0	10
at Ga. Tech	0-3	0-1	0-0	1	0	1	0	0	1	0	0	0	3
at Oakland	0-1	0-0	0-0	0	0	0	0	0	0	0	0	0	1
at Auburn	0-0	0-0	0-0	0	0	0	0	0	0	0	0	0	0+
S. CAROLINA	DNP												
MISSOURI	0-1	0-1	0-0	0	0	0	0	0	0	0	0	0	2
at Ole Miss	0-1	0-0	0-0	0	0	0	0	0	0	0	0	0	1
at Florida	DNP												
VANDERBILT	0-0	0-0	0-0	0	2	2	0	0	2	1	0	0	2
at Texas A&M	1-1	1-1	0-0	0	0	0	0	3	0	0	0	0	4
ALABAMA	1-2	1-2	3-4	0	0	0	2	6	0	0	0	0	3
TEXAS	0-0	0-0	0-0	0	0	0	0	0	0	0	0	0	4
at Kentucky	0-2	0-1	0-0	0	0	0	1	0	0	1	0	0	3
at S. Carolina	DNP												
FLORIDA	2-5	1-4	0-0	0	2	2	0	5	0	0	0	0	10

▶ GAME-BY-GAME LINESCORES

2016-17 HIGHLIGHTS:

4-7

1-3

0-1

2-4

2-4

4-5

3-5

1-2

0-1

2-3

2-4

2-3

2-2

0-0

0-0

0-0

0-0

0 0 0 0 0

0

0 0 0

1

0 0

0 6 0 0 0

6

2 10

at Tennessee

MISS. STATE

KENTUCKY

at Alabama

AUBURN

at Arkansas

LSU

- ♦ Popped for 14 points on 5-of-9 shooting from the floor and a 4-of-7 effort from 3-point range in exhibition win over Fort Valley State.
- ◊ A perfect shooting night from the field and the line en route to a team-high 16 points against Morehouse
- Logged his first double-digit minutes in SEC play against No. 17 Florida in Athens.
- ♦ Became the 11th freshman to start for UGA over the past six seasons when he got the nod at Tennessee on Feb. 11.
- ♦ Scored 13 points in Knoxville, including five straight in 17 seconds that pushed UGA's lead from one to 70-64 with 2:26 remaining.
- ♦ Over last six games, 10-of-18 (.556) from 3-point range.

CAREER HIGHLIGHTS:

- ♦ Coached by Rickey McCullough at Bainbridge High School.
- ♦ Tabbed second-team All-Georgia by USAToday the publication's all-classification all-state team – as both a junior and a senior.
- Named first-team All-State for Class 4A as a junior and a senior and second-team for Class 5A as a sophomore.
- ♦ Finished his prep career at Bainbridge with 2,209 points, 469 rebounds, 271 assists and 192 steals...averages of 20.3 points, 4.3
 - rebounds, 2.5 assists and 1.8 steals for the Bearcats.
 - All told, scored in double figures in 101 of 109 games played at Bainbridge, with 53 20-point outings, 13 30-point performances, two 40-point contests and one 50-point outburst.

OVERALL CAREER STATISTICS

	GP-GS	MP-Avg.	FGs	Pct.	3FGs	Pct.	FTs	Pct.	O+R=TotAvg.	PF-D	Α	TO	BL	ST	PtsAvg.
2016-17	25-1	144-5.8	24-63	.381	15-41	.366	14-16	.875	3+11=14-0.6	8-0	9	10	0	1	77-3.1
TOTALS	25-1	144-5.8	24-63	.381	15-41	.366	14-16	.875	3+11=14-0.6	8-0	9	10	0	1	77-3.1

SEC CAREER STATISTICS

	GP-GS	MP-Avg.	FGs	Pct.	3FGs	Pct.	FTs	Pct.	O+R=TotAvg.	PF-D	Α	TO	BL	ST	PtsAvg.
2016-17	14-1	77-5.5	17-36	.472	13-27	.481	5-6	.833	0+9=9-0.6	6-0	5	4	0	0	52-3.7
TOTALS	14-1	77-5.5	17-36	.472	13-27	.481	5-6	.833	0+9=9-0.6	6-0	5	4	0	0	52-3.7

- ♦ Full Name: Tyree Quanell Crump
- ♦ Birthdate/Birthplace: September 12, 1997 / Bainbridge, Ga
- ♦ Academic Major: Sport Management Intended

0

0 0

0

0

0

0

0 0 11

0

1 0 0 6

0 1 0 2

0 13

9

0 0

3 5 0

0 5

9

0

FGs 3FGs FTs OR DR RB PF PT A TO B S MP

Opponent

at Kentucky

FLORIDA

at S. Carolina

at Tennessee

MISS. STATE

KENTUCKY

at Alabama

AUBURN

at Arkansas

LSU

1 Kentucky (2/18/17)

6 Missouri (1/7/17)

PF-D

32-0 17 22

9+44=53-1.8 32-0 17 22

A TO

O+R=Tot.-Avg.

9+44=53-1.8



1 Kentucky (2/18/17)

6 Missouri (1/7/17)

GP-GS

29-1

2016-17

TOTALS 29-1

MP-Avg.

311-10.7

311-10.7

5 PAPE DIATTA

6-7 • 220 • JR. • F • DAKAR, SENEGAL COLLEGE OF SOUTHERN IDAHO

SEASON & CAREER HIGHS

	1110110
	SEASON
POINTS	12 Missouri (1/7/17)
REBOUNDS	6 Gardner-Webb (11/25/16)
ASSISTS	3 Texas (1/28/17) 3 Charleston So. (12/17/16)
BLOCKS	1 Missouri (1/7/17) 1 Morehouse (11/30/16) 1 Kansas (1/22/16)
STEALS	2 Auburn (3/1/17)
MINUTES	27 Missouri (1/7/17)
FGs MADE	3 Kentucky (2/18/17) 3 Missouri (1/7/17) 3 Gardner-Webb (11/25/16)
FG ATTEMPTS	6 Kentucky (2/18/17)
	POINTS REBOUNDS ASSISTS BLOCKS STEALS MINUTES FGs MADE

1 Missouri (177717) 1 Charleston So. (12/17/16) 1 UL Lafayette (12/14/16) 1 Gardner-Webb (11/25/16)		1 Missouri (17777) 1 Charleston So. (12/17/16) 1 UL Lafayette (12/14/16) 1 Gardner-Webb (11/25/16)
3 Ga. Tech (12/20/16)	3FG ATTEMPTS	3 Ga. Tech (12/20/16)
5 Missouri (1/7/17)	FTs MADE	5 Missouri (1/7/17)

3FGs MADE

17) FT ATTEMPTS 61 MISCELLANEOUS STATS

	01.	O 1.	oui.
DOUBLE-DIGIT POINTS:	1	-	1
DOUBLE-DIGIT REBOUNDS:	0	-	0

3FGs Pct.

6-23 .261

6-23 .261

Орропені	ı uə	JI US	113	OIL	ווע	IID		<u> </u>					1411
at Clemson	1-2	0-0	0-0	0	1	1	0	2	0	1	0	0	8
UNC ASHEVILLE	0-2	0-0	0-0	0	0	0	0	0	0	0	0	0	4
FURMAN	1-3	0-1	0-0	0	2	2	1	2	0	1	0	0	13
vs. G. Wash.	2-4	0-0	2-3	1	4	5	0	6	1	1	0	0	20
vs. Kansas	0-2	0-2	0-0	1	3	4	1	0	0	1	1	1	17
GARDNER-WEBB	3-4	1-1	2-2	1	5	6	1	9	1	1	0	0	16
MOREHOUSE *	1-3	0-1	0-2	1	2	3	0	2	0	1	1	1	16
MARQUETTE	0-0	0-0	0-0	0	0	0	0	0	0	0	0	0	2
UL LAFAYETTE	2-3	1-1	0-0	0	1	1	1	5	0	0	0	1	13
CHARLESTON SO.	1-1	1-1	0-0	1	2	3	1	3	3	1	0	0	13
at Ga. Tech	0-3	0-3	0-0	0	2	2	0	0	0	1	0	0	4
at Oakland	0-1	0-1	0-0	0	0	0	1	0	0	1	0	0	4
at Auburn	DNP												
S. CAROLINA	1-3	0-0	1-1	0	0	0	3	3	1	0	0	0	16
MISSOURI	3-4	1-2	5-6	0	5	5	3	12	1	1	1	0	27
at Ole Miss	1-1	0-0	2-2	0	3	3	2	4	2	1	0	0	16
at Florida	0-0	0-0	1-2	0	0	0	3	1	1	3	0	0	7
VANDERBILT	0-0	0-0	0-0	0	0	0	0	0	1	1	0	0	4
at Texas A&M	0-1	0-0	0-0	0	0	0	0	0	1	0	0	0	5
ALABAMA	0-0	0-0	2-2	0	1	1	2	2	1	0	0	0	8
TEXAS	0-2	0-1	1-2	0	3	3	3	1	3	0	0	0	15

> GAME-BY-GAME LINESCORES

2016-17 HIGHLIGHTS:

- The first Bulldog off the bench at Clemson, checking in (along with Mike Edwards) at the 15:17 mark of the first half.
- Scored on a stickback that turned into a three-point play with 35 seconds left againt George Washington that pushed the Bulldogs' lead to six.
- ♦ First career start against Morehouse.

Pts.-Avg.

75-2.6

75-2.6

1-2

0-1

2-3

0-1

0-1

3-6

1-1

0-1

1-5

0-1

0-0

1-2

0-1

0-1

1-2

0-0

0-1

0-1

0-0

0-0

0-0

0-0

0-0

2-2

0-0

0-0

3-4

0

0 0 0 0 0 0 0

0

0

0

3 1

0

2 2 2 2

0

0

- ♦ Posted his first career double-figure output with 12 points all in the second half – against Missouri.
- ♦ Popped for nine points in just 11 minutes of action against No. 13 Kentucky in Athens.

CAREER HIGHLIGHTS:

BL ST

5

3 5

- ♦ Coached by Jared Phay at the College of Southern Idaho.
- Named first-team All-Region in 2015-16 after averaging 13.0 points and 8.3 boards.
- \Diamond Coached by Justin Harden at The Rock School, a non-denominational Christian school.
- ♦ As a senior, averaged 11.6 points and 7.6 rebounds for the Lions, who finished 24-13.
- ♦ As a junior, helpedThe Rock to a 33-4 finish and the Sunshine
 - Independent Athletic Association state title.
 - Helped lead Senegal to its first-ever gold medal at the U18 African Championships in 2012.
 - Represented Senegal at the 2013 U19 World Championships and averaged a team-high 14.3 points.

SEC CAREER STATISTICS

OVERALL CAREER STATISTICS

24-60 .400

FGs Pct.

24-60 .400

	GP-GS	MP-Avg.	FGs	Pct.	3FGs	Pct.	FTs	Pct.	O+R=TotAvg.	PF-D	Α	TO	BL	ST	PtsAvg.
2016-17	16-0	166-10.4	13-30	.433	3-11	.273	16-19	.842	4+19=23-1.4	23-0	9	13	1	2	45-2.8
TOTALS	16-0	166-10.4	13-30	.433	3-11	.273	16-19	.842	4+19=23-1.4	23-0	9	13	1	2	45-2.8

FTs Pct.

21-28 .750

21-28 .750

- ♦ Full Name: Pape Sadiaw Ndaiye Diatta
- ♦ Birthdate/Birthplace: July 27, 1994 / Dakar, Senegal
- ♦ Academic Major: International Affairs



13 ETORRION WILRIDGE

6-6 • 220 • SO. • G • BEAUMONT, TEXAS CENTRAL MEDICAL MAGNET HIGH SCHOOL

SEASON & CAREER HIGHS

CAREER		SEASON
8 LSU (2/25/17) 8 Chattanooga (11/13/15)	POINTS	8 LSU (2/25/17)
8 High Point (11/25/15)	REBOUNDS	6 Miss. St. (2/14/17)
4 Miss. St. (2/14/17)	ASSISTS	4 Miss. St. (2/14/17)
2 Auburn (3/1/17) 2 Alabama (2/23/17) 2 Marquette (12/4/16) 2 Ga. Tech (12/19/15) 2 Winthrop (12/8/15)	BLOCKS	2 Auburn (3/1/17) 2 Alabama (2/23/17) 2 Marquette (12/4/16)
2 Kansas St. (12/4/15)	STEALS	1 eight times, most recent S. Carolina (2/4/17)
36 Alabama (2/23/17)	MINUTES	36 Alabama (2/23/17)
3 LSU (2/25/17) 3 Morehouse (11/30/16) 3 Chattanooga (11/13/15)	FGs MADE	3 LSU (2/25/17) 3 Morehouse (11/30/16)
6 LSU (2/25/17)	FG ATTEMPTS	6 LSU (2/25/17)
2 LSU (2/25/17)	3FGs MADE	2 LSU (2/25/17)
5 LSU (2/25/17)	3FG ATTEMPTS	5 LSU (2/25/17)
2 Six times, most recent Auburn (3/1/17)	FTs MADE	2 Auburn (3/1/17) 2 Charleston So. (12/17/16)
6 Winthrop (12/8/15) 6 Chattanooga (11/13/15)	FT ATTEMPTS	4 Charleston So. (12/17/16)

MISCELLANEOUS STATS

	Fr.	So.	Jr.	Sr.	Car.
DOUBLE-DIGIT POINTS:	0	0	-	-	0
DOUBLE-DIGIT REBOUNDS:	0	0	-	-	0

⊳GAME-	3Y- G	ΑM	3 U	/ =	S(O :	3	3					
Opponent	FGs	3FGs	FTs	OR	DR	RB	PF	PT	Α.	го	В	s	MP
at Clemson	1-1	0-0	0-0	0	1	1	1	2	1	2	0	0	11
UNC ASHEVILLE	0-0	0-0	0-0	0	2	2	0	0	3	0	0	0	11
FURMAN	0-0	0-0	0-0	0	0	0	0	0	0	0	0	0	5
vs. G. Wash.	DNP												
vs. Kansas	0-0	0-0	0-0	0	0	0	0	0	0	1	0	0	1
GARDNER-WEBB	1-2	0-1	0-0	0	0	0	3	2	0	1	0	1	11
MOREHOUSE	3-4	1-2	0-1	0	0	0	0	7	1	1	0	1	17
MARQUETTE	2-5	1-3	0-0	1	0	1	1	5	3	0	2	1	23
UL LAFAYETTE	0-2	0-2	0-0	0	2	2	1	0	0	0	0	0	8
CHARLESTON SO.	0-0	0-0	2-4	0	1	1	0	2	1	0	1	1	15
at Ga. Tech	0-1	0-1	0-0	0	0	0	0	0	1	1	0	1	9
at Oakland	0-0	0-0	0-0	0	0	0	0	0	1	0	0	0	6
at Auburn	0-1	0-1	0-0	0	0	0	0	0	0	0	0	0	3
S. CAROLINA	DNP												
MISSOURI	DNP												
at Ole Miss	0-0	0-0	0-0	0	1	1	0	0	0	0	0	0	1
at Florida	2-2	0-0	0-2	0	3	3	0	4	1	0	0	0	17
VANDERBILT	0-0	0-0	0-2	0	0	0	0	0	0	0	1	1	3
at Texas A&M	0-0	0-0	0-0	1	3	4	2	0	2	0	0	0	11
ALABAMA	DNP												
TEXAS	DNP												
at Kentucky	0-0	0-0	0-0	0	2	2	1	0	1	3	1	1	17
at S. Carolina	0-0	0-0	0-0	0	0	0	0	0	0	0	0	1	1
FLORIDA	0-0	0-0	0-0	0	2	2	1	0	1	1	0	0	10
at Tennessee	1-2	1-2	0-0	0	2	2	3	3	0	0	0	0	6
MISS. STATE	÷ 2-2	1-1	0-0	1	5	6	0	5	4	2	1	0	29
KENTUCKY *	⁺ 1-2	0-0	0-0	0	2	2	3	2	2	4	1	0	32
at Alabama	0-1	0-0	0-0	0	2	2	0	0	3	0	2	0	36
LSU ,	· 3-6	2-5	0-2	0	1	1	0	8	2	1	1	0	33
AUBURN	1-3	1-3	2-2	1	1	2	3	5	0	0	2	0	29

2016-17 HIGHLIGHTS:

at Arkansas

- ♦ Career highs for FGs, FGAs, 3FGs and 3FGAs against Morehouse.
- ♦ After four MP in first four SEC games, logged 17 minutes and scored four points and grabbed three boards at No. 23 Florida.
- ♦ First career start against Mississippi State and produced career highs of 29 minutes and four assists and a season-best six boards.
- ♦ Established career-most minutes marks in three consecutive February games 29 vs. MSU, 32 vs. UK and 36 vs. Bama.
- ♦ After averaging 1.3 ppg, 0.6 apg and 9.3 mpg in first 25 games, has more than tripled that to 4.0 ppg, 2.2 apg and 31.8 mpg in last five.

CAREER HIGHLIGHTS:

- ◊ Though a small sample size, produced the best FG percentage of any Bulldog (.552) in 2015-16.
- ♦ Scored eight points in the opener against Chattanooga on Nov. 13, which held up as his season high.
- ◊ Top SEC performance came against No. 25 South Carolina in Athens, with five first-half points to help Georgia build a 33-23 lead.
- ♦ Coached by Robert Lee at Beaumont Central Medical Magnet.
- Helped Central to a combined 111-25 mark and four state tourney bids, including the 4A semis in 2014.
- **OVERALL CAREER STATISTICS** Pts.-Avg. GP-GS MP-Avg. FGs Pct. 3FGs Pct. FTs Pct. O+R=Tot.-Avg. PF-D A TO BL ST 2015-16 33-0 300-9.1 16-29 .552 3-10 .300 8-18 .444 6+39=45-1.4 18-0 20 21 12 2 43-1.3 .500 4-13 .308 4+30=34-1.4 19-0 27 17 12 45-1.8 2016-17 25-4 345-13.8 17-34 7-21 .333 8 33-63 .524 .323 12-31 .387 TOTALS 645-11.1 10+69=79-1.4 37-0 47 38 24 10 10-31 88-1.5
- Named to the second team of USAToday's all-class, All-State team for Texas in 2015, and a two-time first-team All-State honoree by the TABC, in Class 4A as a junior and in Class 5A as a senior.
- Averaged 19.5 points and 12.0 boards as a senior and 22.3 points and 12.1 rebounds as a junior.

SEC CAREER STATISTICS

	GP-GS	MP-Avg.	FGs	Pct.	3FGs	Pct.	FTs	Pct.	O+R=TotAvg.	PF-D	Α	T0	BL	ST	PtsAvg.
2015-16	17-0	116-6.8	4-10	.400	2-4	.500	2-4	.500	3+18=21-1.2	5-0	9	10	4	0	12-0.7
2016-17	14-4	228-16.3	10-19	.526	5-12	.417	2-8	.250	3+24=27-1.9	13-0	16	11	9	3	27-1.9
TOTALS	31-4	344-11.1	14-29	.483	7-16	.438	4-12	.333	6+42=48-1.5	18-0	25	21	13	3	39-1.3

- ◊ Full Name: E'Torrion Le'Derrol Wilridge
- ♦ Birthdate/Birthplace: October 24, 1996 / Beaumont, Texas
- Academic Major: Sport Management Intended



BRANDON YOUNG

5-10 • 160 • SR. • G • ATLANTA, GA. MARIST SCHOOL

SEASON & CAREER HIGHS

ULAUC	IN & CALLELI	HIGHG
CAREER		SEASON
1 Ga. Tech (12/19/15)	POINTS	-
1 UNC Asheville (11/14/16) 1 S. Carolina (1/31/15) 1 LSU (2/6/14)	REBOUNDS	1 UNC Asheville (11/14/16)
1 Robert Morris (12/29/15)	ASSISTS	-
-	BLOCKS	-
-	STEALS	-
3 Auburn (2/6/16) 3 Chattanooga (12/2/13) 3 Nebraska (11/24/13)	MINUTES	2 Auburn (3/1/17) Charleston So. (12/17/16) 2 Morehouse (11/30/16) 2 Gardner-Webb (11/25/16)
-	FGs MADE	-
2 Charleston So. (12/17/16)	FG ATTEMPTS	2 Charleston So. (12/17/16)
-	3FGs MADE	-
	0E0 ATTEMENTO	

1 Charleston So. (12/17/16) 3FG ATTEMPTS 1 Charleston So. (12/17/16)

- 1 S. Carolina (1/31/15)
- 1 Wofford (11/8/13)

1 Ga. Tech (12/19/15) FTs	MADE
----------------------------------	------

1 Ga. Tech (12/19/15) FT ATTEMPTS

MISCELLANEOUS STATS

 DOUBLE-DIGIT POINTS:
 Fr.
 So.
 Jr.
 Sr.
 Car.

 DOUBLE-DIGIT REBOUNDS:
 0
 0
 0
 0
 0

► GAME-BY-GAME LINESCORES													
Opponent	FGs	3FGs	FTs	OR	DR	RB	PF	PT	Α.	то	В	S	MP
at Clemson	DNP												
UNC ASHEVILLE	0-1	0-0	0-0	0	1	1	0	0	0	0	0	0	1
FURMAN	0-0	0-0	0-0	0	0	0	0	0	0	0	0	0	0+
vs. G. Wash.	DNP												
vs. Kansas	DNP												
GARDNER-WEBB	0-0	0-0	0-0	0	0	0	0	0	0	0	0	0	2
MOREHOUSE	0-0	0-0	0-0	0	0	0	0	0	0	0	0	0	2
MARQUETTE	DNP												
UL LAFAYETTE	DNP												
CHARLESTON SO.	0-2	0-1	0-0	0	0	0	0	0	0	0	0	0	2
at Ga. Tech	0-0	0-0	0-0	0	0	0	0	0	0	0	0	0	0+
at Oakland	DNP												
at Auburn	DNP												
S. CAROLINA	DNP												
MISSOURI	DNP												
at Ole Miss	DNP												
at Florida	DNP												
VANDERBILT	DNP												
at Texas A&M	DNP												
ALABAMA	DNP												
TEXAS	DNP												
at Kentucky	DNP												
at S. Carolina	DNP												
FLORIDA	DNP												
at Tennessee	DNP												
MISS. STATE	DNP												
KENTUCKY	DNP												
at Alabama	DNP												
LSU	DNP												
AUBURN	* 0-1	0-0	0-0	0	0	0	0	0	0	0	0	0	2
at Arkansas													

2016-17 HIGHLIGHTS:

- ♦ Saw PT in six of first 11 games...versus 6-of-34 in 2015-16 and 7-of-33 in 2014-15.
- ♦ Logged first career start on Senior Day against Auburn.
- Sports highest GPA of all male senior student-athletes in every sport at UGA.

CAREER HIGHLIGHTS:

- ◊ Named to the National Association of Basketball Coaches (NABC) Honors Court, one of only four SEC players and the only Division I player from the state of Georgia to be recognized.
- ♦ Awarded a scholarship during the Bulldogs' preseason banquet on Nov. 3, 2015.
- ♦ Recipient of the team's Most Inspirational Award for the 2014-15 and 2015-16 campaigns.
- ♦ Logged action in seven outings, including the closing seconds of 2015 NCAA Tournament matchup.
- ♦ Joined team as a walk-on in 2013-14 and saw action in 10 contests.
- ♦ A two-sport standout at Marist coached by Greg McClaire in basketball and by Alan Chadwick in football at Marist.
- ♦ Led the War Eagles to the quarterfinals of the 2012 and 2013 4A state basketball tournaments.
 - Also helped Marist football advance to the quarterfinals of the 4A football playoffs in 2012 as a senior.

OVERALL CAREER STATISTICS

	GP-GS	MP-Avg.	FGs	Pct.	3FGs	Pct.	FTs	Pct.	O+R=TotAvg.	PF-D	Α	TO	BL	ST	PtsAvg.
2013-14	10-0	12-1.2	0-3	.000	0-1	.000	0-0	.000	0-1=1-0.1	0-0	0	1	0	0	0-0.0
2014-15	7-0	5-0.7	0-2	.000	0-1	.000	0-0	.000	0-1=1-0.1	0-0	0	0	0	0	0-0.0
2015-16	6-0	7-1.2	0-2	.000	0-0	.000	1-2	.500	0+0=0-0.0	1-0	1	2	0	0	1-0.2
2016-17	7-1	9-1.3	0-4	.000	0-1	.000	0-0	.000	0+1=1-0.1	0-0	0	0	0	0	0-0.0
TOTALS	30-1	33-1.1	0-11	.000	0-3	.000	1-2	.500	0+3=3-0.1	1-0	1	3	0	0	1-0.0
			7		700	1000	,								

SEC CAREER STATISTICS

	GP-GS	MP-Avg.	FGs	Pct.	3FGs	Pct.	FTs	Pct.	O+R=TotAvg.	PF-D	Α	TO	BL	ST	PtsAvg.
2013-14	5-0	3-0.6	0-1	.000	0-0	.000	0-0	.000	0+1=1-0.2	0-0	0	1	0	0	0-0.0
2014-15	2-0	3-1.5	0-2	.000	0-1	.000	0-0	.000	0+1=1-0.5	0-0	0	0	0	0	0-0.0
2015-16	3-0	5-1.7	0-1	.000	0-0	.000	0-0	.000	0+0=0-0.0	0-0	0	2	0	0	0-0.0
2016-17	1-1	2-2.0	0-1	.000	0-0	.000	0-0	.000	0+0=0-0.0	0-0	0	0	0	0	0-0.0
TOTALS	11-1	13-1.2	0-5	.000	0-1	.000	0-0	.000	0+2=2-0.2	0-0	0	3	0	0	0-0.0
-0.0			• .		• •		• •			• •	0	3	0	0	

- ♦ Full Name: Brandon Howard Young
- ♦ Birthdate/Birthplace: July 12, 1994 / Atlanta, Ga.
- ♦ Academic Major: Management



6-8.5 • 230 • R-SR. • F • NEWNAN, GA. **LANDMARK CHRISTIAN SCHOOL**

SFASON & CARFFR HIGHS

SEAS	UN & CAREER	เทเนทอ
CAREER		SEASON
7 Arkansas (1/23/16) 7 Missouri (1/6/16) 7 Kentucky (2/3/15)	POINTS	4 Gardner-Webb (11/25/16)
10 Missouri (1/20/16)	REBOUNDS	4 Oakland (12/23/16)
2 Baylor (1/30/16)	ASSISTS	-
2 Arkansas (1/23/16) 2 Winthrop (12/8/15) 2 Kansas St. (12/4/15)	BLOCKS	-
2 Miss. State (2/13/16) 2 Missouri (1/20/16) 2 Clemson (12/22/15)	STEALS	1 Florida (1/14/17) 1 Charleston So. (12/17/16)
29 Arkansas (1/23/16)	MINUTES	14 Charleston So. (12/17/16)
3 Missouri (1/6/16) 3 Robert Morris (12/29/15) 3 Ga. Tech (12/19/15)	FGs MADE	1 Ole Miss (1/11/17) 1 Missouri (1/7/17) 1 Auburn (12/29/16) 1 Gardner-Webb (11/25/16)
8 Missouri (1/6/16)	FG ATTEMPTS	2 Missouri (1/7/17) 2 Gardner-Webb (11/25/16)
2 Kentucky (2/3/15)	3FGs MADE	-
3 Kentucky (2/3/15)	3FG ATTEMPTS	1 Alabama (2/23/17) 1 Oakland (12/23/16) 1 Morehouse (11/30/16) 1 Gardner-Webb (11/25/16) 1 G. Washington (11/21/16)
3 Arkansas (1/23/16)	FTs MADE	2 Gardner-Webb (11/25/16)
3 Arkansas (1/23/16)	FT ATTEMPTS	2 Auburn (12/29/16) 2 Gardner-Webb (11/25/16)

MISCELLANEOUS STATS

Fr. So. Jr. Sr. Car. **DOUBLE-DIGIT REBOUNDS:**

> GAME-BY-GAME L	LINESCORES
------------------	------------

Opponent	FGs	3FGs	FTs	OR	DR	RB	PF	PT	Α.	TO	В	S	MP
at Clemson	0-0	0-0	0-0	0	2	2	1	0	0	1	0	0	5
UNC ASHEVILLE	0-0	0-0	0-0	0	2	2	1	0	0	0	0	0	8
FURMAN	0-0	0-0	0-0	0	0	0	1	0	0	0	0	0	2
vs. G. Wash.	0-1	0-1	0-0	1	0	1	4	0	0	0	0	0	10
vs. Kansas	0-0	0-0	0-0	0	1	1	0	0	0	0	0	0	4
GARDNER-WEBB	1-2	0-1	2-2	0	1	1	4	4	0	0	0	0	12
MOREHOUSE	0-1	0-1	0-0	0	1	1	2	0	0	0	0	0	13
MARQUETTE	0-0	0-0	0-0	0	0	0	1	0	0	0	0	0	2
UL LAFAYETTE	0-1	0-0	0-0	0	0	0	1	0	0	0	0	0	7
CHARLESTON SO.	0-0	0-0	0-0	2	0	2	1	0	0	0	0	1	14
at Ga. Tech	0-1	0-0	0-0	1	2	3	1	0	0	0	0	0	3
at Oakland	0-1	0-1	0-0	1	3	4	1	0	0	0	0	0	10
at Auburn	1-1	0-0	0-2	1	1	2	1	2	0	0	0	0	7
S. CAROLINA	0-1	0-0	0-0	0	0	0	0	0	0	0	0	0	3
MISSOURI	1-2	0-0	1-1	0	0	0	0	3	0	1	0	0	7
at Ole Miss	1-1	0-0	0-0	0	0	0	3	2	0	0	0	0	11
at Florida	0-0	0-0	0-0	0	0	0	0	0	0	0	0	1	6
VANDERBILT	0-1	0-0	0-0	0	0	0	1	0	0	0	0	0	<u>6</u> 5
at Texas A&M	DNP - III	ness											
ALABAMA	0-0	0-0	0-0	0	0	0	0	0	0	0	0	0	3
TEXAS	0-1	0-0	0-0	1	0	1	1	0	0	0	0	0	3
at Kentucky	DNP												
at S. Carolina	DNP												
FLORIDA	0-0	0-0	0-0	0	3	3	1	0	0	0	0	0	5
at Tennessee	0-0	0-0	0-0	0	1	1	3	0	0	0	0	0	5
MISS. STATE	0-1	0-0	0-0	0	0	0	2	0	0	1	0	0	5 3 6
KENTUCKY	0-0	0-0	0-0	0	0	0	3	0	0	0	0	0	6
at Alabama	0-1	0-1	0-0	0	0	0	1	0	0	0	0	0	4
LSU	0-1	0-0	0-0	1	0	1	0	0	0	0	0	0	4
AUBURN	* 0-0	0-0	0-0	0	0	0	0	0	0	0	0	0	3
at Arkansas													

2016-17 HIGHLIGHTS:

- ♦ Current vice chair of the SEC Men's Basketball Leadership Council.
- ♦ Three rebounds in just three MP at Ga. Tech.
- ♦ Missed the Texas A&M game due to a stomach ailment.

GEORGIA HIGHLIGHTS:

- ♦ In 2016, named to the SEC Academic Honor Roll for fourth time.
- ♦ Played in all 34 games, with 14 starts, as a junior and averaged 2.1 points, 2.7 boards and 15.7 minutes of PT.
- ◊ 20 MP once in 42 games as a freshmen and sophomore, did so in 11 outings as a junior.
- ♦ Second career start at No. 1 Kentucky on Feb. 3 where he scored a career-high seven points.
- ♦ Played in 13 games in 2013-14 and an unexpected starter at Auburn.
- ♦ Practiced with the Bulldogs throughout 2012-13 swhile redshirting.
- ♦ Coached by Raymond McCallister at Landmark Christian.
- ♦ Earned first-team Class A All-State honors from the Georgia Sports Writers Association as a senior in 2012.

PERSONAL:

◊ Full Name: Houston Willis Kessler

OVERALL CAREER STATISTICS

	GP-GS	MP-Avg.	FGs	Pct.	3FGs	Pct.	FTs	Pct.	O+R=TotAvg.	PF-D	Α	TO	BL	ST	PtsAvg.
2013-14	13-1	26-2.0	1-5	.200	1-3	.333	0-0	.000	2-5=7-0.5	5-0	1	0	0	0	3-0.2
2014-15	29-1	181-6.2	9-26	.346	3-9	.333	5-10	.500	10-17=27-0.9	22-0	0	9	4	2	26-0.9
2015-16	34-14	535-15.7	30-81	.370	2-21	.095	9-15	.600	38+55=93-2.7	69-1	9	23	13	10	71-2.1
2016-17	27-1	165-6.1	4-17	.235	0-5	.000	3-5	.600	8+17=25-0.9	34-0	0	3	0	2	11-0.4
TOTALS	103-17	907-8.8	44-129	.341	6-38	.158	17-30	.567	58+94=152-1.5	130-1	10	35	17	14	111-1.1

		5/:1:13	477 5	ЭЦА)								
	GP-GS	MP-Avg.	FGs	Pct.	3FGs	Pct.	FTs	Pct.	O+R=TotAvg.	Α	TO	BL	ST	PF-D	PtsAvg.
2013-14	9-1	14-1.6	1-3	.333	1-3	.333	0-0	.000	0+4=4-0.4	4-0	0	0	0	0	3-0.3
2014-15	15-1	121-8.1	7-15	.467	3-8	.375	3-6	.500	4+11=15-1.0	12-0	0	1	3	1	20-1.3
2015-16	18-4	262-14.6	12-42	.286	1-10	.100	4-8	.500	20+23=43-2.4	30-1	2	13	7	8	29-1.6
2016-17	14-1	72-5.1	3-9	.333	0-1	.000	1-3	.333	2+5=7-0.5	15-	0 (2	0	1	7-0.5
TOTALS	56-7	469-8.4	23-69	.333	5-22	.227	8-17	.471	26+43=69-1.2	61-	1 2	2 16	10	10	59-1.1

- ♦ Birthdate/Birthplace: January 19, 1994 / Augusta, Ga.
- ♦ Son of former Bulldog Chad Kessler, who played at UGA from 1983-87, was a Academic All-American and fifth-round draft pick of the Clippers in 1987.
- ♦ Also the nephew of Alec Kessler, UGA's No. 2 career scoring leader, a 1990 All-American, three-time Academic All-American and 1990 NBA Lottery Pick (10th overall by Houston).
- ♦ Academic Major: Economics (graduated in May 2016), currently pursuring a second major in Finance



6-6 • 210 • SR. • F • BOONEVILLE, MISS. **BOONEVILLE HIGH SCHOOL**

SEASON & CAREER HIGHS

CAREER		SEASON
15 Morehouse (11/30/16)	POINTS	15 Morehouse (11/30/16)
8 Miss. State (3/10/16)	REBOUNDS	5 Auburn (12/29/16) 5 UNC Asheville (11/14/16)
7 Robert Morris (12/29/15)	ASSISTS	4 Charleston So. (12/17/16)
2 S. Carolina (3/3/16) 2 High Point (11/25/16)	BLOCKS	1 Vanderbilt (1/17/17) 1 Furman (1/17/16) 1 Clemson (11/11/16)
2 Florida (2/16/16) 2 Murray St. (11/20/15) 2 Chattanooga (11/13/15)	STEALS	1 Texas A&M (1/21/17) 1 Ga. Tech (12/20/16) 1 UNC Asheville (11/14/16)
35 Chattanooga (11/13/15)	MINUTES	22 Morehouse (11/30/16)
5 Morehouse (11/30/16)	FGs MADE	5 Morehouse (11/30/16)
8 High Point (11/25/16)	FG ATTEMPTS	6 Morehouse (11/30/16)
4 Morehouse (11/30/16)	3FGs MADE	4 Morehouse (11/30/16)
5 Morehouse (11/30/16) 5 High Point (11/25/16)	3FG ATTEMPTS	5 Morehouse (11/30/16)
2 Nine times, most recent Alabama (1/25/17)	FTs MADE	2 Alabama (1/25/17) 2 Charleston So. (12/17/16)
4 Seton Hall (11/28/15)	FT ATTEMPTS	2 Alabama (1/25/17) 2 Charleston So. (12/17/16) 2 UNC Asheville (11/14/16)

MISCELLANEOUS STATS

	Fr.	So.	Jr.	Sr.	Car.
DOUBLE-DIGIT POINTS:	0	0	1	1	2
DOUBLE-DIGIT REBOUNDS:	0	0	0	0	0

3FGs Pct.

> 2-4 .500

2-9

14-48

7-18 .389

25-79 .316

.222

.292

⊳GAME-	BY-C	MΑ	3 U	IJΞ	50	\mathbb{O}	3	3					
Opponent	FGs	3FGs	FTs	OR	DR	RB	PF	PT	Α.	то	В	s	MP
at Clemson	* 0-1	0-0	0-0	0	1	1	1	0	1	0	1	0	17
UNC ASHEVILLE	1-3	0-1	1-2	2	3	5	0	3	0	0	0	1	14
FURMAN	0-0	0-0	0-0	0	0	0	2	0	0	0	1	0	5
vs. G. Wash.	DNP – II	Iness											
vs. Kansas	0-0	0-0	0-0	0	0	0	0	0	0	0	0	0	1
GARDNER-WEBB	0-1	0-0	0-0	0	2	2	1	0	2	0	0	0	8
MOREHOUSE	5-6	4-5	1-1	0	3	3	2	15	0	1	0	0	22
MARQUETTE	1-5	0-2	0-1	0	2	2	3	2	1	0	0	0	21
UL LAFAYETTE	2-4	0-2	0-0	0	2	2	2	4	1	0	0	0	18
CHARLESTON SO.	1-1	1-1	2-2	0	0	0	2	5	4	1	0	0	15
at Ga. Tech	2-3	0-1	0-0	1_	1	2	3	4	0	0	0	1	5
at Oakland	0-0	0-0	0-0	1_	0	1	1_	0	0	0	0	0	10
at Auburn	1-3	1-2	0-0	1_	4	5	2	3	2	0	0	0	21
S. CAROLINA	0-1	0-1	0-0	0	4	4	1_	0	0	0	0	0	7
MISSOURI	0-1	0-1	0-0	0	2	2	2	0	1	0	0	0	10
at Ole Miss	0-0	0-0	0-1	0	1	1	1_	0	1	0	0	0	7
at Florida	0-0	0-0	0-0	0	1	1	0	0	0	0	0	0	3
VANDERBILT	0-0	0-0	0-0	0	2	2	4	0	0	0	1	0	18
at Texas A&M	1-1	1-1	0-0	0	2	2	2	3	0	0	0	1	13
ALABAMA	0-0	0-0	2-2	1_	0	1	1	2	0	0	0	0	7
TEXAS	DNP												
at Kentucky	0-0	0-0	0-0	0	0	0	0	0	1	0	0	0	7
at S. Carolina	DNP												
FLORIDA	0-0	0-0	0-0	0	0	0	1	0	0	0	0	0	1
at Tennessee	0-0	0-0	0-0	0	0	0	0	0	0	0	0	0	4
MISS. STATE	DNP												
KENTUCKY	0-0	0-0	0-0	0	0	0	0	0	0	0	0	0	1
at Alabama	0-0	0-0	0-0	0	0	0	0	0	0	0	0	0	3
LSU	0-0	0-0	0-0	0	0	0	3	0	0	0	0	0	0+
AUBURN	* 0-1	0-1	0-0	0	0	0	0	0	0	0	0	0	3
at Arkansas													

2016-17 HIGHLIGHTS:

- ♦ Starter at the '3' spot for both the Fort Valley State (exhibition) and Clemson contests.
- ♦ Lost about 16 pounds from a stomach ailment at the CBE Classic.
- ♦ Career-high 15 points in season-most 15 minutes vs. Morehouse.
- ♦ Scored on back-to-back dunks against Georgia Tech in a span of 58 second-half seconds, pushing UGA's lead to a double-digit advantage it enjoyed for all but 2:21 of the final 15:59.

CAREER HIGHLIGHTS:

- ♦ Started 10 of 34 games played in 2015-16, getting the nod for the first seven games and the initial three outings of February.
- ♦ Finished third on the team with 48 assists and sported an extremely efficient 2.29 assist-to-turnover ratio.
- ♦ In 2014-15, earned increased playing time in Dec. until suffering broken left wrist in the first half of SEC opener vs. Arkansas on Jan. 6. Underwent surgery on Jan. 8 and missed 10 games.
- ♦ Returned and earned first career start on Feb. 21 at Alabama and remained in starting five for six of the final eight games.
- ♦ Secured playing time in 21 contests in 2013-14, with most productive outing at Mississippi State.
 - ♦ Coached by Michael Smith at Booneville.
 - ♦ Named to five-player first-team All-State squad by the Jackson Clarion-Ledger as a senior.
 - ♦ Helped Booneville to the 3A state title as a sophomore in 2011 and runner-up finishes in 2012 and 2013.

70-171 SEC CAREER STATISTICS

MP-Avg.

251-11.4

657-19.3

241-9.3

80-3.8

GP-GS

21-0

22-6

26-2

TOTALS 103-18 1229-11.9

2013-14

2014-15

2016-17

2015-16 34-10

OVERALL CAREER STATISTICS

9-17 .529

.419

.370

.409

FGs Pct.

13-31

34-92

14-31 .452

	GP-GS	MP-Avg.	FGs	Pct.	3FGs	Pct.	FTs	Pct.	O+R=TotAvg.	PF-D	A	TO	BL	ST	PtsAvg.
2013-14	12-0	42-3.5	7-10	.700	1-2	.500	2-2	1.000	4+4=8-0.7	7-0	1	1	1	2	17-1.4
2014-15	7-4	92-13.1	5-11	.455	2-4	.500	2-5	.400	3+10=13-1.9	11-0	2	3	1	3	14-2.0\
2015-16	18-3	325-18.1	19-50	.380	7-22	.318	1-4	.250	14+37=51-2.8	41-0	18	12	7	10	46-2.6
2016-17	15-1	105-7.0	2-7	.286	2-6	.333	2-3	.667	2+16=18-1.2	17-0	5	0	1	1	8-0.5
TOTALS	52-8	564-10.8	33-78	.423	12-34	.353	7-14	.500	23+67=90-1.7	76-0	26	16	10	16	85-1.6

FTs Pct.

4-6 .667

8-13 .615

8-14 .571

6-9 .667

26-42 .619 O+R=Tot.-Avg.

8-7=15-0.7

9-24=33-1.5

6+30=36-1.4 34-0

49+131=180-1.7 132-1

26+70=96-2.8

PF-D

10-0

27-0 8 7 4 6

61-1

A TO

3 1 1

48 21 14

14 2

73 31

BL ST

3 3

19

PERSONAL:

Pts.-Avg.

24-1.1

36-1.6

90-2.6

41-1.6

191-1.9

- ♦ Full Name: Kenneth Paul Geno III
- ♦ Birthdate/Birthplace: June 25, 1995 / Booneville, Miss.
- ♦ Academic Major: Communication Studies



30 J.J. FRAZIER

5-10 • 155 • SR. • G • GLENNVILLE, GA. FAITH BAPTIST CHRISTIAN SCHOOL

SEASON & CAREER HIGHS

CAREER		SEASON
37 Miss. St. (1/24/15)	POINTS	36 Kentucky (2/18/17)
11 Seton Hall (12/21/14)	REBOUNDS	8 Florida (2/7/17)
11 Baylor (1/30/16)	ASSISTS	8 LSU (2/25/17)
2 Ga. Tech (11/14/14)	BLOCKS	1 Kentucky (2/18/17) 1 Ole Miss (1/11/17) 1 Morehouse (11/30/16)
5 Four times, most recent Missouri (1/7/17)	STEALS	5 Missouri (1/7/17) 5 Auburn (12/29/16)
45 Mercer (12/17/14)	MINUTES	41 Kentucky (1/31/17) 41 Florida (1/14/17)
12 Miss. St. (1/24/15)	FGs MADE	11 Kentucky (2/18/17) 11 Tennessee (2/11/17)
22 Kentucky (2/18/17) 22 Florida (1/14/17)	FG ATTEMPTS	22 Kentucky (2/18/17) 22 Florida (1/14/17)
7 Miss. St. (1/24/15)	3FGs MADE	5 Auburn (3/1/17)
10 Florida (1/14/17) 10 LSU (1/26/16)	3FG ATTEMPTS	10 Florida (1/14/17)
12 Kentucky (2/18/17) 12 Alabama (3/5/16) 12 Auburn (2/24/16)	FTs MADE	12 Kentucky (2/18/17)
16 Auburn (2/24/16)	FT ATTEMPTS	15 Kentucky (2/18/17)

MISCELLANEOUS STATS

	Fr.	So.	Jr.	Sr.	Car.
DOUBLE-DIGIT POINTS:	3	15	27	27	72
DOUBLE-DIGIT REBOUNDS:	0	1	1	0	2
DOUBLE-DIGIT ASSISTS:	0	0	1	0	1
DOUBLE-DOUBLES:	0	0	2	0	2
20-POINT GAMES:	0	2	12	11	25
30-POINT GAMES:	0	1	1	2	4

3FGs Pct.

23-71 .324

50-127

76-197

53-167

.394

.386

.317

.359

► GAME-BY-GAME LINESCORES

Opponent		FGs	3FGs	FTs	OR	DR	RB	PF	PT	Α.	ΓO	В	S	MP
at Clemson	*	5-13	1-3	0-0	0	1	1		11	5	4	0	2	33
UNC ASHEVILLE	*	5-10	3-5	5-5	0	5	<u>-</u>	1	18	6	3	0	1	33
FURMAN	*	7-13	4-9	10-11	0	2	2	3	28	1	1	0	1	34
vs. G. Wash.	*	5-13	2-6	6-7	0		5	1	18	3	2	0	2	35
vs. Kansas	*	1-10	0-6	0-0	0	4	4	1	2	2	3	0	0	33
GARDNER-WEBB	*	3-6	1-3	3-4	0	3	3	2	10	6	1	0	4	28
MOREHOUSE	*	3-12	0-5	0-0	0	4	4	3	6	5	2	1	2	24
MARQUETTE	*	7-15	4-6	4-4	1	4	5	1	22	7	1	0	3	37
UL LAFAYETTE	*	6-18	1-7	2-3	0	3	3	3	15	6	5	0	1	33
CHARLESTON SO.	*	4-12	2-9	4-4	0	3	3	2	14	5	1	0	1	24
at Ga. Tech	*	5-13	1-6	4-4	0	1	1	2	15	2	4	0	1	31
at Oakland	*	7-18	3-9	5-5	0	1	1	2	22	4	3	0	1	33
at Auburn	*	9-16	0-2	9-10	0	3	3	3	27	5	2	0	5	35
S. CAROLINA	*	3-10	1-6	9-10	0	5	5	3	16	4	6	0	2	34
MISSOURI	*	6-12	0-2	4-5	0	3	3	3	16	4	2	0	5	36
at Ole Miss	*	5-12	3-7	4-4	0	3	3	3	17	2	2	1	2	32
at Florida	*	10-22	3-10	2-3	2	2	4	4	25	5	2	0	4	41
VANDERBILT	*	4-11	3-6	4-6	1	5	6	0	15	5	0	0	2	33
at Texas A&M	*	3-11	1-3	4-4	1	4	5	1	11	5	3	0	0	36
ALABAMA	*	2-9	0-5	0-0	0	0	0	4	4	3	1	0	2	38
TEXAS	*	5-16	0-6	4-4	0	2	2	0	14	3	2	0	1	37
at Kentucky	*	8-21	3-4	4-5	1	2	3	5	23	5	3	0	3	41
at S. Carolina	*	5-11	1-1	7-8	0	3	3	4	18	5	5	0	2	36
FLORIDA	*	5-13	2-5	6-9	1	7	8	2	18	3	2	0	2	38
at Tennessee	*	11-19	2-7	5-6	2	2	4	1	29	6	2	0	2	39
MISS. STATE	*	4-11	3-6	6-6	0	5	5	1	17	6	2	0	1	38
KENTUCKY	*	11-22	2-7	12-15	0	3	3	3	36	3	2	1	2	35
at Alabama	*	10-17	1-4	7-10	0	3	3	2	28	1	1	0	2	37
LSU	*	9-18	1-3	10-11	1	2	3	4	29	8	2	0	1	36
AUBURN	*	9-19	5-9	8-8	0	6	6	1	31	5	3	0	3	38
at Arkansas														

2016-17 Highlights:

- ♦ Named consensus preseason first-team All-SEC.
- Became UGA's career record holder for FT percentage at Ga. Tech. Bested Jerry Eppling's 82.2 percent. Frazier now at 83.0 percent.
- ♦ Named SEC and National Player of the Week on Feb. 27.
- ◊ Joined UGA's top-10 assists and steals career leaders at S. Carolina and points versus Kentucky in Athens. One of three Bulldogs – along with Vern Fleming and Sundiata Gaines – on all three.
- Against Auburn, became first Bulldog ever with 50 3-pointers and 100 assists three times.
- ♦ Posted 20-point second halves in three of last six games 20 at Tennessee, 22 vs. No. 13 Kentucky and 21 against Auburn.
- ♦ Leads league in PT overall (34.6 mpg) and in SEC play (36.6 mpg).
- ♦ Averaging 21.2 ppg in SEC play, third-best in the league.

CAREER HIGHLIGHTS:

BL ST

3 15

5 37

4 49

3 60

Pts.-Avg.

111-3.7

304-9.5

573-16.9

555-18.5

15 161 1543-12.2

- ♦ Tabbed second-team All-SEC by coaches and third-team by the AP.
- ♦ Named All-SECTourney, the only player not in the final selected.
- Ranked in the SEC's top-10 in a league-high eight stats basically everything but blocks, boards and FG pct.
- ♦ Played in 32 of 33 games in 2014-15, missing date with South Caro
 - lina after concussion and fracture of the orbital bone in the Feb. 14 Auburn game.
 - ♦ Exploded for 37 points at Mississippi State, the most by an SEC player in 2014-15.
 - Increased contributions during SEC play as a freshman, including a season-high 21 MP in SECTourney win over Ole Miss.
 - ♦ Coached by Matt Sellars at Faith Baptist, averaging 26.5 ppg as a senior.

>SEC CAREER STATISTICS

GP-GS

2013-14 30-0

2014-15 32-16

2015-16 34-29

2016-17 30-30

MP-Avg.

317-10.6

943-29.5

1090-32.1

1038-34.6 177-423

TOTALS 126-75 3388-26.9 465-1145 .406 202-562

OVERALL CAREER STATISTICS

FGs Pct.

.396

.410

.418

35-98 .357

84-212

169-412

	GP-GS	MP-Avg.	FGs	Pct.	3FGs	Pct.	FTs	Pct.	O+R=TotAvg.	PF-D	Α	TO	BL	ST	PtsAvg.
2013-14	18-0	177-9.8	17-55	.309	12-42	.286	10-13	.769	0+17=17-0.9	20-0	16	10	3	8	56-3.1
2014-15	17-11	520-30.6	49-123	.398	31-72	.431	51-65	.785	14+52=66-3.9	37-0	58	29	1	19	180-10.6
2015-16	18-18	595-33.1	89-217	.410	42-102	.412	82-102	.804	10+80=90-5.0	52-2	74	27	1	31	302-16.8
2016-17	17-17	623-36.6	114-254	.449	31-87	.356	101-120	.842	9+58=67-3.9	44-1	75	40	2	40	360-21.2
TOTALS	70-46	1915-27.4	269-649	.414	116-303	.383	244-300	.813	33+207=240-3.4	153-3	223	106	7	98	898-12.8

FTs Pct.

18-27 .667

86-104 .827

159-193 .824

.865

.830

148-171

411-495

O+R=Tot.-Avg.

23-100=123-3.8

17+138=155-4.6

2-34=36-1.2

PF-D

10+96=106-3.5 70-2 130 72

52+368=420-3.3 276-5 412 195

A TO

42-0 27 18

72-1 104 49

92-2 151 56

- ♦ Full Name: James Frazier, Jr.
- Savannah, Ga.
 September 19, 1995 /
- ♦ Academic Major: Sport Management



6-9 • 225 • SO. • F • WESTLAND, MICH. **JOHN GLENN HIGH SCHOOL**

SEASON & CAREER HIGHS

0=/ 100		1110110
CAREER		SEASON
14 Oakland (12/1/15)	POINTS	11 Marquette (12/4/16)
8 Morehouse (11/30/16) 8 Auburn (2/24/16) 8 Murray St. (11/20/15)	REBOUNDS	8 Morehouse (11/30/16)
3 Morehouse (11/30/16)	ASSISTS	3 Morehouse (11/30/16)
3 Clemson (12/22/15)	BLOCKS	2 Tennessee (2/11/17)
2 Gardner-Webb (11/25/16)	STEALS	2 Gardner-Webb (11/25/16)
34 Kentucky (2/18/17)	MINUTES	34 Kentucky (2/18/17)
7 Oakland (12/1/15)	FGs MADE	4 Kentucky (2/18/17) 4 Marquette (12/4/16)
8 Oakland (12/1/15)	FG ATTEMPTS	6 Kentucky (2/18/17) 6 Gardner-Webb (11/25/16)
-	3FGs MADE	-

3FGS WADE

1 Kansas (1/22/16)	3FG ATTEMPTS	1 Kansas (1/22/16
--------------------	--------------	-------------------

4 LSU (2/25/17)	
4 Gardner-Webb (11/25/16	1

FTs MADE 4 LSU (2/25/17) 4 Gardner-Webb (11/25/16)

6 Kentucky (2/18/17) 6 Baylor (1/30/16)

6 Texas A&M (1/16/16)

FT ATTEMPTS

6 Kentucky (2/18/17)

MISCELLANEOUS STATS

	rr.	50.	Jr.	or.	Car.
DOUBLE-DIGIT POINTS:	1	3	-	-	4
DOUBLE-DIGIT REBOUNDS:	0	0	-	-	0

▶ GAME-BY-GAME LINESCORES

Opponent	FGs	3FGs	FTs	OR	DR	RB	PF	PT	Α.	го	В	S	MP
at Clemson	2-5	0-0	0-2	2	3	5	3	4	1	1	1	1	21
UNC ASHEVILLE	0-0	0-0	0-0	0	2	2	2	0	0	2	0	1	18
FURMAN	3-5	0-0	2-2	1	6	7	1	8	0	2	0	0	28
vs. G. Wash.	3-3	0-0	2-3	1	1	2	4	8	0	0	0	0	16
vs. Kansas	0-3	0-1	3-4	2	2	4	1	3	0	1	0	1	24
GARDNER-WEBB	3-6	0-0	4-4	0	5	5	2	10	0	2	0	2	17
MOREHOUSE	1-2	0-0	1-4	1	7	8	0	3	3	1	0	0	20
MARQUETTE	4-5	0-0	3-4	1	2	3	4	11	1	0	0	0	20
UL LAFAYETTE	1-3	0-0	0-0	0	3	3	3	2	0	1	0	1	11
CHARLESTON SO.	1-2	0-0	1-2	3	3	6	1	3	1	4	0	0	13
at Ga. Tech	0-2	0-0	0-0	1	2	3	1	0	0	0	0	0	16
at Oakland	2-4	0-0	0-0	3	3	6	3	4	0	0	0	1	19
at Auburn	0-0	0-0	2-2	0	3	3	4	2	1	3	0	1	16
S. CAROLINA	1-2	0-0	2-2	1	2	3	0	4	0	0	0	0	19
MISSOURI	1-1	0-0	0-2	0	3	3	2	2	0	4	1	0	15
at Ole Miss	1-3	0-0	2-2	0	3	3	4	4	0	0	1	0	16
at Florida	0-0	0-0	0-0	1	2	3	3	0	0	1	0	0	19
VANDERBILT	1-5	0-0	3-5	2	3	5	0	5	0	0	0	0	17
at Texas A&M	2-4	0-0	0-0	2	4	6	5	4	0	2	0	1	21
ALABAMA	1-2	0-0	0-0	1	1	2	2	2	0	0	0	0	8
TEXAS	1-1	0-0	0-1	1	3	4	4	2	0	2	0	0	21
at Kentucky	1-1	0-0	0-0	0	1	1	2	2	0	0	0	0	12
at S. Carolina	3-4	0-0	0-0	3	1	4	2	6	0	0	1	0	23
FLORIDA	2-5	0-0	0-0	1	3	4	1	4	0	1	0	0	15
at Tennessee *	3-5	0-0	0-0	1	2	3	3	6	0	2	2	0	24
MISS. STATE	3-4	0-0	1-3	1	0	1	1	7	0	1	0	1	21
KENTUCKY	4-6	0-0	2-4	1	2	3	2	10	0	2	1	0	34
at Alabama	1-1	0-0	0-0	0	0	0	1	2	0	0	0	0	11
LSU	1-2	0-0	4-5	0	5	5	2	6	0	1	0	0	15
AUBURN	0-2	0-0	0-0	0	1	1	3	0	0	0	0	0	15
at Arkansas													

2016-17 HIGHLIGHTS:

- ♦ At Clemson, scored all five of his points and grabbed all four of his boards in the first half.
- ♦ Posted his second and third career double-figure scoring outputs in a three-game span against Gardner-Webb and Marquette.
- ♦ Notched his second career start at Tennessee and logged his most SEC minutes ever (24) in Knoxville).
- ♦ Posted 10 points against No. 13 Kentucky in Athens, his first double-digit point performance against SEC competition.

CAREER HIGHLIGHTS:

- ♦ Logged action in all 34 games, including double-digit minutes in 31 contests, 20-plus MP 10 times and a start at Missouri.
- ♦ Reached double figures for the first time with a 14-point outburst against Oakland on Dec. 1. Ignited a 15-6 run with an emphatic fast-break dunk midway through the first half.
- ♦ Most productive SEC outing included seven points and four boards at LSU on Jan. 26.
- Averaged 19.8 minutes during the final four postseason outings.
- ♦ Coached by Rod Watts at John Glenn High.
- ♦ Tabbed captain of the Class A All-State by the Detroit Free Press and

named to the Basketball Coaches Association of Michigan "Best of the Best" 10-player All-State team as a senior.

♦ As a senior, averaged 18.8 points and 10.3 rebounds, with 10 20-point outings in 23 games.

OVERALL CAREER STATISTICS

	GP-GS	MP-Avg.	FGs	Pct.	3FGs	Pct.	FTs	Pct.	O+R=TotAvg.	PF-D	Α	TO	BL	ST	PtsAvg.
2015-16	34-1	561-16.5	38-85	.447	0-0	.000	11-37	.297	41+71=112-3.3	79-4	11	32	17	4	87-2.6
2016-17	30-1	545-18.2	46-88	.523	0-1	.000	32-51	.627	30+78=108-3.6	66-1	7	33	7	10	124-4.1
TOTALS	64-2	1106-17.3	84-173	.486	0-1	.000	43-88	.489	71+149=220-3.4	145-5	18	65	24	14	211-3.3

SEC CAREER STATISTICS

	GP-GS	MP-Avg.	FGs	Pct.	3FGs	Pct.	FTs	Pct.	O+R=TotAvg.	PF-D	Α	TO	BL	ST	PtsAvg.
2015-16	18-1	265-14.7	15-43	.349	0-0	.000	7-20	.350	27+39=66-3.7	42-3	9	10	9	3	37-2.1
2016-17	17-1	301-17.7	25-47	.532	0-0	.000	16-25	.640	14+36=50-2.9	37-1	1	17	6	3	66-3.9
TOTALS	35-2	566-16.2	40-90	.444	0-0	.000	23-45	.511	41+75=116-3.3	79-4	10	27	15	6	103-2.9

PERSONAL:

- ♦ Full Name: Michael Markus James Edwards
- Birthdate/Birthplace: May 20, 1997 / Westland, Mich.
- **♦ Academic Major:**

Business / Intended Management



33 CONNOR O'NEILL

6-6 • 220 • SO. • F • ROSWELL, GA. TILTON (N.H.) SCHOOL

SEASON & CAREER HIGHS

CAREER		SEASON
-	POINTS	_
1 Charleston So. (12/17/16) 1 Morehouse (11/30/16) 1 Gardner-Webb (11/25/16)	REBOUNDS	1 Charleston So. (12/17/16) 1 Morehouse (11/30/16) 1 Gardner-Webb (11/25/16)
-	ASSISTS	_
-	BLOCKS	_
-	STEALS	_
2 Charleston So. (12/17/16) 2 Morehouse (11/30/16) 2 Gardner-Webb (11/25/16) 2 Missouri (1/6/16)	MINUTES	2 Charleston So. (12/17/16) 2 Morehouse (11/30/16) 2 Gardner-Webb (11/25/16)
-	FGs MADE	-
1 Gardner-Webb (11/25/16)	FG ATTEMPTS	1 Gardner-Webb (11/25/16)
-	3FGs MADE	-
-	3FG ATTEMPTS	-
-	FTs MADE	-
2 Auburn (2/6/16	FT ATTEMPTS	_
MISCE	LLANEOUS	STATS

> GAME-BY-GAME LINESCORES

Opponent	FGs	3FGs	FTs	OR	DR	RB	PF	PT	Α.	то	В	S	MP
at Clemson	DNP												
UNC ASHEVILLE	0-0	0-0	0-0	0	0	0	0	0	0	0	0	0	0+
FURMAN	0-0	0-0	0-0	0	0	0	0	0	0	0	0	0	0+
vs. G. Wash.	DNP												
vs. Kansas	DNP												
GARDNER-WEBB	0-1	0-0	0-0	0	1	1	0	0	0	1	0	0	2
MOREHOUSE	0-0	0-0	0-0	0	1	1	0	0	0	1	0	0	2 2
MARQUETTE	DNP												
UL LAFAYETTE	DNP												
CHARLESTON SO.	0-0	0-0	0-0	0	1	1	2	0	0	0	0	0	2
at Ga. Tech	DNP												
at Oakland	DNP												
at Auburn	DNP												
S. CAROLINA	DNP												
MISSOURI	DNP												
at Ole Miss	DNP												
at Florida	DNP												
VANDERBILT	DNP												
at Texas A&M	DNP												
ALABAMA	DNP												
TEXAS	DNP												
at Kentucky	DNP												
at S. Carolina	DNP												
FLORIDA	DNP												
at Tennessee	DNP												
MISS. STATE	DNP												
KENTUCKY	DNP												
at Alabama	DNP												
LSU	DNP												
AUBURN	DNP												
at Arkansas													
													_

2016-17 HIGHLIGHTS:

- Logged his first PT of the season in the closing minutes of the UNC Asheville matchup.
- ♦ Saw action in five of first 10 games...versus PT in four of 34 games last season.

CAREER HIGHLIGHTS:

- ♦ Named to the SEC Academic Honor Roll.
- ♦ Recipient of the team's Most Improved Player Award, an honor voted on by the team's staff and players.
- ♦ His first three (of four) appearances came in home outings against "Tigers" – Clemson, Missouri and Auburn. Final playing time came in a Feb. 27 victory over Ole Miss in Athens.
- ♦ Coached by Marcus O'Neil at Tilton during 2014-15.
- ♦ HelpedTilton capture the 2015 New England Prep School Athletic Association Class 2A title.
- ◊ Then helped the Rams advance to quarterfinals of the National Prep School Championship where Tilton fell to Brewster Academy, the eventual champs.
- ♦ Coached by Brian Marks at Blessed Trinity Catholic High School.
- ♦ As a senior, averaged a team-best 14.0 points and also led Blessed

Trinity record a 24-7 record the Sweet 16 round of the Georgia

Class 3A state tournament.

DOVERALL CAREER STATISTICS

	GP-GS	MP-Avg.	FGs	Pct.	3FGs	Pct.	FTs	Pct.	O+R=TotAvg.	PF-D	Α	TO	BL	ST	PtsAvg.
2015-16	4-0	4-1.0	0-0	.000	0-0	.000	0-2	.000	0+0=0-0.0	0-0	0	0	0	0	0-0.0
2016-17	5-0	6-1.2	0-1	.000	0-0	.000	0-0	.000	0+3=3-0.6	2-0	0	2	0	0	0-0.0
TOTALS	9-0	10-1.1	0-1	.000	0-0	.000	0-2	.000	0+3=3-0.3	2-0	0	2	0	0	0-0.0

So.

0

0

0

Sr.

Car.

0

0

SEC CAREER STATISTICS

DOUBLE-DIGIT POINTS:

DOUBLE-DIGIT REBOUNDS:

	GP-GS	MP-Avg.	FGs	Pct.	3FGs	Pct.	FTs	Pct.	O+R=TotAvg.	PF-D	Α	TO	BL	ST	PtsAvg.
2015-16	3-0	3-1.0	0-0	.000	0-0	.000	0-2	.000	0+0=0-0.0	0-0	0	0	0	0	0.0.0
2016-17															
TOTALS	S 3-0	3-1.0	0-0	.000	0-0	.000	0-2	.000	0+0=0-0.0	0-0	0	0	0	0	0-0.0

PERSONAL:

- ♦ Full Name: Joseph Connor O'Neil
- ♦ Birthdate/Birthplace: September 5, 1995 / Atlanta, Ga.
- **♦ Academic Major:**

Business / Intended Finance



34 DEREK OGBEIDE

6-8 • 245 • SO. • F • ATLANTA, GA. PEPPLEBROOK HIGH SCHOOL

SEASON & CAREER HIGHS

CAREER		SEASON
18 Kentucky (1/31/17)	POINTS	18 Kentucky (1/31/17)
15 Auburn (3/1/17)	REBOUNDS	15 Auburn (3/1/17)
3 Oakland (12/23/16) 3 Texas A&M (1/13/16)	ASSISTS	3 Oakland (12/23/16)
6 UL Lafayette (12/14/16)	BLOCKS	6 UL Lafayette (12/14/16)
2 LSU (2/25/17)	STEALS	2 LSU (2/25/17)
35 Kentucky (1/31/17)	MINUTES	35 Kentucky (1/31/17)
7 Kentucky (1/31/17)	FGs MADE	7 Kentucky (1/31/17)
9 Auburn (3/1/17) 9 Kentucky (1/31/17) 9 G. Washington (11/21/16) 9 Vanderbilt (2/20/16)	FG ATTEMPTS	9 Auburn (3/1/17) 9 Kentucky (1/31/17) 9 G. Washington (11/21/16)
-	3FGs MADE	-

AFA ATTEMPT

3FG AT	I EIVIP I 3

4 Kentucky (1/31/17 FTs MADE 4 Kentucky (1/31/17) 4 Morehouse (11/30/16) 4 Morehouse (11/30/16)

4 Morehouse (11/30/16) 4 Morehouse (11/30/16)

7 Kentucky (1/31/17) FT ATTEMPTS 7 Kentucky (1/31/17)

MISCELLANEOUS STATS

	11.	JU.	UI.	JI.	Gai.
DOUBLE-DIGIT POINTS:	1	7	-	-	8
DOUBLE-DIGIT REBOUNDS:	1	11	-	-	12
DOUBLE-DOUBLES:	0	3	-	-	3

► GAME-BY-GAME LINESCORES

Opponent		FGs	3FGs	FTs	OR	DR	RB	PF	PT	Α.	го	В	S	MP
at Clemson	*	4-5	0-0	1-1	3	3	6	4	9	1	1	1	0	19
UNC ASHEVILLE	*	3-6	0-0	0-0	2	3	5	1	6	1	2	2	0	17
FURMAN	*	2-4	0-0	1-2	3	1	4	3	5	1	0	0	0	15
vs. G. Wash.	*	5-9	0-0	1-2	2	6	8	1	11	2	0	1	1	23
vs. Kansas	*	2-3	0-0	0-2	3	2	5	2	4	2	3	1	0	17
GARDNER-WEBB	*	0-1	0-0	0-0	0	1	1	0	0	0	1	0	0	2
MOREHOUSE	*	1-2	0-0	4-4	1	7	8	4	6	0	0	2	0	12
MARQUETTE	*	3-3	0-0	1-1	0	1	1	1	7	1	1	1	0	11
UL LAFAYETTE	*	3-6	0-0	3-4	4	9	13	2	9	1	2	6	0	27
CHARLESTON SO.	*	4-6	0-0	1-3	2	3	5	1	9	1	2	0	0	17
at Ga. Tech	*	5-6	0-0	1-2	1	6	7	1	11	1	0	2	1	26
at Oakland	*	6-8	0-0	1-2	6	6	12	2	13	3	2	3	1	30
at Auburn	*	4-5	0-0	1-3	2	4	6	5	9	1	1	2	0	25
S. CAROLINA	*	2-3	0-0	0-0	0	4	4	3	4	0	0	2	0	27
MISSOURI	*	1-3	0-0	1-2	1	10	11	1	3	0	1	2	0	24
at Ole Miss	*	2-3	0-0	2-2	0	5	5	4	6	1	1	0	1	21
at Florida	*	2-5	0-0	2-2	2	8	10	3	6	1	2	0	1	28
VANDERBILT	*	5-6	0-0	1-2	1	2	3	1	11	0	0	0	0	21
at Texas A&M	*	1-3	0-0	0-0	1	1	2	5	2	0	1	1	0	17
ALABAMA	*	3-7	0-0	1-2	3	8	11	2	7	1	5	1	1	30
TEXAS	*	2-5	0-0	0-0	2	4	6	4	4	0	3	1	0	22
at Kentucky	*	7-9	0-0	4-7	2	11	13	4	18	0	0	2	1	35
at S. Carolina	*	1-3	0-0	3-4	3	8	11	1	5	0	1	0	0	26
FLORIDA	*	1-5	0-0	0-0	2	8	10	0	2	0	0	4	0	23
at Tennessee	*	2-5	0-0	1-4	3	7	10	3	5	0	0	0	0	31
MISS. STATE	*	3-8	0-0	1-2	4	4	8	2	7	1	2	0	1	21
KENTUCKY	*	2-3	0-0	0-1	0	11	11	5	4	2	2	1	0	30
at Alabama	*	3-6	0-0	1-2	1	8	9	4	7	0	1	0	0	32
LSU	*	5-8	0-0	2-3	1	3	4	4	12	0	2	2	2	32
AUBURN		5-9	0-0	0-0	10	5	15	4	10	0	2	2	1	2
at Arkansas														

2016-17 HIGHLIGHTS:

- ♦ Produced all nine of his points in the first half at Clemson.
- ♦ Tied what was then his career-best scoring output at Ga. Tech, including 10 first-half points on a 5-of-5 shooting in the period.
- ♦ Over five-game span from Dec. 14-29, averaged 10.2 ppg and 8.6 rpg while connected on 22-of-31 (.710) of his FG attempts.
- ♦ Owns team-high FG percentage of .562.
- ♦ Largely due to averaging 9.8 rpg over last 11 games, now UGA's top rebounder both overall (7.6 rpg) and in SEC games (8.4 rpg).

CAREER HIGHLIGHTS:

- ♦ After missing the first five games due to a right shoulder injury, played in the final 29 contests.
- ♦ Notched 15 starts (including the final dozen outings).
- ♦ Second on team in both boards (5.2 rpg) and blocks shots (0.8 bpg).
- ♦ Averaged 2.6 points, 3.2 rebounds and 8.0 minutes during five games of the 2015 calendar before upping those to 4.3 points, 5.7 boards and 16.5 minutes in games following New Year's.
- ♦ Collected a season-high 13 boards at Mississippi State on Feb. 13, equaling the most by any Bulldog in a game in 2015-16.
- ♦ Coached by George E. Washington Jr. at Pebblebrook High School.
 - ◊ As a senior, averaged 14.8. points, 10.2 rebounds and 4.5 blocks to help Pebblebrook to a 27-6 record and a runner-up finish in Georgia's Class 6A state tourney.
 - Set state tournament record with 24 rebounds against Wheeler in the 2015 6A state title tilt.

OVERALL CAREER STATISTICS

	GP-GS	MP-Avg.	FGs	Pct.	3FGs	Pct.	FTs	Pct.	O+R=TotAvg.	PF-D	Α	TO	BL	ST	PtsAvg.
2015-16	29-15	435-15.0	50-106	.472	0-0	.000	17-36	.472	54+98=152-5.2	50-1	13	34	23	3	117-4.0
2016-17	30-29	701-23.4	91-162	.562	0-0	.000	34-59	.576	67+161=228-7.6	79-3	21	38	39	12	216-7.2
TOTALS	59-44	1136-19.3	141-268	.526	0-0	.000	51-95	.537	121+259=380-6.4	129-4	34	72	62	15	333-5.6

SEC CAREER STATISTICS

	GP-GS	MP-Avg.	FGs	Pct.	3FGs	Pct.	FTs	Pct.	O+R=TotAvg.	PF-D	Α	TO	BL	ST	PtsAvg.
2015-16	18-10	306-17.0	35-73	.479	0-0	.000	14-28	.500	39+68=107-5.9	35-1	8	27	16	1	84-4.7
2016-17	17-16	450-26.5	49-91	.538	0-0	.000	20-36	.556	36+107=143-8.4	51-3	7	21	19	8	118-6.9
TOTALS	35-26	756-21.6	84-164	.512	0-0	.000	34-64	.531	75+175=250-7.1	86-4	15	48	35	9	202-5.8

PERSONAL:

- ♦ Full Name: Derek lk Ogbeide
- ♦ Birthdate/Birthplace: March 28, 1997 / Lagos, Nigeria
- **♦ Academic Major:**

Business / Intended Marketing

		SEASO	N HIG	iHS <				CA	REER	HIGHS	3 44	444
POINTS	BOARDS	ASSISTS	BLOCKS	STEALS	MINUTES		POINTS	BOARDS	ASSISTS	BLOCKS	STEALS	MINUTES
10	3	4	1	3	28		10	5	4	2	3	28
Oakland (12/23/16)	Three times, last LSU	Morehouse (11/30/16)	Five times, last Mississippi St.	Marquette (12/4/16)	Alabama (2/23/17)	JACKSON	Oakland (12/23/16)	Clemson (12/22/15)	Morehouse (11/30/16)	Robert Morris (12/29/15)	Marquette (12/4/16)	Alabama (2/23/17)
31	15	5	5	3	39		33	15	5	6	3	40
Auburn (12/29/16)	UL Lafayette (12/14/16)	Kentucky (1/31/17)	UL Lafayette (12/14/16)	Alabama (1/25/17)	Kentucky (1/31/17)	MATEN	Belmont (3/16/16)	UL Lafayette (12/14/16)	Kentucky (1/31/17)	Two times, last Missouri (1/20/16)	Alabama (1/25/17)	Chattanooga (11/13/15)
12	5	5	2	3	36		12	5	5	2	3	36
Auburn (12/29/16)	S. Carolina (1/4/17)	Ga. Tech (12/20/16)	Ole Miss (1/11/17)	Ole Miss (1/11/17)	Florida (1/14/17)	HARRIS	Auburn (12/29/16)	S. Carolina (1/4/17)	Ga. Tech (12/20/16)	Ole Miss (1/11/17)	Ole Miss (1/11/17)	Florida (1/14/17)
17	11	5	1	2	40		17	11	5	1	3	40
Two times, last Vanderbilt	G. Washington (11/21/16)	G. Washington (11/21/16)	Two times, last Charleston So.	Three times, last LSU	Florida (1/14/17)	PARKER	Two times, last Vanderbilt	G. Washington (11/21/16)	G. Washington (11/21/16)	Eight times, last Charleston So.	Gardner-Webb (12/19/13)	Florida (1/14/17)
16	3	2	_	1	16		16	3	2	_	1	16
Morehouse (11/30/16)	Tennessee (2/11/17)	Two times, last LSU		Furman (11/17/16)	Tennessee (2/11/17)	CRUMP	Morehouse (11/30/16)	Tennessee (2/11/17)	Two times, last LSU		Furman (11/17/16)	Tennessee (2/11/17)
12	6	3	1	2	27		12	6	3	1	2	27
Missouri (1/7/17)	Gardner-Webb (11/25/16)	Two times, last Texas	Three times, last Missouri	Auburn (3/1/17)	Missouri (1/7/17)	DIATTA	Missouri (1/7/17)	Gardner-Webb (11/25/16)	Two times, last Texas	Three times, last Missouri	Auburn (3/1/17)	Missouri (1/7/17)
8	6	4	2	1	36		8	8	4	2	2	36
LSU (2/25/17)	Mississippi St. (2/14/17)	Mississippi St. (2/14/17)	Three times, last Auburn-2	Eight times, last S. Carolina-2	Alabama (2/23/17)	WILRIDGE	Two times, last LSU	High Point (11/25/15)	Mississippi St. (2/14/17)	Five times, last Auburn-2	Kansas St. (12/4/15)	Alabama (2/23/17)
_	1	_	_	_	2		1	1	1	_	_	3
	UNC Asheville (11/14/16)				Four times, last Auburn-2	YOUNG	Ga. Tech (12/19/15)	Three times, last UNC Asheville	Robert Morris (12/29/15)			Three times, last Auburn (2/6/16)
4	4	_	_	1	14		7	10	2	2	2	29
Gardner-Webb (11/25/16)	Oakland (12/23/16)			Two times, last Florida	Charleston So. (12/17/16)	KESSLER	Three times, last Arkansas (1/23/16)	Missouri (1/20/16)	Baylor (1/30/16)	Three times, last Arkansas (1/23/16)	Three times, last Miss. St. (2/13/16)	Arkansas (1/23/16)
15	5	4	1	1	22		15	8	7	2	2	35
Morehouse (11/30/16)	Two Times, last Auburn	Charleston So. (12/17/16)	Three times, last Vanderbilt	Three times, last Texas A&M	Morehouse (11/30/16)	GENO	Morehouse (11/30/16)	Miss. State (3/10/16)	Robert Morris (12/29/15)	S. Carolina (3/3/16)	Three times, last Florida (2/16/16)	Chattanooga (11/13/15)
36	8	8	1	5	41	20	37	11	11	2	5	45
Kentucky (2/18/17)	Florida (2/7/17)	LSU (2/25/17)	Two times, last Ole Miss	Two times, last Missouri	Two times, last Kentucky	FRAZIER	Miss. State (1/24/15)	Seton Hall (12/21/14)	Baylor (1/30/16)	Ga. Tech (11/14/14)	Four times, last Missouri	Mercer (12/17/14)
11	8	3	2	2	34		14	8	3	3	2	34
Marquette (12/4/16)	Morehouse (11/30/16)	Morehouse (11/30/16)	Tennessee (2/11/17)	Gardner-Webb (11/25/16)	Kentucky (2/18/17)	EDWARDS	Oakland (12/1/15)	Three times, last Morehouse	Morehouse (11/30/16)	Clemson (12/22/15)	Gardner-Webb (11/25/16)	Kentucky (2/18/17)
_	1	_	_	_	2		_	1	_	_	_	2
	Three times, last Charleston So.				Three times, last Charleston So.	O'NEILL		Three times, last Charleston So.				Four times, last Charleston So.
18	15	3	6	2	35		18	15	3	6	2	35
Kentucky (1/31/17)	Auburn (3/1/17)	Oakland (12/23/16)	UL Lafayette (12/14/16)	LSU (2/25/17)	Kentucky (1/31/17)	W	Kentucky (1/31/17)	Auburn (3/1/17)	Two times, last Oakland	UL Lafayette (12/14/16)	LSU (2/25/17)	Kentucky (1/31/17)

> 2016-17 GEORGIA ROSTER

NO.	NAME	HT.	WT.	POS.	CLEXP.	HOMETOWN / PREVIOUS SCHOOL
0	William Jackson II	6-4	185	G	So1L	Athens, Ga. / Athens Christian School
1	Yante Maten	6-8	240	F	Jr2L	Pontiac, Mich. / Bloomfield Hills High School
2	Jordan Harris	6-4	185	G	FrHS	Iron City, Ga. / Seminole County High School
3	Juwan Parker	6-4	205	G	RJr2L	Tulsa, Okla. / Booker T. Washington High School
4	Tyree Crump	6-1	180	G	FrHS	Bainbridge, Ga. / Bainbridge High School
5	Pape Diatta	6-7	220	F	JrJC	Dakar, Senegal / College of Southern Idaho
11	Christian Harrison	6-4	200	G	RSoTr.	Atlanta, Ga. / TrTroy
13	E'Torrion Wilridge	6-6	220	F	So1L	Beaumont, Texas / Central Medical Magnet High School
14	Brandon Young	5-10	160	G	Sr3L	Atlanta, Ga. / Marist School
24	Houston Kessler	6-8.5	230	F	RSr3L	Newnan, Ga. / Landmark Christian School
25	Kenny Paul Geno	6-6	210	F	Sr3L	Booneville, Miss. / Booneville High School
30	J.J. Frazier	5-10	155	G	Sr3L	Glennville, Ga. / Faith Baptist Christian Academy
32	Mike Edwards	6-9	225	F	So1L	Westland, Mich. / John Glenn High School
33	Connor O'Neill	6-6	220	F	So1L	Roswell, Ga. / Tilton (N.H.) School
34	Derek Ogbeide	6-8	245	F	So1L	Atlanta, Ga. / Pebblebrook High School

^{*} Per NCAA regulations regarding transfers, Christian Harris will practice but not play during the 2016-17 season.

HEAD COACH: Mark Fox (Eastern New Mexico '91)

ASSOCIATE HEAD COACH: Philip Pearson (Alabama '93)

ASSISTANT COACHES: Jonas Hayes (Georgia '04); Yasir Rosemond (Oregon '03) BASKETBALL OPERATIONS: Kent Davison (Sterling '72); Matt Bucklin (Georgia '12) STRENGTH & CONDITIONING: Sean Hayes (Springfield '96)

ATHLETIC TRAINER: Mathew Griffin (Georgia '08)

2016-17 GEORGIA SPOTTER'S CHART



William Jackson II 6-4 / 185 / Soph. / G Athens, Ga.



Yante Maten 6-8 / 240 / Jr. / F Pontiac, Mich.



Jordan Harris 6-4 / 185 / Fr. / G Iron City, Ga.



Juwan Parker 6-4 / 205 / R-Jr. / G Tulsa, Okla,



Tyree Crump 6-1 / 180 / Fr. / G Bainbridge, Ga.



Pape Diatta 6-7/220 / Jr. / F Dakar, Senegal



E'Torrion Wilridge 6-6 / 220 / Soph. / F Beaumont Texas



Brandon Young 5-10 / 160 / Sr. / G Atlanta, Ga.



Houston Kessler 6-8.5 / 230 / R-Sr. / F Newnan, Ga.



Kenny Paul Co... 6-6 / 210 / Sr. / F Kenny Paul Geno Booneville, Miss.



J.J. Frazier 5-10 / 155 / Sr. / G Glennville, Ga.



Mike Edwards 6-9 / 225 / Soph. / F Westland, Mich.



Connor O'Neill 6-6 / 220 / Soph. / F Roswell, Ga.



M Derek Ogbeide 6-8 / 245 / Soph. / F Atlanta, Ga.



Matt Bucklin Operations Coord. 5th Season



Mark Fox Head Coach 8th Season



Philip Pearson Associate Head Coach 8th Season



Jonas Hayes Assistant Coach 5th Season



Yasir Rosemond Assistant Coach 3rd Season



Kent Davison Dir. of Basketball Ops 8th Season

PRO-NUN-SEE-Ā-SHUN **GUY'D**

1 YANTE (Yahn-tay) MATEN (May-tin)

3 JUWAN (Jah-wahn) Parker

4 TYREE (Tie-ree) Crump

5 **PAPE** (Pop) Diatta (G-ah-tuh)

13 E'TORRION (Ee-tore-ee-un) Wilridge

25 Kenny Paul GENO (Jee-no)

34 Derek **OGBEIDE** (Owhg-BAY-DAY)